# Global, regional, and national incidence, prevalence, and years lived with disability for 328 diseases and injuries for 195 countries, 1990-2016: a systematic analysis for the Global Burden of Disease Study 2016



GBD 2016 Disease and Injury Incidence and Prevalence Collaborators\*

#### oa OPEN ACCESS

# Summary

Background As mortality rates decline, life expectancy increases, and populations age, non-fatal outcomes of diseases and injuries are becoming a larger component of the global burden of disease. The Global Burden of Diseases, Injuries, and Risk Factors Study 2016 (GBD 2016) provides a comprehensive assessment of prevalence, incidence, and years lived with disability (YLDs) for 328 causes in 195 countries and territories from 1990 to 2016.

Lancet 2017; 390: 1211–59

\*Collaborators listed at the end of the Article

Methods We estimated prevalence and incidence for 328 diseases and injuries and 2982 sequelae, their non-fatal consequences. We used DisMod-MR 2.1, a Bayesian meta-regression tool, as the main method of estimation, ensuring consistency between incidence, prevalence, remission, and cause of death rates for each condition. For some causes, we used alternative modelling strategies if incidence or prevalence needed to be derived from other data. YLDs were estimated as the product of prevalence and a disability weight for all mutually exclusive sequelae, corrected for comorbidity and aggregated to cause level. We updated the Socio-demographic Index (SDI), a summary indicator of income per capita, years of schooling, and total fertility rate. GBD 2016 complies with the Guidelines for Accurate and Transparent Health Estimates Reporting (GATHER).

Findings Globally, low back pain, migraine, age-related and other hearing loss, iron-deficiency anaemia, and major depressive disorder were the five leading causes of YLDs in 2016, contributing 57.6 million (95% uncertainty interval [UI] 40.8-75.9 million [7.2%, 6.0-8.3]), 45.1 million (29.0-62.8 million [5.6%, 4.0-7.2]), 36.3 million (25·3-50·9 million [4·5%, 3·8-5·3]), 34·7 million (23·0-49·6 million [4·3%, 3·5-5·2]), and 34·1 million (23.5-46.0 million [4.2%, 3.2-5.3]) of total YLDs, respectively. Age-standardised rates of YLDs for all causes combined decreased between 1990 and 2016 by 2.7% (95% UI 2.3-3.1). Despite mostly stagnant age-standardised rates, the absolute number of YLDs from non-communicable diseases has been growing rapidly across all SDI quintiles, partly because of population growth, but also the ageing of populations. The largest absolute increases in total numbers of YLDs globally were between the ages of 40 and 69 years. Age-standardised YLD rates for all conditions combined were 10.4% (95% UI 9.0-11.8) higher in women than in men. Iron-deficiency anaemia, migraine, Alzheimer's disease and other dementias, major depressive disorder, anxiety, and all musculoskeletal disorders apart from gout were the main conditions contributing to higher YLD rates in women. Men had higher age-standardised rates of substance use disorders, diabetes, cardiovascular diseases, cancers, and all injuries apart from sexual violence. Globally, we noted much less geographical variation in disability than has been documented for premature mortality. In 2016, there was a less than two times difference in age-standardised YLD rates for all causes between the location with the lowest rate (China, 9201 YLDs per 100 000, 95% UI 6862-11943) and highest rate (Yemen, 14774 YLDs per 100 000, 11 018-19 228).

Interpretation The decrease in death rates since 1990 for most causes has not been matched by a similar decline in age-standardised YLD rates. For many large causes, YLD rates have either been stagnant or have increased for some causes, such as diabetes. As populations are ageing, and the prevalence of disabling disease generally increases steeply with age, health systems will face increasing demand for services that are generally costlier than the interventions that have led to declines in mortality in childhood or for the major causes of mortality in adults. Up-to-date information about the trends of disease and how this varies between countries is essential to plan for an adequate health-system response.

Funding Bill & Melinda Gates Foundation, and the National Institute on Aging and the National Institute of Mental Health of the National Institutes of Health.

Copyright © The Author(s). Published by Elsevier Ltd. This is an Open Access article under the CC BY 4.0 license.

#### **Research in Context**

#### Evidence before this study

The Global Burden of Diseases, Injuries, and Risk Factors Study (GBD) produces the only assessment of prevalence, incidence, and years lived with disability (YLDs) for a comprehensive list of diseases and injuries, and for all countries from 1990 to the present. The World Health Organization has published YLD estimates for the years 2000–15 largely based on GBD 2015 results apart from ad hoc changes applied to selected disability weights and the prevalence of a small subset of causes. GBD 2016 is a reassessment of the burden of disease due to non-fatal diseases and injuries and updates the GBD 2015 study results.

#### Added value of this study

This study adds new knowledge about YLD rates globally and improves upon prior iterations of the GBD study in seven ways. First, new data were incorporated based on 56356 unique data sources; these were composed mainly of peer-reviewed scientific literature identified by systematic reviews, reports from statistical agencies or ministries of health, household surveys, administrative data systems, claims data, and hospital data. In 2016, we had 14521 sources from the scientific literature compared with 10 478 such sources used in GBD 2015. Our network of collaborators provided 2598 data sources for GBD 2016 compared with 968 available for GBD 2015; furthermore, 3430 sources of survey data were used in GBD 2016. These counts reflect our updated counting criteria for GBD 2016. Large amounts of new data for the main causes of YLDs were identified through our collaboration with the Indian Council of Medical Research and the Public Health Foundation of India. For particular diseases, the volume of available data increased substantially. Examples include Rapid Assessment of Avoidable Blindness surveys and the detailed studies reported in the Global Atlas of Helminth Infection for schistosomiasis and lymphatic filariasis. Second, we substantially changed the modelling approach for some diseases, such as cancers and tuberculosis. For cancer we improved our analysis of mortality-to-incidence ratios, resulting in considerably higher ratios in lower Socio-demographic Index (SDI) locations and thus lower YLD estimates. We also applied mortality-to-incidence ratios in the

analysis of tuberculosis to better predict the gap between true incidence and notified cases—ie, undetected cases. Third, estimation at the subnational level was newly developed for Indonesia, and estimates for England were disaggregated into those for 150 local government areas. Fourth, we have disaggregated several causes to separately estimate drug-sensitive, multidrug-resistant, and extensively drug-resistant tuberculosis; latent tuberculosis infection; alcoholic cardiomyopathy; urogenital, musculoskeletal, and digestive congenital anomalies; and self-harm by firearm, to provide more detail within the GBD cause hierarchy. Additionally, Guinea worm disease was estimated due to the fact that there is policy interest in eradication, which is feasible in the near future. Sexual violence was added as a non-fatal cause of YLDs because of its relevance to several of the new sustainable development goal (SDG) targets. Fifth, we were able to incorporate inpatient hospital data by cause for 222 more locations and a final total of 3557 location-years. A separate analysis of total hospital admissions per capita by country, year, age, and sex allowed the use of hospital data sources that previously had been rejected because of incomplete knowledge about catchment populations. We extended our analyses of US medical claims data to impute a ratio of any health service contact for a diagnosis to inpatient episodes for chronic diseases that we applied to hospital inpatient data from elsewhere to predict prevalence. Sixth, we have extended our analyses of GBD results by SDI with new ways of presenting and visualising changes over time and the relationship with development. Seventh, we extended the terminal age group used in our analyses of older than 80 years into 80-84, 85-89, 90-94, and older than 95 years.

# Implications of all the available evidence

As countries confront the effects of the epidemiological transition, there will be an increased need for up-to-date assessment of non-fatal health outcomes and exploration of the implications of growing numbers of individuals in need of chronic care as populations age. The GBD study provides opportunities to identify important non-fatal health trends across various locations and levels of development, and to assess the strength of available estimates.

#### Introduction

Assessment of death rates by cause has been an essential component of tracking progress in global health. The Millennium Development Goals (MDGs) emphasised child, maternal, and infectious disease mortality and spurred investments that contributed to a rapid decline in mortality from these sources, although these have not been universally achieved at the same level. <sup>1,2</sup> Progress in reducing the disabling outcomes of disease has been much slower. <sup>3</sup> The Global Burden of Diseases, Injuries, and Risk Factors Study 2015 (GBD 2015) estimated a modest 2·1% reduction in the agestandardised rate of years lived with disability (YLDs)

for all causes compared with a 22.7% reduction in agestandardised rates of years of life lost (YLLs) for all causes between 2005 and 2015.³ The slower progress in addressing non-fatal compared with fatal health outcomes and ageing of populations make YLDs an increasingly important component of global disability-adjusted life-years (DALYs). In some high-income countries with advanced ageing, YLDs already make up more than half of the total burden in DALYs.⁴ The GBD Study is the only global effort to quantify non-fatal outcomes using a metric that allows comparisons between fatal and non-fatal outcomes of a comprehensive list of diseases and injuries.

There are several challenges in standardising the estimation of YLDs. For example, case definitions vary; there are diverse data sources and study methods; accessible data sources are sparse for many diseases, with large parts of the world lacking adequate data; and data for severity of outcomes are limited and lack a standardised approach. This annual update of the GBD study provides an opportunity to incorporate new data and improved methods within a standardised framework to enhance the precision and accuracy of estimation.

The extensive GBD network of more than 2518 collaborators from 133 countries and three non-sovereign locations have provided invaluable critiques of methods and helped to identify new data sources. Most of the debates arising from GBD 2015 have come as direct communications from the collaborative network or have been published by collaborators and other researchers. For example, collaborators have addressed omissions in the GBD cause list, 5-10 challenged the GBD hierarchy of causes, 11 or explored the continual debate regarding disability weights. 12 There is also a growing scientific literature on secondary analyses of GBD results—eg, with a focus on chronic kidney disease, 13 oral diseases, 14 or cardiovascular disease among the poorest billion. 15

The primary objective of the non-fatal component of GBD 2016 was to estimate prevalence, incidence, and YLDs for 328 GBD causes from 1990 to 2016. For each cycle of GBD, the entire time series is re-estimated to incorporate new data and methods; thus, these results supersede previous GBD results. We explore the patterns of non-fatal disease over time and in comparison to expected levels based on an index of sociodemographic development.

#### Methods

# Overview

The GBD study provides a standardised analytical approach for estimating incidence, prevalence, and YLDs by age, sex, cause, year, and location. We aim to use all accessible information on disease occurrence, natural history, and severity that passes minimum inclusion criteria set disease-by-disease (appendix 1, p 33). Our approach is to optimise the comparability of data collected by varying methods or different case definitions; find a consistent set of estimates between data for prevalence, incidence, and causes of death; and predict estimates for locations with sparse or absent data by borrowing information from other locations and using covariates.

In this study, we use different methods to reflect the available data and specific epidemiology of each disease. Our main approach is to combine all sources of information for a disease using the Bayesian metaregression tool DisMod-MR 2.1.16 Subsequently, we use data for severity, the occurrence of particular consequences of diseases, or sequelae, to establish the proportion of prevalent cases experiencing each sequela.

Several broad classes of alternative approaches are used within the GBD study. First, for injuries, non-fatal estimates must account for the cause of injury (eg, a fall), the nature of injury (eg, a fracture or head injury), the amount of disability arising in the short term, and permanent disability for a subset of cases. Second, cancers were estimated by assessing the association between mortality and incidence, taking into account the effect on survival of access to, and quality of, treatment for the cancer site. Third, we combined the natural history model strategy for HIV/AIDS with the DisMod-MR 2.1 modelling approach for tuberculosis as HIV infection affects outcomes in patients who also have tuberculosis. Fourth, models for malaria, hepatitis, and varicella relied on data of the presence of circulating antibodies or parasites in the blood to predict the incidence of clinical episodes for which we estimate disability. Fifth, neonatal disorders were estimated from birth prevalence data and cohort studies on the risk of death in the first month and the probability of long-term disabling outcomes. Sixth, incidence of rabies, whooping cough, diphtheria, and tetanus was estimated from cause-specific mortality rates and data on the case fatality of acute episodes (appendix 1, p 33).

Below we describe these modelling efforts organised into eight sections; the supplementary methods (appendix 1, p 1) presents a single source for additional detail of inputs, analytical processes, outputs, and methods specific to each cause. This study complies with the Guidelines for Accurate and Transparent Health Estimates Reporting (GATHER) recommendations (appendix 1, p 723).<sup>17</sup>

## 1. Geographic units and time periods

The GBD 2016 study was based on a geographic hierarchy that includes 195 countries and territories grouped within 21 regions and seven GBD super-regions (appendix 1, p 726). For this publication, we present subnational estimates in figures and only for Brazil, China, India, and the USA. Details of subnational estimates will be reported in separate publications.

Cause-specific estimation in GBD 2016 was done for the years 1990, 1995, 2000, 2006, 2010, and 2016 and interpolated to get a full time series. In view of policy priorities, a subset of results focus on change over the time period 2006–16. Results from GBD 2016 by year and location can be explored further in dynamic data visualisations.

## 2. GBD cause list

In the GBD Study, causes and their sequelae are collectively exhaustive and mutually exclusive and are organised in a hierarchy with five levels. Level 1 contains three broad cause groups: communicable, maternal, neonatal, and nutritional diseases; non-communicable diseases; and injuries. These are broken down into 21 Level 2 causes with further disaggregation into 163 Level 3 causes and 271 Level 4 causes. Sequelae of these causes are represented at Level 5 of the hierarchy.

See Online for appendix 1

For **data visualisations of GBD 2016 results** see https://vizhub. healthdata.org/gbd-compare/

|   | Prevalence in thousands<br>(95% UI) | Incidence in thousands<br>(95% UI) | YLDs in thousands (95% | YLDs in thousands (95% UI)                              |  |  |
|---|-------------------------------------|------------------------------------|------------------------|---|--|--|
|   | 2016 counts                         | 2016 counts                        | 2016 counts            | Percentage change in<br>counts between<br>2006 and 2016 | Percentage change in<br>age-standardised<br>rates between<br>2006 and 2016 |  |
| All causes  | 7122683                             | 44 245 182                         | 805393                 | 16·4  | -0·9   |  |
|   | (7115742 to 7129 084)               | (42 139 690 to 46 565 214)*        | (601661 to 1045626)    | (16·0 to 16·9)†   | (-1·2 to -0·5)†  |  |
| Communicable, maternal, neonatal,   | 4 943 086                           | 25 266 823                         | 101472                 | 4·9   | -5·1   |  |
| and nutritional disorders   | (4 920 138 to 4 967 418)            | (23 366 307 to 27 404 017)*        | (72 326 to 136 902)    | (2·7 to 7·3)†   | (-7·2 to -2·9)†  |  |
| HIV/AIDS and tuberculosis   | 2 051 462                           | 10 884                             | 6871                   | -3·6  | -16·9  |  |
|   | (1 904 878 to 2 137 104)            | (9882 to 12 069)*                  | (4846 to 9324)         | (-15·5 to 7·1)  | (-27·3 to -7·3)†   |  |
| Tuberculosis  | 1 918 597                           | 9019                               | 2839                   | 6·3   | -10·6  |  |
|   | (1797 774 to 2 043 357)             | (8052 to 10157)*                   | (1886 to 3843)         | (4·3 to 8·3)†   | (-12·0 to -9·1)†   |  |
| Drug-susceptible tuberculosis   | 9036                                | 8705                               | 2735                   | 6·4   | -10·5  |  |
|   | (8134 to 10108)                     | (7755 to 9818)                     | (1815 to 3 696)        | (4·3 to 8·6)†   | (-12·0 to -8·9)†   |  |
| Multidrug-resistant tuberculosis without extensive drug resistance                  | 313                                 | 296                                | 98                     | -1·0  | -16·9  |  |
|   | (279 to 353)                        | (261 to 336)                       | (66 to 136)            | (-10·1 to 8·9)  | (-24·5 to -8·7)†   |  |
| Extensively drug-resistant tuberculosis   | 19                                  | 18                                 | 6                      | 181·8   | 135·8  |  |
|   | (17 to 22)                          | (16 to 21)                         | (4 to 9)               | (147·5 to 218·2)†                                       | (107·4 to 166·0)†  |  |
| Latent tuberculosis infection   | 1909 229<br>(1788 354 to 2034 184)  |                                    |                        |   |  |  |
| HIV/AIDS  | 36369                               | 1865                               | 4032                   | -9·5  | -20·9  |  |
|   | (34215 to 39122)                    | (1690 to 2129)‡                    | (2785 to 5587)         | (-24·9 to 7·8)  | (-34·7 to -4·9)†   |  |
| Drug-susceptible HIV/AIDS -   | 1076                                | 1365                               | 415                    | -20·8   | -30·0  |  |
| Tuberculosis  | (760 to 1467)                       | (981 to 1847)                      | (250 to 634)           | (-24·7 to -17·4)†                                       | (-33·4 to −27·0)†  |  |
| Multidrug-resistant HIV/AIDS -<br>Tuberculosis without extensive drug<br>resistance | 28<br>(18 to 41)                    | 36<br>(24 to 52)                   | 11<br>(7 to 19)        | -27·8<br>(-39·8 to -15·0)†                              | -36·2<br>(-46·7 to -24·9)†   |  |
| Extensively drug-resistant HIV/AIDS -   | 1                                   | 1                                  | 0                      | 147·8   | 119·0  |  |
| Tuberculosis  | (1 to 2)                            | (1 to 2)                           | (0 to 1)               | (107·8 to 195·2)†                                       | (84·1 to 161·0)†   |  |
| HIV/AIDS resulting in other diseases  | 35 264                              | 1865                               | 3605                   | -8·0  | -19·7  |  |
|   | (33 138 to 38 026)                  | (1690 to 2129)                     | (2467 to 5059)         | (-25·3 to 12·6)   | (-35·1 to -0·7)†   |  |
| Diarrhoea, lower respiratory infections, and other common infectious diseases       | 434 596                             | 23 240 453                         | 20 656                 | 7·2   | -3·4   |  |
|   | (422 500 to 442 782)                | (21 377 295 to 25 359 204)*        | (14 317 to 28 476)     | (6·4 to 7·9)†   | (-4·0 to -2·7)†  |  |
| Diarrhoeal diseases   | 66 972                              | 4 480 401                          | 7506                   | 7·5   | -3·6   |  |
|   | (63 500 to 70 778)                  | (4 246 997 to 4737 769)            | (5176 to 10 240)       | (6·5 to 8·5)†   | (-4·4 to -2·7)†  |  |
| Intestinal infectious diseases  | 810                                 | 15 532                             | 125                    | -16·2   | -22·1  |  |
|   | (730 to 906)                        | (13 599 to 17 777)*                | (84 to 175)            | (-22·8 to -8·9)†  | (-28·2 to -15·4)†  |  |
| Typhoid fever   | 746                                 | 11774                              | 114                    | -16·2   | -22·0  |  |
|   | (641 to 863)                        | (10 227 to 13 622)                 | (75 to 159)            | (-23·4 to -8·4)†  | (-28·5 to -14·6)†  |  |
| Paratyphoid fever   | 165                                 | 3758                               | 10                     | -10·9   | -18·6  |  |
|   | (145 to 187)                        | (3328 to 4257)                     | (7 to 15)              | (-17·7 to -3·6)†  | (-24·8 to -12·1)†  |  |
| Other intestinal infectious diseases  | <del></del>                         | <del></del>                        | 1<br>(1 to 2)          | -41·0<br>(-48·3 to -32·8)†                              | -45·1<br>(-51·9 to -37·7)†   |  |
| Lower respiratory infections  | 8 030                               | 336 462                            | 482                    | 22·3  | 7·1  |  |
|   | (7 582 to 8 548)                    | (313 085 to 361 622)               | (320 to 678)           | (20·0 to 24·9)†   | (5·3 to 9·1)†  |  |
| Upper respiratory infections  | 235768                              | 17778134                           | 5864                   | 9·3   | -1·2   |  |
|   | (211381 to 262 904)                 | (15853332 to 19905351)             | (3475 to 9057)         | (8·3 to 10·6)†  | (-1·9 to -0·5)†  |  |
| Otitis media  | 106 062                             | 451730                             | 3137                   | 2·0   | -5·8   |  |
|   | (95 502 to 117 009)                 | (365179 to 564104)                 | (1948 to 4665)         | (-0·5 to 4·5)   | (-8·1 to -3·6)†  |  |
| Meningitis  | 14 423                              | 2821                               | 1483                   | 10·8  | 0·5  |  |
|   | (12 441 to 16 722)                  | (2464 to 3310)                     | (1039 to 1962)         | (8·3 to 15·3)†  | (-2·0 to 5·6)  |  |
| Pneumococcal meningitis   | 6180                                | 612                                | 634                    | 7·6   | -2·8   |  |
|   | (5170 to 7365)                      | (498 to 756)                       | (445 to 840)           | (3·9 to 11·8)†  | (-6·2 to 1·1)  |  |
| H influenzae type B meningitis  | 2012                                | 397                                | 248                    | -13·8   | -21·1  |  |
|   | (1592 to 2545)                      | (291 to 534)                       | (171 to 330)           | (-18·5 to -9·5)†  | (-25·5 to -17·0)†  |  |
| Meningococcal infection   | 1661                                | 561                                | 168                    | 19·5  | 8·8  |  |
|   | (1207 to 2270)                      | (442 to 707)                       | (113 to 236)           | (14·1 to 57·7)†   | (3·1 to 54·0)†   |  |
|   | ,                                   | · · · · ·                          | ,                      |   | continues on next pag  |  |

|   | Prevalence in thousands<br>(95% UI) | Incidence in thousands<br>(95% UI) | YLDs in thousands (9 <u>9</u> | 5% UI)  |   |
|---|-------------------------------------|------------------------------------|-------------------------------|---|---|
|   | 2016 counts                         | 2016 counts                        | 2016 counts                   | Percentage change in<br>counts between<br>2006 and 2016 | Percentage change<br>age-standardised<br>rates between<br>2006 and 2016 |
| ontinued from previous page)            |                                     |                                    |                               |   |   |
| Other meningitis                        | 4571                                | 1250                               | 432                           | 34.8  | 21.7  |
| Encephalitis                            | (3446 to 5833)<br>14 908            | (1056 to 1487)<br>6534             | (296 to 585)<br>1651          | (30·3 to 39·7)†<br>6·0                                  | (17·6 to 26·1)†<br>-6·5   |
| Encephantis                             | (9877 to 21755)                     | (5957 to 7165)                     | (1181 to 2145)                | (3·1 to 8·7)†   | (-9·1 to -4·2)†   |
| Diphtheria                              | 0                                   | 4                                  | 0                             | -58.0   | -61.0   |
|   | (0 to 0)                            | (4 to 6)                           | (0 to 0)                      | (-69⋅3 to -44⋅4)†                                       | (-71·5 to -47·9)†   |
| Whooping cough                          | 1593<br>(1242 to 2001)              | 11 627<br>(9069 to 14 610)         | 79<br>(47 to 124)             | –22·5<br>(–25·0 to −19·9)†                              | -25·1<br>(-27·6 to -22·6)†  |
| Tetanus                                 | 160                                 | 90                                 | 4                             | -13.0   | -21.3   |
|   | (157 to 163)                        | (51 to 121)                        | (2 to 6)                      | (−25·8 to 0·5)  | (-32·8 to -9·3)†  |
| Measles                                 | 245<br>(89 to 532)                  | 8955<br>(3251 to 19 426)           | 22<br>(7 to 51)               | -62·4<br>(-66·9 to -57·6)†                              | -64·0<br>(-68·3 to -59·4)†  |
| Varicella and herpes zoster             | 7602                                | 148 162                            | 304                           | 21.4  | 1.6   |
| varietila alla lierpes zoste.           | (6996 to 8221)                      | (144145 to 152728)                 | (187 to 468)                  | (18·5 to 24·4)†   | (-0·3 to 3·7)   |
| Neglected tropical diseases and malaria | 1821783<br>(1778 850 to 1853 280)   | 440 947<br>(378 282 to 512 509)*   | 13 665<br>(9345 to 19 194)    | -10·6<br>(-15·1 to -6·0)†                               | -20·0<br>(-24·2 to -15·8)†  |
| Malaria                                 | 128 948<br>(113 638 to 145 601)     | 213 098<br>(172 037 to 265 778)    | 1741<br>(1289 to 2326)        | -11·1<br>(-15·9 to -6·1)†                               | -17·2<br>(-21·9 to -12·5)†  |
| Chagas disease                          | 7201                                | 180                                | 63                            | 9.2   | -10.8   |
|   | (6065 to 8514)                      | (150 to 214)                       | (41 to 90)                    | (5·6 to 12·7)†  | (-13·6 to -8·0)†  |
| Leishmaniasis                           | 4835<br>(4147 to 5523)              | 799<br>(618 to 1021)               | 275<br>(178 to 401)           | 26·9<br>(15·7 to 40·3)†                                 | 10·9<br>(0·7 to 23·9)†  |
| Visceral leishmaniasis                  | 30                                  | 120                                | (1/8 to 401)                  | -54.2   | -59.0   |
| VISCOLA TOSTITIANIASIS                  | (28 to 32)                          | (112 to 129)                       | (1 to 3)                      | (-59·2 to -48·6)†                                       | (-63·4 to -54·2)†   |
| Cutaneous and mucocutaneous             | 4320                                | 678                                | 273                           | 28.6  | 12.5  |
| leishmaniasis                           | (3650 to 5238)                      | (497 to 902)                       | (177 to 399)                  | (16·8 to 42·9)†   | (1·7 to 26·1)†  |
| African trypanosomiasis                 | 7<br>(4 to 12)                      | 5<br>(4 to 6)                      | 2<br>(1 to 4)                 | -72·5<br>(-79·1 to -63·6)†                              | -75·3<br>(-81·3 to -67·4)†  |
| Schistosomiasis                         | 189774                              | 71385                              | 1496                          | -24.5   | -33.2   |
|   | (179 771 to 200 083)                | (67 342 to 76 073)                 | (755 to 2815)                 | (-26·0 to -22·5)†                                       | (-34·6 to -31·4)†   |
| Cysticercosis                           | 2676<br>(2232 to 3149)              |                                    | 421<br>(274 to 581)           | –4·6<br>(–11·0 to 1·4)                                  | -19·9<br>(-25·3 to -15·1)†  |
| Cystic echinococcosis                   | 974                                 | 204                                | 90                            | -38.3   | -45.6   |
| •                                       | (674 to 1426)                       | (151 to 304)                       | (52 to 146)                   | (-59·3 to -1·7)†  | (-64·1 to -14·2)†   |
| Lymphatic filariasis                    | 29 382<br>(24 770 to 36 117)        | 7604<br>(6561 to 8750)             | 1189<br>(588 to 2115)         | -37·3   | -45·3<br>(-58·4 to -35·5)†  |
| Onchocerciasis                          | 14650                               | 3839                               | 962                           | (−52·4 to −26·0)†<br>−24·0                              | -32.6   |
| onenocerciasis                          | (9474 to 24168)                     | (1747 to 7518)                     | (452 to 1672)                 | (-41·6 to -6·5)†  | (-48·5 to -17·5)†   |
| Trachoma                                | 3338                                |                                    | 245                           | -0.5  | -23.8   |
| Danassa                                 | (2 439 to 4492)                     | 101.064                            | (162 to 354)                  | (-6·5 to 5·2)   | (-28·5 to -19·3)†   |
| Dengue                                  | 6046<br>(3292 to 10 244)            | 101 064<br>(61 458 to 153 334)     | 982<br>(433 to 1829)          | 74·7<br>(42·5 to 293·7)†                                | 58·4<br>(29·3 to 256·7)†  |
| Yellow fever                            | 3                                   | 112                                | 0                             | -18.1   | -24-2   |
|   | (1 to 8)                            | (32 to 283)                        | (0 to 0)                      | (-30·1 to -3·5)†  | (-35·0 to -10·9)†   |
| Rabies                                  | 0<br>(0 to 1)                       | 13<br>(7 to 19)                    | 0<br>(0 to 0)                 | -46·7<br>(-56·0 to -33·4)†                              | -52·8<br>(-61·1 to -40·9)†  |
| Intestinal nematode infections          | 1507853                             |                                    | 2946                          | -14-4   | -22.7   |
|   | (1450 985 to 1542 581)              |                                    | (1713 to 4804)                | (−18·0 to −10·3)†                                       | (-26·0 to -18·9)†   |
| Ascariasis                              | 799 683<br>(737 609 to 872 087)     |                                    | 924<br>(498 to 1550)          | –26·7<br>(–33·0 to −19·8)†                              | -33·7<br>(-39·5 to -27·5)†  |
| Trichuriasis                            | 435 095                             |                                    | 337                           | -20.0   | -27.8   |
| 11 L 9                                  | (410 564 to 464 463)                |                                    | (186 to 574)                  | (-27·9 to -11·6)†                                       | (-34·9 to -20·2)†   |
| Hookworm disease                        | 450 683<br>(424 863 to 479 224)     |                                    | 1685<br>(1002 to 2649)        | -4·2<br>(-9·5 to 1·3)                                   | -13·5<br>(-18·3 to -8·5)†   |
|   | ,                                   |                                    | ,                             |   | continues on next p   |

|  | Prevalence in thousands<br>(95% UI) | Incidence in thousands<br>(95% UI) | YLDs in thousands (959       | % UI)   |  |
|--|-------------------------------------|------------------------------------|------------------------------|---|--|
|  | 2016 counts                         | 2016 counts                        | 2016 counts                  | Percentage change in<br>counts between<br>2006 and 2016 | Percentage change in<br>age-standardised<br>rates between<br>2006 and 2016 |
| (Continued from previous page)                                   |                                     |                                    |                              |   |  |
| Food-borne trematodiases   | 74725<br>(70 800 to 78 800)         | 34 989<br>(23 062 to 45 803)       | 1771<br>(924 to 3158)        | 6·7<br>(1·3 to 15·7)†                                   | -7·0<br>(-11·4 to 0·5)   |
| Leprosy  | 523<br>(499 to 547)                 | 55<br>(53 to 58)                   | 32<br>(21 to 44)             | 1·2<br>(-1·3 to 3·6)                                    | –18·1<br>(–20·0 to −16·2)†   |
| Ebola virus disease  | 1<br>(0 to 4)                       | 0<br>(0 to 0)                      | 0<br>(0 to 1)                |   |  |
| Zika virus disease   | 129<br>(97 to 179)                  | 7598<br>(5696 to 10 664)           | 4<br>(3 to 6)                |   |  |
| Guinea worm disease  | 0<br>(0 to 0)                       | 0<br>(0 to 0)                      | 0<br>(0 to 0)                | -99·5<br>(-99·7 to -99·4)†                              | -99·6<br>(-99·7 to -99·5)†   |
| Other neglected tropical diseases                                | 49 493<br>(47 574 to 51 781)        |                                    | 1445<br>(943 to 2094)        | 6.0<br>(3.6 to 8.2)†                                    | -0·6<br>(-2·9 to 1·4)  |
| Maternal disorders   | 8730<br>(8105 to 9254)              | 118 296<br>(104 358 to 137 177)*   | 852<br>(589 to 1181)         | -5·8<br>(-18·4 to 10·1)                                 | -14·6<br>(-25·8 to -0·2)†  |
| Maternal haemorrhage   | 1403<br>(1155 to 1706)              | 9626<br>(7835 to 11884)            | 60<br>(39 to 87)             | 3·3<br>(-19·8 to 32·5)                                  | -5·7<br>(-26·6 to 21·4)  |
| Maternal sepsis and other pregnancy related infections           | 1662<br>(1256 to 2201)              | 10 377<br>(8385 to 13 151)         | 46<br>(23 to 83)             | 2·7<br>(-46·0 to 98·1)                                  | -5.6<br>(-50.1 to 83.4)  |
| Maternal hypertensive disorders                                  | 4449<br>(2947 to 6101)              | 20 811<br>(18 216 to 23 245)       | 216<br>(120 to 349)          | 7·8<br>(-32·0 to 71·7)                                  | -0·9<br>(-37·4 to 57·6)  |
| Maternal obstructed labour and uterine rupture                   | 1041<br>(868 to 1229)               | 7238<br>(5821 to 9042)             | 336<br>(218 to 472)          | -13·7<br>(-20·1 to -7·4)†                               | -22·6<br>(-28·2 to −17·0)†   |
| Maternal abortion, miscarriage,<br>and ectopic pregnancy         | 576<br>(371 to 820)                 | 70 245<br>(56 320 to 88 126)       | 63<br>(35 to 102)            | -4·4<br>(-40·1 to 49·9)                                 | -12·8<br>(-45·4 to 37·1)<br>-18·6  |
| Other maternal disorders  Neonatal disorders                     | <br>80 244                          |                                    | 131<br>(90 to 181)           | -10·4<br>(-22·4 to 4·8)<br><b>21·4</b>                  | (-29·3 to -4·8)†   |
| Neonataruisoruers  | (73 591 to 86 593)                  |                                    | 13737<br>(9642 to 19774)     | (9·0 to 36·3)†  | 11·4<br>(0·0 to 25·1)†   |
| Neonatal preterm birth complications                             | 66 092<br>(55 818 to 78 007)        |                                    | 8328<br>(5727 to 11 880)     | 18·4<br>(-0·6 to 41·3)                                  | 8·5<br>(-9·0 to 29·6)  |
| Neonatal encephalopathy due to birth asphyxia and trauma         | 12 134<br>(7668 to 19 247)          |                                    | 1596<br>(594 to 3694)        | 30·9<br>(21·6 to 46·0)†                                 | 18·9<br>(11·0 to 31·4)†  |
| Neonatal sepsis and other neonatal infections                    | 6653<br>(2712 to 15 058)            | <del></del>                        | 2647<br>(893 to 6765)        | 29·7<br>(22·6 to 39·5)†                                 | 19·5<br>(13·1 to 28·3)†  |
| Haemolytic disease and other neonatal jaundice                   | 2093<br>(1861 to 2337)              | <del></del>                        | 654<br>(498 to 822)          | 19·9<br>(16·0 to 23·5)†                                 | 9·5<br>(6·0 to 12·9)†  |
| Other neonatal disorders   |                                     |                                    | 512<br>(351 to 767)          | 7·0<br>(-3·7 to 19·2)                                   | 2·7<br>(-7·6 to 14·4)  |
| Nutritional deficiencies   | 1673 391<br>(1633 390 to 1689 822)  | 598 813<br>(516 074 to 717 722)*   | 41 431<br>(27 722 to 58 560) | 6·4<br>(5·2 to 7·7)†                                    | -2·6<br>(-3·7 to -1·5)†  |
| Protein-energy malnutrition                                      | 63 135<br>(62 102 to 64 196)        | 43 590<br>(42 935 to 44 253)       | 3205<br>(2067 to 4487)       | 8·3<br>(3·4 to 13·3)†                                   | 3·9<br>(-0·8 to 8·7)   |
| lodine deficiency  | 119 214<br>(105 724 to 133 961)     | 3043<br>(2708 to 3411)             | 3138<br>(2126 to 4398)       | -6·1<br>(-7·6 to -4·4)†                                 | -16·9<br>(-18·4 to -15·4)†   |
| Vitamin A deficiency   | 508 801<br>(445 148 to 601 630)     | 552 180<br>(469 062 to 671 144)    | 252<br>(159 to 388)          | 12·0<br>(8·7 to 15·5)†                                  | 2·6<br>(-0·3 to 5·6)   |
| Iron-deficiency anaemia  | 1244781<br>(1205796 to 1284426)     |                                    | 34727<br>(22 960 to 49 579)  | 7·5<br>(6·2 to 8·9)†                                    | -1·8<br>(-3·0 to -0·5)†  |
| Other nutritional deficiencies                                   | <del>.</del>                        |                                    | 109<br>(70 to 152)           | 8·5<br>(3·4 to 13·8)†                                   | 3·8<br>(-1·0 to 8·9)   |
| Other communicable, maternal, neonatal, and nutritional diseases | 1728 266<br>(1680 548 to 1764 134)  | 857 430<br>(713 393 to 1 035 256)  | 4166<br>(2686 to 6243)       | 10·9<br>(8·4 to 13·1)†                                  | -0·6<br>(-2·7 to 1·3)  |
| Sexually transmitted diseases excluding HIV                      | 1175 931<br>(1131754 to 1217 694)   | 552776<br>(499026 to 612824)       | 2546<br>(1628 to 3983)       | 15·7<br>(13·9 to 17·7)†                                 | 1·9<br>(0·3 to 3·7)†   |
|  |                                     |                                    |                              | (Table o  | continues on next page)  |

|   | Prevalence in thousands<br>(95% UI)   | Incidence in thousands<br>(95% UI)  | YLDs in thousands (95%   | YLDs in thousands (95% UI)   |   |  |
|---|---|---|--|--|---|--|
|   | 2016 counts   | 2016 counts   | 2016 counts  | Percentage change in<br>counts between<br>2006 and 2016  | Percentage change<br>age-standardised<br>rates between<br>2006 and 2016   |  |
| ontinued from previous page)  |   |   |  |  |   |  |
| Syphilis  | 56 092  | 38838   | 188  | 29-2   | 3.5   |  |
| all lists of  | (44 184 to 70 172)  | (29 431 to 50 913)  | (133 to 249)   | (25·5 to 32·6)†  | (1·1 to 6·0)†   |  |
| Chlamydial infection  | 93 574<br>(75 600 to 114 406)   | 73 667<br>(59 690 to 90 358)  | 516<br>(324 to 804)  | 10·2<br>(8·1 to 12·1)†   | -1·3<br>(-3·1 to 0·3)   |  |
| Gonococcal infection  | 57124   | 190766  | 548  | 23.5   | 10.5  |  |
|   | (46 375 to 70 820)  | (147718 to 242152)  | (341 to 851)   | (19·4 to 27·6)†  | (6·7 to 14·2)†  |  |
| Trichomoniasis  | 171779  | 148 908   | 198  | 15.9   | 1.8   |  |
| Control homes   | (148 048 to 196 705)  | (126 821 to 171 971)  | (76 to 421)  | (14·8 to 17·1)†  | (0·9 to 2·7)†   |  |
| Genital herpes  | 859 580<br>(748 108 to 991 917)   | 57 156<br>(49 205 to 67 554)  | 221<br>(71 to 507)   | 17·8<br>(15·5 to 19·7)†  | -0·2<br>(-1·6 to 1·5)   |  |
| Other sexually transmitted diseases   | 36588   | 43 441  | 875  | 11.5†  | -0.9  |  |
|   | (31753 to 40 490)   | (37364 to 50632)  | (576 to 1284)  | (9·3 to 13·8)  | (-3·0 to 1·2)   |  |
| Hepatitis   | 640226  | 304644  | 280  | -20.9  | -29.2†  |  |
| A control is constated a A  | (566219 to 731671)  | (182 678 to 477 007)  | (175 to 413)   | (-33.6 to -5.7)†   | (-40·2 to -16·3)  |  |
| Acute hepatitis A   | 12 270<br>(3 159 to 25 111)   | 159 516<br>(41 071 to 326 448)  | 72<br>(39 to 119)  | –29·0<br>(–60·7 to 27·6)   | -35·1<br>(-63·2 to 14·6)  |  |
| Hepatitis B   | 468 435   | 118 976   | 165  | -16.3  | -26.7   |  |
|   | (396 824 to 554 418)  | (92788 to 152775)   | (99 to 261)  | (-28·6 to -2·3)†   | (-36·7 to -14·9)†   |  |
| Hepatitis C   | 158 055   | 7094  | 6  | 5.1  | -5·3  |  |
| Acute hepatitis E   | (141 445 to 175 144)<br>1466  | (6474 to 7724)<br>19 058  | (3 to 12)  | (-0·4 to 11·4)<br>-25·7  | (-10·4 to 0·8)<br>-30·8   |  |
| Acote nepatitis E   | (1308 to 1645)  | (17 003 to 21 385)  | 36<br>(23 to 54)   | -25·/<br>(-32·1 to -19·0)†   | -30·6<br>(-36·6 to -24·7)†  |  |
| Other infectious diseases   | 44 426  | 9   | 1340   | 11.5   | 3.5   |  |
|   | (42785 to 46296)  | (6 to 13)   | (879 to 1946)  | (9·5 to 13·7)†   | (1·6 to 5·7)†   |  |
| n-communicable diseases   | 6681939   | 18358708  | 648563   | 17.9   | -0·4  |  |
| Neoplasms   | (6 668 902 to 6 695 003)<br>42 986  | (17561 181 to 19 263 162)*<br>17 228  | (481 335 to 836 494)<br>5180   | (17·5 to 18·4)†<br>30·5  | (-0·7 to -0·1)†<br>1·2  |  |
| veopiasitis   | (42 692 to 43 241)  | (16713 to 17802)  | (3830 to 6697)   | (28·1 to 33·9)†  | (-0.6 to 3.8)   |  |
| Lip and oral cavity cancer  | 1387  | 382   | 142  | 32.7   | 3.6   |  |
| Lip and oral cavity cancer  | 130/  |   |  | (27.0)   | (-0·3 to 7·0)   |  |
| •   | (1346 to 1425)  | (371 to 392)  | (103 to 186)   | (27·8 to 37·4)†  |   |  |
| Nasopharynx cancer  | (1346 to 1425)<br>332   | 96  | 40   | 8-4  | -11.2   |  |
| Nasopharynx cancer  | (1346 to 1425)<br>332<br>(314 to 352)   | 96<br>(91 to 101)   | 40<br>(28 to 53)   | 8·4<br>(0·5 to 15·9)†  | -11·2<br>(-17·5 to -5·3)†   |  |
| •   | (1346 to 1425)<br>332   | 96  | 40   | 8-4  | -11.2   |  |
| Nasopharynx cancer  | (1346 to 1425)<br>332<br>(314 to 352)<br>478<br>(452 to 494)<br>556   | 96<br>(91 to 101)<br>170<br>(159 to 176)<br>443   | 40<br>(28 to 53)<br>58   | 8·4<br>(0·5 to 15·9)†<br>36·7<br>(26·9 to 43·2)†<br>9·1  | -11·2<br>(-17·5 to -5·3)†<br>5·8<br>(-1·7 to 10·8)<br>-16·2   |  |
| Nasopharynx cancer Other pharynx cancer Oesophageal cancer  | (1346 to 1425)<br>332<br>(314 to 352)<br>478<br>(452 to 494)<br>556<br>(539 to 577)   | 96<br>(91 to 101)<br>170<br>(159 to 176)<br>443<br>(433 to 456)   | 40<br>(28 to 53)<br>58<br>(42 to 76)<br>112<br>(79 to 144)   | 8·4<br>(0·5 to 15·9)†<br>36·7<br>(26·9 to 43·2)†<br>9·1<br>(5·4 to 13·7)†  | -11·2<br>(-17·5 to -5·3)†<br>5·8<br>(-1·7 to 10·8)<br>-16·2<br>(-19·0 to -12·8)†  |  |
| Nasopharynx cancer Other pharynx cancer   | (1346 to 1425)<br>332<br>(314 to 352)<br>478<br>(452 to 494)<br>556<br>(539 to 577)<br>2199   | 96<br>(91 to 101)<br>170<br>(159 to 176)<br>443<br>(433 to 456)<br>1157   | 40 (28 to 53) 58 (42 to 76) 112 (79 to 144) 300  | 8·4<br>(0·5 to 15·9)†<br>36·7<br>(26·9 to 43·2)†<br>9·1<br>(5·4 to 13·7)†<br>17·9  | -11·2<br>(-17·5 to -5·3)†<br>5·8<br>(-1·7 to 10·8)<br>-16·2<br>(-19·0 to -12·8)†<br>-9·1  |  |
| Nasopharynx cancer Other pharynx cancer Oesophageal cancer Stomach cancer   | (1346 to 1425)<br>332<br>(314 to 352)<br>478<br>(452 to 494)<br>556<br>(539 to 577)<br>2199<br>(2144 to 2255)   | 96<br>(91 to 101)<br>170<br>(159 to 176)<br>443<br>(433 to 456)<br>1157<br>(1134 to 1180)   | 40 (28 to 53) 58 (42 to 76) 112 (79 to 144) 300 (218 to 384)   | 8·4<br>(0·5 to 15·9)†<br>36·7<br>(26·9 to 43·2)†<br>9·1<br>(5·4 to 13·7)†<br>17·9<br>(14·6 to 21·5)†   | -11·2<br>(-17·5 to -5·3)†<br>5·8<br>(-1·7 to 10·8)<br>-16·2<br>(-19·0 to -12·8)†<br>-9·1<br>(-11·7 to -6·4)†  |  |
| Nasopharynx cancer Other pharynx cancer Oesophageal cancer  | (1346 to 1425)<br>332<br>(314 to 352)<br>478<br>(452 to 494)<br>556<br>(539 to 577)<br>2199   | 96<br>(91 to 101)<br>170<br>(159 to 176)<br>443<br>(433 to 456)<br>1157   | 40 (28 to 53) 58 (42 to 76) 112 (79 to 144) 300  | 8·4<br>(0·5 to 15·9)†<br>36·7<br>(26·9 to 43·2)†<br>9·1<br>(5·4 to 13·7)†<br>17·9  | -11·2<br>(-17·5 to -5·3)†<br>5·8<br>(-1·7 to 10·8)<br>-16·2<br>(-19·0 to -12·8)†<br>-9·1  |  |
| Nasopharynx cancer Other pharynx cancer Oesophageal cancer Stomach cancer   | (1346 to 1425) 332 (314 to 352) 478 (452 to 494) 556 (539 to 577) 2199 (2144 to 2255) 6323 (6112 to 6632) 1027  | 96 (91 to 101) 170 (159 to 176) 443 (433 to 456) 1157 (1134 to 1180) 1716 (1658 to 1795) 1008   | 40 (28 to 53) 58 (42 to 76) 112 (79 to 144) 300 (218 to 384) 599 (442 to 780) 228  | 8.4<br>(0.5 to 15.9)†<br>36.7<br>(26.9 to 43.2)†<br>9.1<br>(5.4 to 13.7)†<br>17.9<br>(14.6 to 21.5)†<br>34.0<br>(28.4 to 41.1)†<br>42.9  | -11·2<br>(-17·5 to -5·3)†<br>5·8<br>(-1·7 to 10·8)<br>-16·2<br>(-19·0 to -12·8)†<br>-9·1<br>(-11·7 to -6·4)†<br>1·7<br>(-2·4 to 7·1)<br>11·4  |  |
| Nasopharynx cancer Other pharynx cancer Oesophageal cancer Stomach cancer Colon and rectum cancer   | (1346 to 1425) 332 (314 to 352) 478 (452 to 494) 556 (539 to 577) 2199 (2144 to 2255) 6323 (6112 to 6632) 1027 (974 to 1076)  | 96 (91 to 101) 170 (159 to 176) 443 (433 to 456) 1157 (1134 to 1180) 1716 (1658 to 1795) 1008 (953 to 1042)   | 40 (28 to 53) 58 (42 to 76) 112 (79 to 144) 300 (218 to 384) 599 (442 to 780) 228 (163 to 298)   | 8.4<br>(0.5 to 15.9)†<br>36-7<br>(26.9 to 43.2)†<br>9.1<br>(5.4 to 13.7)†<br>17.9<br>(14.6 to 21.5)†<br>34.0<br>(28.4 to 41.1)†<br>42.9<br>(36.6 to 49.9)†   | -11·2<br>(-17·5 to -5·3)†<br>5·8<br>(-1·7 to 10·8)<br>-16·2<br>(-19·0 to -12·8)†<br>-9·1<br>(-11·7 to -6·4)†<br>1·7<br>(-2·4 to 7·1)<br>11·4<br>(6·7 to 16·8)†  |  |
| Nasopharynx cancer Other pharynx cancer Oesophageal cancer Stomach cancer Colon and rectum cancer   | (1346 to 1425) 332 (314 to 352) 478 (452 to 494) 556 (539 to 577) 2199 (2144 to 2255) 6323 (6112 to 6632) 1027 (974 to 1076) 599  | 96 (91 to 101) 170 (159 to 176) 443 (433 to 456) 1157 (1134 to 1180) 1716 (1658 to 1795) 1008 (953 to 1042) 436   | 40 (28 to 53) 58 (42 to 76) 112 (79 to 144) 300 (218 to 384) 599 (442 to 780) 228 (163 to 298) 98  | 8.4<br>(0.5 to 15.9)†<br>36.7<br>(26.9 to 43.2)†<br>9.1<br>(5.4 to 13.7)†<br>17.9<br>(14.6 to 21.5)†<br>34.0<br>(28.4 to 41.1)†<br>42.9<br>(36.6 to 49.9)†<br>41.0   | -11·2<br>(-17·5 to -5·3)†<br>5·8<br>(-1·7 to 10·8)<br>-16·2<br>(-19·0 to -12·8)†<br>-9·1<br>(-11·7 to -6·4)†<br>1·7<br>(-2·4 to 7·1)<br>11·4<br>(6·7 to 16·8)†<br>11·3  |  |
| Nasopharynx cancer Other pharynx cancer Oesophageal cancer Stomach cancer Colon and rectum cancer Liver cancer Liver cancer due to hepatitis B  | (1346 to 1425)  332 (314 to 352)  478 (452 to 494)  556 (539 to 577)  2199 (2144 to 2255)  6323 (6112 to 6632)  1027 (974 to 1076)  599 (516 to 675)  | 96 (91 to 101) 170 (159 to 176) 443 (433 to 456) 1157 (1134 to 1180) 1716 (1658 to 1795) 1008 (953 to 1042) 436 (380 to 488)  | 40 (28 to 53) 58 (42 to 76) 112 (79 to 144) 300 (218 to 384) 599 (442 to 780) 228 (163 to 298) 98 (68 to 131)  | 8.4<br>(0.5 to 15.9)†<br>36.7<br>(26.9 to 43.2)†<br>9.1<br>(5.4 to 13.7)†<br>17.9<br>(14.6 to 21.5)†<br>34.0<br>(28.4 to 41.1)†<br>42.9<br>(36.6 to 49.9)†<br>41.0<br>(33.4 to 50.8)†  | -11·2<br>(-17·5 to -5·3)†<br>5·8<br>(-1·7 to 10·8)<br>-16·2<br>(-19·0 to -12·8)†<br>-9·1<br>(-11·7 to -6·4)†<br>1·7<br>(-2·4 to 7·1)<br>11·4<br>(6·7 to 16·8)†<br>11·3<br>(5·3 to 19·0)†  |  |
| Nasopharynx cancer Other pharynx cancer Oesophageal cancer Stomach cancer Colon and rectum cancer   | (1346 to 1425) 332 (314 to 352) 478 (452 to 494) 556 (539 to 577) 2199 (2144 to 2255) 6323 (6112 to 6632) 1027 (974 to 1076) 599  | 96 (91 to 101) 170 (159 to 176) 443 (433 to 456) 1157 (1134 to 1180) 1716 (1658 to 1795) 1008 (953 to 1042) 436   | 40 (28 to 53) 58 (42 to 76) 112 (79 to 144) 300 (218 to 384) 599 (442 to 780) 228 (163 to 298) 98  | 8.4<br>(0.5 to 15.9)†<br>36.7<br>(26.9 to 43.2)†<br>9.1<br>(5.4 to 13.7)†<br>17.9<br>(14.6 to 21.5)†<br>34.0<br>(28.4 to 41.1)†<br>42.9<br>(36.6 to 49.9)†<br>41.0   | -11·2<br>(-17·5 to -5·3)†<br>5·8<br>(-1·7 to 10·8)<br>-16·2<br>(-19·0 to -12·8)†<br>-9·1<br>(-11·7 to -6·4)†<br>1·7<br>(-2·4 to 7·1)<br>11·4<br>(6·7 to 16·8)†<br>11·3  |  |
| Nasopharynx cancer Other pharynx cancer Oesophageal cancer Stomach cancer Colon and rectum cancer Liver cancer Liver cancer due to hepatitis B  | (1346 to 1425)  332 (314 to 352)  478 (452 to 494)  556 (539 to 577)  2199 (2144 to 2255)  6323 (6112 to 6632)  1027 (974 to 1076)  599 (516 to 675)  261 (236 to 286)  186                                     | 96 (91 to 101) 170 (159 to 176) 443 (433 to 456) 1157 (1134 to 1180) 1716 (1658 to 1795) 1008 (953 to 1042) 436 (380 to 488) 189 (170 to 207) 148                                   | 40 (28 to 53) 58 (42 to 76) 112 (79 to 144) 300 (218 to 384) 599 (442 to 780) 228 (163 to 298) 98 (68 to 131) 43 (31 to 58) 34                             | 8.4<br>(0.5 to 15.9)†<br>36.7<br>(26.9 to 43.2)†<br>9.1<br>(5.4 to 13.7)†<br>17.9<br>(14.6 to 21.5)†<br>34.0<br>(28.4 to 41.1)†<br>42.9<br>(36.6 to 49.9)†<br>41.0<br>(33.4 to 50.8)†<br>41.7<br>(35.4 to 47.7)†<br>48.4   | -11·2<br>(-17·5 to -5·3)†<br>5·8<br>(-1·7 to 10·8)<br>-16·2<br>(-19·0 to -12·8)†<br>-9·1<br>(-11·7 to -6·4)†<br>1·7<br>(-2·4 to 7·1)<br>11·4<br>(6·7 to 16·8)†<br>11·3<br>(5·3 to 19·0)†<br>8·0<br>(3·3 to 12·6)†<br>13·9                           |  |
| Nasopharynx cancer Other pharynx cancer Oesophageal cancer Stomach cancer Colon and rectum cancer Liver cancer Liver cancer due to hepatitis B Liver cancer due to hepatitis C Liver cancer due to alcohol use                                  | (1346 to 1425)  332 (314 to 352)  478 (452 to 494)  556 (539 to 577)  2199 (2144 to 2255)  6323 (6112 to 6632)  1027 (974 to 1076)  599 (516 to 675)  261 (236 to 286)  186 (157 to 216)                        | 96 (91 to 101) 170 (159 to 176) 443 (433 to 456) 1157 (1134 to 1180) 1716 (1658 to 1795) 1008 (953 to 1042) 436 (380 to 488) 189 (170 to 207) 148 (125 to 171)                      | 40 (28 to 53) 58 (42 to 76) 112 (79 to 144) 300 (218 to 384) 599 (442 to 780) 228 (163 to 298) 98 (68 to 131) 43 (31 to 58) 34 (23 to 46)                  | 8.4<br>(0.5 to 15.9)†<br>36.7<br>(26.9 to 43.2)†<br>9.1<br>(5.4 to 13.7)†<br>17.9<br>(14.6 to 21.5)†<br>34.0<br>(28.4 to 41.1)†<br>42.9<br>(36.6 to 49.9)†<br>41.0<br>(33.4 to 50.8)†<br>41.7<br>(35.4 to 47.7)†<br>48.4<br>(37.0 to 62.2)†                                    | -11·2<br>(-17·5 to -5·3)†<br>5·8<br>(-1·7 to 10·8)<br>-16·2<br>(-19·0 to -12·8)†<br>-9·1<br>(-11·7 to -6·4)†<br>1·7<br>(-2·4 to 7·1)<br>11·4<br>(6·7 to 16·8)†<br>11·3<br>(5·3 to 19·0)†<br>8·0<br>(3·3 to 12·6)†<br>13·9<br>(5·1 to 24·6)†         |  |
| Nasopharynx cancer Other pharynx cancer Oesophageal cancer Stomach cancer Colon and rectum cancer Liver cancer Liver cancer due to hepatitis B Liver cancer due to hepatitis C  | (1346 to 1425)  332 (314 to 352)  478 (452 to 494)  556 (539 to 577)  2199 (2144 to 2255)  6323 (6112 to 6632)  1027 (974 to 1076)  599 (516 to 675)  261 (236 to 286)  186 (157 to 216)  326                   | 96 (91 to 101) 170 (159 to 176) 443 (433 to 456) 1157 (1134 to 1180) 1716 (1658 to 1795) 1008 (953 to 1042) 436 (380 to 488) 189 (170 to 207) 148 (125 to 171) 235                  | 40 (28 to 53) 58 (42 to 76) 112 (79 to 144) 300 (218 to 384) 599 (442 to 780) 228 (163 to 298) 98 (68 to 131) 43 (31 to 58) 34 (23 to 46) 54               | 8.4<br>(0.5 to 15.9)†<br>36.7<br>(26.9 to 43.2)†<br>9.1<br>(5.4 to 13.7)†<br>17.9<br>(14.6 to 21.5)†<br>34.0<br>(28.4 to 41.1)†<br>42.9<br>(36.6 to 49.9)†<br>41.0<br>(33.4 to 50.8)†<br>41.7<br>(35.4 to 47.7)†<br>48.4<br>(37.0 to 62.2)†<br>44.0                            | -11·2<br>(-17·5 to -5·3)† 5·8<br>(-1·7 to 10·8) -16·2<br>(-19·0 to -12·8)† -9·1<br>(-11·7 to -6·4)† 1·7<br>(-2·4 to 7·1) 11·4<br>(6·7 to 16·8)† 11·3<br>(5·3 to 19·0)† 8·0<br>(3·3 to 12·6)† 13·9<br>(5·1 to 24·6)† 13·2                            |  |
| Nasopharynx cancer Other pharynx cancer Oesophageal cancer Stomach cancer Colon and rectum cancer Liver cancer Liver cancer due to hepatitis B Liver cancer due to hepatitis C Liver cancer due to alcohol use Liver cancer due to other causes | (1346 to 1425)  332 (314 to 352)  478 (452 to 494)  556 (539 to 577)  2199 (2144 to 2255)  6323 (6112 to 6632)  1027 (974 to 1076)  599 (516 to 675)  261 (236 to 286)  186 (157 to 216)  326 (288 to 371)      | 96 (91 to 101) 170 (159 to 176) 443 (433 to 456) 1157 (1134 to 1180) 1716 (1658 to 1795) 1008 (953 to 1042) 436 (380 to 488) 189 (170 to 207) 148 (125 to 171) 235 (210 to 264)     | 40 (28 to 53) 58 (42 to 76) 112 (79 to 144) 300 (218 to 384) 599 (442 to 780) 228 (163 to 298) 98 (68 to 131) 43 (31 to 58) 34 (23 to 46) 54 (38 to 71)    | 8.4<br>(0.5 to 15.9)†<br>36.7<br>(26.9 to 43.2)†<br>9.1<br>(5.4 to 13.7)†<br>17.9<br>(14.6 to 21.5)†<br>34.0<br>(28.4 to 41.1)†<br>42.9<br>(36.6 to 49.9)†<br>41.0<br>(33.4 to 50.8)†<br>41.7<br>(35.4 to 47.7)†<br>48.4<br>(37.0 to 62.2)†<br>44.0<br>(35.2 to 52.5)†         | -11-2<br>(-17-5 to -5-3)† 5-8<br>(-1-7 to 10-8) -16-2<br>(-19-0 to -12-8)† -9-1<br>(-11-7 to -6-4)† 1-7<br>(-2-4 to 7-1) 11-4<br>(6-7 to 16-8)† 11-3<br>(5-3 to 19-0)† 8-0<br>(3-3 to 12-6)† 13-9<br>(5-1 to 24-6)† 13-2<br>(6-4 to 19-8)†          |  |
| Nasopharynx cancer Other pharynx cancer Oesophageal cancer Stomach cancer Colon and rectum cancer Liver cancer Liver cancer due to hepatitis B Liver cancer due to hepatitis C Liver cancer due to alcohol use                                  | (1346 to 1425)  332 (314 to 352)  478 (452 to 494)  556 (539 to 577)  2199 (2144 to 2255)  6323 (6112 to 6632)  1027 (974 to 1076)  599 (516 to 675)  261 (236 to 286)  186 (157 to 216)  326                   | 96 (91 to 101) 170 (159 to 176) 443 (433 to 456) 1157 (1134 to 1180) 1716 (1658 to 1795) 1008 (953 to 1042) 436 (380 to 488) 189 (170 to 207) 148 (125 to 171) 235                  | 40 (28 to 53) 58 (42 to 76) 112 (79 to 144) 300 (218 to 384) 599 (442 to 780) 228 (163 to 298) 98 (68 to 131) 43 (31 to 58) 34 (23 to 46) 54               | 8.4<br>(0.5 to 15.9)†<br>36.7<br>(26.9 to 43.2)†<br>9.1<br>(5.4 to 13.7)†<br>17.9<br>(14.6 to 21.5)†<br>34.0<br>(28.4 to 41.1)†<br>42.9<br>(36.6 to 49.9)†<br>41.0<br>(33.4 to 50.8)†<br>41.7<br>(35.4 to 47.7)†<br>48.4<br>(37.0 to 62.2)†<br>44.0                            | -11·2<br>(-17·5 to -5·3)†<br>5·8<br>(-1·7 to 10·8)<br>-16·2<br>(-19·0 to -12·8)†<br>-9·1<br>(-11·7 to -6·4)†<br>1·7<br>(-2·4 to 7·1)<br>11·4<br>(6·7 to 16·8)†<br>11·3<br>(5·3 to 19·0)†<br>8·0<br>(3·3 to 12·6)†<br>13·9<br>(5·1 to 24·6)†<br>13·2 |  |
| Nasopharynx cancer Other pharynx cancer Oesophageal cancer Stomach cancer Colon and rectum cancer Liver cancer Liver cancer due to hepatitis B Liver cancer due to hepatitis C Liver cancer due to alcohol use Liver cancer due to other causes | (1346 to 1425)  332 (314 to 352)  478 (452 to 494)  556 (539 to 577)  2199 (2144 to 2255)  6323 (6112 to 6632)  1027 (974 to 1076)  599 (516 to 675)  261 (236 to 286)  186 (157 to 216)  326 (288 to 371)  169 | 96 (91 to 101) 170 (159 to 176) 443 (433 to 456) 1157 (1134 to 1180) 1716 (1658 to 1795) 1008 (953 to 1042) 436 (380 to 488) 189 (170 to 207) 148 (125 to 171) 235 (210 to 264) 184 | 40 (28 to 53) 58 (42 to 76) 112 (79 to 144) 300 (218 to 384) 599 (442 to 780) 228 (163 to 298) 98 (68 to 131) 43 (31 to 58) 34 (23 to 46) 54 (38 to 71) 41 | 8.4<br>(0.5 to 15.9)†<br>36.7<br>(26.9 to 43.2)†<br>9.1<br>(5.4 to 13.7)†<br>17.9<br>(14.6 to 21.5)†<br>34.0<br>(28.4 to 41.1)†<br>42.9<br>(36.6 to 49.9)†<br>41.0<br>(33.4 to 50.8)†<br>41.7<br>(35.4 to 47.7)†<br>48.4<br>(37.0 to 62.2)†<br>44.0<br>(35.2 to 52.5)†<br>21.3 | -11-2 (-17-5 to -5-3)† 5-8 (-1-7 to 10-8) -16-2 (-19-0 to -12-8)† -9-1 (-11-7 to -6-4)† 1-7 (-2-4 to 7-1) 11-4 (6-7 to 16-8)† 11-3 (5-3 to 19-0)† 8-0 (3-3 to 12-6)† 13-9 (5-1 to 24-6)† 13-2 (6-4 to 19-8)† -7-9                                   |  |

|                                      | Prevalence in thousands<br>(95% UI) | Incidence in thousands<br>(95% UI) | YLDs in thousands ( | nds (95% UI)  |  |  |
|--------------------------------------|-------------------------------------|------------------------------------|---------------------|---|--|--|
|                                      | 2016 counts                         | 2016 counts                        | 2016 counts         | Percentage change in<br>counts between<br>2006 and 2016 | Percentage change in<br>age-standardised<br>rates between<br>2006 and 2016 |  |
| (Continued from previous page)       |                                     |                                    |                     |   |  |  |
| Larynx cancer                        | 638                                 | 187                                | 75                  | 22·8  | -5·6   |  |
|                                      | (627 to 653)                        | (184 to 191)                       | (55 to 98)          | (19·3 to 26·5)†   | (-8·3 to -2·8)†  |  |
| Tracheal, bronchus, and lung cancer  | 2836                                | 2008                               | 474                 | 30·2  | 0·1  |  |
|                                      | (2750 to 2920)                      | (1958 to 2055)                     | (345 to 598)        | (26·1 to 33·9)†   | (-3·0 to 3·0)  |  |
| Malignant skin melanoma              | 1347                                | 282                                | 90                  | 37·9  | 8.8  |  |
|                                      | (1156 to 1506)                      | (243 to 314)                       | (63 to 123)         | (31·7 to 42·7)†   | (3.8 to 12.6)†   |  |
| Non-melanoma skin cancer             | 853                                 | 1521                               | 31                  | 5.8   | -21·4  |  |
|                                      | (682 to 1066)                       | (1109 to 2008)                     | (17 to 52)          | (-3.3 to 19.7)  | (-28·0 to -10·8)†  |  |
| Non-melanoma skin cancer             | 690                                 | 635                                | 30                  | 5·2   | -21·8  |  |
| (squamous-cell carcinoma)            | (415 to 996)                        | (386 to 922)                       | (16 to 51)          | (-4·1 to 19·5)  | (-28·6 to -11·1)†  |  |
| Non-melanoma skin cancer (basal-cell | 103                                 | 886                                | 1                   | 23.8  | -5.6   |  |
| carcinoma)                           | (65 to 167)                         | (574 to 1262)                      | (0 to 2)            | (16·1 to 31·7)†   | (-11·5 to 0·4)   |  |
| Breast cancer                        | 8151                                | 1702                               | 739                 | 26·9  | -1·4   |  |
|                                      | (7808 to 8610)                      | (1629 to 1801)                     | (535 to 982)        | (20·6 to 34·5)†   | (-6·2 to 4·1)  |  |
| Cervical cancer                      | 1939                                | 511                                | 186                 | 9·4   | -11·3  |  |
|                                      | (1544 to 2082)                      | (414 to 542)                       | (128 to 247)        | (2·7 to 18·3)†  | (-16·7 to -4·3)†   |  |
| Uterine cancer                       | 1959                                | 417                                | 150                 | 39·8  | 7·2  |  |
|                                      | (1882 to 2076)                      | (401 to 442)                       | (107 to 201)        | (32·9 to 50·0)†   | (2·1 to 15·0)†   |  |
| Ovarian cancer                       | 786                                 | 254                                | 116                 | 24·1  | -2·7   |  |
|                                      | (743 to 809)                        | (242 to 260)                       | (84 to 150)         | (16·9 to 29·4)†   | (-8·3 to 1·3)  |  |
| Prostate cancer                      | 5697                                | 1436                               | 533                 | 39·0  | 4·4  |  |
|                                      | (5098 to 6714)                      | (1293 to 1619)                     | (384 to 707)        | (32·3 to 48·1)†   | (-0·7 to 11·4)   |  |
| Testicular cancer                    | 340                                 | 67                                 | 24                  | 29·8  | 12·8   |  |
|                                      | (328 to 355)                        | (64 to 70)                         | (17 to 32)          | (24·0 to 35·9)†   | (7·8 to 18·2)†   |  |
| Kidney cancer                        | 1289                                | 342                                | 114                 | 27·7  | 0.0  |  |
|                                      | (1226 to 1329)                      | (331 to 350)                       | (83 to 150)         | (23·5 to 31·1)†   | (-3.3 to 2.6)  |  |
| Bladder cancer                       | 1767                                | 437                                | 165                 | 31·1  | -0·6   |  |
|                                      | (1721 to 1813)                      | (427 to 448)                       | (121 to 217)        | (26·9 to 35·1)†   | (-3·7 to 2·5)  |  |
| Brain and nervous system cancer      | 781                                 | 330                                | 106                 | 37·9  | 12·7   |  |
|                                      | (693 to 818)                        | (299 to 349)                       | (75 to 139)         | (33·1 to 43·3)†   | (8·8 to 17·2)†   |  |
| Thyroid cancer                       | 1234                                | 238                                | 80                  | 48·4  | 17·9   |  |
|                                      | (1187 to 1313)                      | (229 to 253)                       | (56 to 110)         | (41·5 to 58·2)†   | (12·6 to 25·7)†  |  |
| Mesothelioma                         | 53                                  | 35                                 | 11                  | 27·7  | -1·0   |  |
|                                      | (49 to 56)                          | (32 to 36)                         | (8 to 15)           | (21·6 to 32·5)†   | (-5·8 to 2·6)  |  |
| Hodgkin's lymphoma                   | 291                                 | 73                                 | 29                  | 10·2  | -6·8   |  |
|                                      | (264 to 322)                        | (66 to 82)                         | (21 to 39)          | (7·3 to 13·2)†  | (-9·3 to -4·1)†  |  |
| Non-Hodgkin lymphoma                 | 1670                                | 461                                | 147                 | 45·2  | 13·8   |  |
|                                      | (1545 to 1746)                      | (428 to 482)                       | (107 to 193)        | (38·0 to 49·0)†   | (8·1 to 16·8)†   |  |
| Multiple myeloma                     | 358                                 | 138                                | 70                  | 42·8  | 8·6  |  |
|                                      | (305 to 398)                        | (121 to 156)                       | (49 to 91)          | (36·8 to 49·4)†   | (4·1 to 13·7)†   |  |
| Leukaemia                            | 1675                                | 467                                | 214                 | 25·3  | 2·1  |  |
|                                      | (1511 to 1765)                      | (423 to 488)                       | (153 to 284)        | (18·7 to 32·2)†   | (-3·1 to 7·5)  |  |
| Acute lymphoid leukaemia             | 292                                 | 76                                 | 36                  | 31·1  | 16·6   |  |
|                                      | (256 to 310)                        | (66 to 80)                         | (25 to 49)          | (12·6 to 41·6)†   | (0·7 to 25·8)†   |  |
| Chronic lymphoid leukaemia           | 460                                 | 105                                | 57                  | 37·4  | 4·3  |  |
|                                      | (430 to 496)                        | (98 to 113)                        | (41 to 74)          | (31·6 to 44·6)†   | (0·0 to 9·5)†  |  |
| Acute myeloid leukaemia              | 160                                 | 103                                | 29                  | 32·8  | 8·8  |  |
|                                      | (142 to 169)                        | (91 to 108)                        | (20 to 39)          | (24·5 to 37·6)†   | (2·2 to 12·6)†   |  |
| Chronic myeloid leukaemia            | 92                                  | 32                                 | 12                  | 6.5   | -15·4  |  |
|                                      | (84 to 99)                          | (29 to 34)                         | (8 to 16)           | (1.9 to 11.0)†  | (-18·9 to -12·2)†  |  |
| Other leukaemia                      | 672                                 | 150                                | 81                  | 16·3  | -3·7   |  |
|                                      | (565 to 722)                        | (127 to 161)                       | (57 to 107)         | (8·5 to 25·5)†  | (-9·9 to 3·7)  |  |
| Other neoplasms                      | 2632                                | 750                                | 221                 | 51·8  | 21·7   |  |
|                                      | (2377 to 2720)                      | (682 to 772)                       | (160 to 292)        | (44·9 to 56·7)†   | (16·1 to 25·7)†  |  |
|                                      | (23// 10 2/20)                      | (002 10 / / 2)                     | (100 to 292)        |   | continues on next page)  |  |
|                                      |                                     |                                    |                     | (.usic (  |  |  |

1218

|   | Prevalence in thousands Incidence in thousands YLDs in thousands (95% UI) (95% UI) |                     |                        | % UI)   |  |
|---|--|---------------------|------------------------|---|--|
|   | 2016 counts  | 2016 counts         | 2016 counts            | Percentage change in<br>counts between<br>2006 and 2016 | Percentage change in<br>age-standardised<br>rates between<br>2006 and 2016 |
| (Continued from previous page)                                |  |                     |                        |   |  |
| Cardiovascular diseases                                       | 469 454  | 54 120              | 33 482                 | 29·4  | 1·0  |
|   | (462 582 to 474 872)   | (51 965 to 56 447)* | (24 477 to 43 376)     | (26·7 to 31·9)†   | (-1·1 to 2·9)  |
| Rheumatic heart disease                                       | 29 677   | 1196                | 1456                   | 17·3  | 3·4  |
|   | (26 737 to 32 927)   | (1095 to 1308)      | (931 to 2116)          | (13·9 to 20·6)†   | (0·4 to 6·4)†  |
| Ischaemic heart disease                                       | 153 533  | 20 731              | 6916                   | 29·3  | 0·5  |
|   | (145 992 to 160 779)   | (19 530 to 22 072)  | (4812 to 9385)         | (28·5 to 30·1)†   | (-0·1 to 1·1)  |
| Cerebrovascular disease                                       | 79 574   | 13 677              | 14 452                 | 33·5  | 2·7  |
|   | (77 057 to 82 118)   | (12 714 to 14 692)§ | (10 150 to 18 414)     | (27·3 to 39·2)†   | (-2·0 to 7·1)  |
| Ischaemic stroke  | 67 595   | 9556                | 11 802                 | 35·2  | 3·7  |
|   | (60 812 to 74 572)   | (8655 to 10 513)§   | (8246 to 15 151)       | (27·8 to 42·2)†   | (-2·1 to 9·0)  |
| Haemorrhagic stroke   | 15 310   | 4120                | 2650                   | 26·6  | -1·6   |
|   | (13 857 to 16 954)   | (3764 to 4508)§     | (1896 to 3381)         | (20·1 to 32·9)†   | (-6·6 to 3·4)  |
| Hypertensive heart disease                                    | 17 190<br>(14 948 to 19 774)   |                     | 1380<br>(959 to 1894)  | 31·6<br>(29·7 to 33·5)†                                 | 0·4<br>(-0·8 to 1·6)   |
| Cardiomyopathy and myocarditis                                | 6118   | 2483                | 559                    | 18-7  | -4·0   |
|   | (5779 to 6416)   | (2217 to 2784)*     | (384 to 786)           | (16-8 to 20-7)†   | (-5·4 to -2·6)†  |
| Myocarditis   | 1786   | 2483                | 133                    | 13·1  | -1·4   |
|   | (1607 to 1977)   | (2217 to 2784)      | (89 to 188)            | (11·1 to 15·1)†   | (-2·9 to 0·0)†   |
| Alcoholic cardiomyopathy                                      | 1165<br>(994 to 1359)  | <del></del>         | 97<br>(66 to 138)      | 20·6<br>(15·6 to 25·7)†                                 | -5·4<br>(-9·0 to -1·7)†  |
| Other cardiomyopathy  | 4005<br>(3534 to 4525)   |                     | 329<br>(226 to 462)    | 20·6<br>(18·3 to 22·9)†                                 | -4·5<br>(-6·1 to -2·9)†  |
| Atrial fibrillation and flutter                               | 46 311   | 3841                | 3614                   | 32·0  | 0·3  |
|   | (41 441 to 52 014)   | (3379 to 4388)      | (2439 to 5024)         | (30·9 to 33·0)†   | (-0·4 to 1·0)  |
| Peripheral vascular disease                                   | 120145   | 11 020              | 520                    | 25·5  | -5·9   |
|   | (105 640 to 137 704)   | (9557 to 12 778)    | (244 to 941)           | (23·8 to 27·3)†   | (-6·8 to -5·0)†  |
| Endocarditis  | 500  | 1172                | 40                     | 23·0  | -3·7   |
|   | (448 to 568)   | (1068 to 1280)      | (27 to 55)             | (20·5 to 25·6)†   | (-5·6 to -1·9)†  |
| Other cardiovascular and circulatory diseases                 | 87 122<br>(76 311 to 98 866)   |                     | 4546<br>(3102 to 6404) | 20·6†<br>(18·7 to 22·6)                                 | –2·2†<br>(–3·4 to −1·0)  |
| Chronic respiratory diseases                                  | 571 426  | 94 696              | 30 954                 | 24·0  | 3·0  |
|   | (560 139 to 582 621)   | (90 108 to 99 441)* | (25 068 to 37 362)     | (22·3 to 26·1)†   | (1·8 to 4·2)†  |
| Chronic obstructive pulmonary disease                         | 251 631  | 18721               | 16 288                 | 28·8  | 1·4  |
|   | (241 958 to 261 129)   | (18004 to 19456)    | (14 342 to 17 878)     | (26·2 to 31·4)†   | (-0·6 to 3·5)  |
| Pneumoconiosis  | 1111   | 99                  | 162                    | 32·0  | 1·5  |
|   | (1043 to 1184)   | (93 to 105)         | (111 to 224)           | (29·0 to 35·1)†   | (-0·8 to 3·9)  |
| Silicosis   | 421  | 44                  | 60                     | 31⋅8  | 1·0  |
|   | (380 to 464)   | (41 to 49)          | (41 to 84)             | (26⋅1 to 37⋅1)†   | (-3·2 to 4·8)  |
| Asbestosis  | 152  | 12                  | 23                     | 26·9  | -1·3   |
|   | (138 to 170)   | (11 to 13)          | (16 to 32)             | (24·3 to 29·6)†   | (-3·3 to 0·9)  |
| Coal workers pneumoconiosis                                   | 294  | 21                  | 42                     | 34·5  | 2·6  |
|   | (256 to 340)   | (19 to 24)          | (28 to 60)             | (27·0 to 42·4)†   | (-3·0 to 8·6)  |
| Other pneumoconiosis  | 243  | 21                  | 36                     | 32·5  | 2·8  |
|   | (210 to 277)   | (18 to 24)          | (24 to 50)             | (27·6 to 37·8)†   | (-1·0 to 7·0)  |
| Asthma  | 339 440  | 75 496              | 13 221                 | 17·2  | 3·6  |
|   | (319 582 to 360 796)   | (71 071 to 80 177)  | (8726 to 18 839)       | (16·0 to 18·4)†   | (2·5 to 4·6)†  |
| Interstitial lung disease and pulmonary sarcoidosis           | 3978   | 379                 | 416                    | 28·9  | 1·7  |
|   | (3632 to 4352)   | (348 to 412)        | (282 to 596)           | (26·7 to 31·2)†   | (0·3 to 3·1)†  |
| Other chronic respiratory diseases                            |  |                     | 866<br>(752 to 955)    | 49·7<br>(46·2 to 53·0)†                                 | 34·2<br>(31·1 to 37·3)†  |
| Cirrhosis and other chronic liver diseases                    | 45 783   | 1638                | 1574                   | 21·0  | 1·8  |
|   | (43 781 to 47 831)   | (1575 to 1708)      | (1094 to 2165)         | (19·4 to 22·6)†   | (0·5 to 3·0)†  |
| Cirrhosis and other chronic liver diseases due to hepatitis B | 12 482   | 457                 | 394                    | 26·6  | 2·9  |
|   | (11 611 to 13 474)   | (421 to 500)        | (274 to 545)           | (24·1 to 29·4)†   | (1·0 to 4·9)†  |
|   |  |                     |                        | (Table  | continues on next page)  |

|  | Prevalence in thousands<br>(95% UI) | Incidence in thousands<br>(95% UI) | YLDs in thousands (95% | 95% UI)   |  |  |
|--|-------------------------------------|------------------------------------|------------------------|---|--|--|
|  | 2016 counts                         | 2016 counts                        | 2016 counts            | Percentage change in<br>counts between<br>2006 and 2016 | Percentage change in<br>age-standardised<br>rates between<br>2006 and 2016 |  |
| (Continued from previous page)                                 |                                     |                                    |                        |   |  |  |
| Cirrhosis and other chronic liver diseases due to hepatitis C  | 10 903                              | 387                                | 314                    | 26·4  | 2·2  |  |
|  | (9925 to 11 984)                    | (353 to 426)                       | (215 to 433)           | (23·6 to 29·2)†   | (0·1 to 4·3)†  |  |
| Cirrhosis and other chronic liver diseases due to alcohol use  | 11 392                              | 404                                | 314                    | 25·8  | 0·2  |  |
|  | (10 521 to 12 386)                  | (373 to 439)                       | (220 to 431)           | (23·1 to 28·6)†   | (-1·7 to 2·4)  |  |
| Cirrhosis and other chronic liver diseases due to other causes | 11 007                              | 391                                | 552                    | 12·3  | 1·7  |  |
|  | (10 105 to 11 958)                  | (363 to 421)                       | (376 to 772)           | (10·0 to 14·6)†   | (-0·4 to 3·7)  |  |
| Digestive diseases   | 262 283                             | 211761                             | 7287                   | 27·4  | 5·9  |  |
|  | (257 495 to 266 222)                | (201555 to 223 065)*               | (5169 to 9878)         | (24·7 to 30·3)†   | (4·0 to 8·0)†  |  |
| Peptic ulcer disease   | 74335                               | 10329                              | 1364                   | 38·7  | 14·1   |  |
|  | (69108 to 80393)                    | (9391 to 11368)                    | (891 to 2024)          | (34·1 to 43·4)†   | (10·5 to 17·7)†  |  |
| Gastritis and duodenitis                                       | 123 619                             | 77140                              | 1672                   | 38·6  | 14·0   |  |
|  | (112 199 to 135 163)                | (70 074 to 85 452)                 | (1094 to 2419)         | (34·5 to 42·9)†   | (10·9 to 17·2)†  |  |
| Appendicitis   | 857                                 | 22 580                             | 263                    | 9·8   | 0·1  |  |
|  | (796 to 922)                        | (20 993 to 24 258)                 | (176 to 360)           | (6·5 to 13·2)†  | (-2·8 to 2·9)  |  |
| Paralytic ileus and intestinal obstruction                     | 170                                 | 4651                               | 54                     | 25·2  | 4·9  |  |
|  | (155 to 186)                        | (4265 to 5080)                     | (36 to 74)             | (23·1 to 27·2)†   | (3·6 to 6·3)†  |  |
| Inguinal, femoral, and abdominal hernia                        | 51 239                              | 36 240                             | 2152                   | 15·3  | -3·1   |  |
|  | (46 088 to 56 543)                  | (31 967 to 40 531)                 | (1471 to 2993)         | (12·9 to 17·6)†   | (-4·8 to -1·7)†  |  |
| Inflammatory bowel disease                                     | 6007                                | 3518                               | 863                    | 26·8  | 3·8  |  |
|  | (5622 to 6446)                      | (3275 to 3779)                     | (596 to 1185)          | (24·0 to 29·6)†   | (1·8 to 5·9)†  |  |
| Vascular intestinal disorders                                  | 104                                 | 583                                | 32                     | 25·7  | 0·2  |  |
|  | (93 to 115)                         | (527 to 644)                       | (21 to 43)             | (21·5 to 30·0)†   | (-3·3 to 3·5)  |  |
| Gallbladder and biliary diseases                               | 17 269                              | 51509                              | 231                    | 29·2  | 4·9  |  |
|  | (15 618 to 19 012)                  | (46 439 to 56 953)                 | (158 to 325)           | (25·4 to 32·7)†   | (2·4 to 7·4)†  |  |
| Pancreatitis   | 584                                 | 5210                               | 73                     | 29·3  | 5·8  |  |
|  | (532 to 639)                        | (4769 to 5703)                     | (49 to 102)            | (25·1 to 33·7)†   | (2·4 to 9·1)†  |  |
| Other digestive diseases                                       |                                     |                                    | 584<br>(413 to 784)    | 32·4<br>(29·4 to 35·6)†                                 | 10·1<br>(8·2 to 12·2)†   |  |
| Neurological disorders   | 2595647                             | 1183726                            | 69 426                 | 16·3  | 0·4  |  |
|  | (2542097 to 2651997)                | (1021730 to 1362193)               | (47 199 to 92 890)     | (14·5 to 18·3)†   | (-1·0 to 2·0)  |  |
| Alzheimer's disease and other dementias                        | 43 836                              | 7779                               | 6415                   | 38·2  | 0·7  |  |
|  | (37 756 to 51 028)                  | (6620 to 9135)                     | (4506 to 8491)         | (36·4 to 39·9)†   | (-0·3 to 1·6)  |  |
| Parkinson's disease  | 6063                                | 696                                | 706                    | 36·3  | 3·3  |  |
|  | (4972 to 7325)                      | (564 to 850)                       | (457 to 974)           | (33·6 to 38·6)†   | (1·6 to 4·8)†  |  |
| Epilepsy   | 23 962                              | 2761                               | 7547                   | 8.8   | -2·6   |  |
|  | (20 402 to 27 737)                  | (2308 to 3268)                     | (5111 to 10 458)       | (-2.1 to 22.0)  | (-12·3 to 9·2)   |  |
| Multiple sclerosis   | 2221                                | 69                                 | 584                    | 24·5  | 3·0  |  |
|  | (2034 to 2437)                      | (63 to 76)                         | (411 to 764)           | (21·9 to 26·9)†   | (0·8 to 5·1)†  |  |
| Motor neuron disease   | 331                                 | 58                                 | 70                     | 21·2  | 1·1  |  |
|  | (300 to 367)                        | (52 to 63)                         | (49 to 93)             | (19·5 to 23·1)†   | (0·1 to 2·1)†  |  |
| Migraine   | 1044772                             | 110 316                            | 45 122                 | 14·3  | 0·1  |  |
|  | (999535 to 1087969)                 | (105 270 to 115 834)               | (29 046 to 62 827)     | (13·7 to 14·9)†   | (-0·2 to 0·5)  |  |
| Tension-type headache  | 1890 670                            | 1 061 998                          | 7195                   | 15·4  | 0·4  |  |
|  | (1707 786 to 2097 762)              | (899 411 to 1241 310)              | (4615 to 10 500)       | (13·7 to 17·0)†   | (-0·4 to 1·4)  |  |
| Other neurological disorders                                   | 24                                  | 48                                 | 1786                   | 30·1  | 17·4   |  |
|  | (16 to 33)                          | (32 to 66)                         | (1212 to 2436)         | (18·7 to 43·7)†   | (7·4 to 30·2)†   |  |
| Mental and substance use disorders                             | 1111147                             | 410 091                            | 150 476                | 12·9  | -1·4   |  |
|  | (1095612 to 1128948)                | (385 617 to 437 586)*              | (109 498 to 194 542)   | (12·4 to 13·5)†   | (-1·8 to -1·0)†  |  |
| Schizophrenia  | 20 883                              | 1139                               | 13 414                 | 16·7  | -0·9   |  |
|  | (18 497 to 23 422)                  | (1006 to 1287)                     | (9859 to 16 714)       | (15·5 to 18·0)†   | (-1·7 to -0·2)†  |  |
| Alcohol use disorders  | 100 389                             | 50 432                             | 10 031                 | 9·7   | -4·8   |  |
|  | (89 592 to 111 659)                 | (44 249 to 56 797)                 | (6 883 to 13 787)      | (7·7 to 11·8)†  | (-6·7 to -3·1)†  |  |
| Drug use disorders   | 61 968                              | 7460                               | 14 607                 | 15·5  | 1·4  |  |
|  | (60 342 to 63 579)                  | (6810 to 8140)                     | (10 464 to 19 045)     | (13·7 to 17·3)†   | (-0·2 to 3·0)  |  |
|  |                                     |                                    |                        | (Table o  | continues on next page)  |  |

|   | Prevalence in thousands<br>(95% UI) | Incidence in thousands<br>(95% UI) | YLDs in thousands (95% | 6 UI)   |  |
|---|-------------------------------------|------------------------------------|------------------------|---|--|
|   | 2016 counts                         | 2016 counts                        | 2016 counts            | Percentage change in<br>counts between<br>2006 and 2016 | Percentage change in<br>age-standardised<br>rates between<br>2006 and 2016 |
| (Continued from previous page)                          |                                     |                                    |                        |   | <del></del> -  |
| Opioid use disorders                                    | 26 834                              | 2795                               | 11 132                 | 18·0  | 2·7  |
|   | (23 563 to 30 952)                  | (2443 to 3226)                     | (7725 to 14 577)       | (15·8 to 20·1)†   | (0·7 to 4·6)†  |
| Cocaine use disorders                                   | 5840                                | 347                                | 797                    | 11·8  | -1·4   |
|   | (5322 to 6473)                      | (304 to 391)                       | (501 to 1141)          | (10·0 to 13·6)†   | (-2·9 to 0·2)  |
| Amphetamine use disorders                               | 4955                                | 440                                | 658                    | 3·7   | -4·0   |
|   | (3693 to 6490)                      | (330 to 577)                       | (386 to 1038)          | (0·4 to 6·8)†   | (-7·3 to -0·9)†  |
| Cannabis use disorders                                  | 22 094                              | 3183                               | 647                    | 3·7   | -4·2   |
|   | (18 965 to 25 856)                  | (2706 to 3776)                     | (401 to 946)           | (1·2 to 6·0)†   | (-5·9 to -2·4)†  |
| Other drug use disorders                                | 3944                                | 695                                | 1373                   | 10·6  | -1·5   |
|   | (3537 to 4362)                      | (624 to 770)                       | (919 to 1912)          | (8·2 to 13·1)†  | (-3·6 to 0·7)  |
| Depressive disorders                                    | 268 172                             | 274 704                            | 44 208                 | 13·2  | -3·6   |
|   | (260 480 to 274 698)                | (251 855 to 300 436)               | (30 573 to 59 878)     | (12·2 to 14·4)†   | (-4·3 to -2·9)†  |
| Major depressive disorder                               | 167 836                             | 257768                             | 34 105                 | 11·2  | -4·9   |
|   | (153 908 to 183 754)                | (234546 to 284665)                 | (23 470 to 46 039)     | (10·1 to 12·3)†   | (-5·6 to -4·1)†  |
| Dysthymia   | 105 580                             | 16 935                             | 10 104                 | 20·5  | 1·0  |
|   | (92 588 to 120 440)                 | (14 981 to 19 313)                 | (6 861 to 14 612)      | (18·3 to 23·2)†   | (-0·5 to 2·7)  |
| Bipolar disorder  | 43 908                              | 3777                               | 8954                   | 14·9  | 0·8  |
|   | (38 383 to 50 196)                  | (3313 to 4331)                     | (5588 to 13 186)       | (13·8 to 16·0)†   | (0·2 to 1·4)†  |
| Anxiety disorders                                       | 274 615                             | 42 407                             | 26 417                 | 13·1  | -0·7   |
|   | (255 323 to 294 796)                | (39 560 to 45 513)                 | (18 440 to 35 634)     | (11·9 to 14·3)†   | (-1·7 to 0·2)  |
| Eating disorders  | 10 523                              | 5440                               | 2148                   | 17·3  | 9·1  |
|   | (9368 to 11 716)                    | (4039 to 7186)                     | (1386 to 3091)         | (15·5 to 19·0)†   | (7·9 to 10·4)†   |
| Anorexia nervosa  | 2606                                | 897                                | 556                    | 12·2  | 6·2  |
|   | (1932 to 3450)                      | (665 to 1183)                      | (338 to 830)           | (9·7 to 14·7)†  | (4·0 to 8·4)†  |
| Bulimia nervosa   | 7559                                | 4543                               | 1592                   | 19·2  | 10·2   |
|   | (5765 to 9931)                      | (3169 to 6256)                     | (972 to 2392)          | (16·9 to 21·2)†   | (8·7 to 11·7)†   |
| Autistic spectrum disorders                             | 62 174                              | 450                                | 9026                   | 11·4  | 0·3  |
|   | (59 625 to 64 557)                  | (307 to 624)                       | (6119 to 12 681)       | (10·8 to 12·0)†   | (-0·2 to 0·8)  |
| Autism  | 18302                               | 51                                 | 4649                   | 11·3  | -0·1   |
|   | (15766 to 21177)                    | (26 to 86)                         | (2977 to 6699)         | (10·3 to 12·3)†   | (-0·9 to 0·8)  |
| Asperger syndrome and other autistic spectrum disorders | 43 798                              | 399                                | 4377                   | 11·5  | 0.6  |
|   | (36 425 to 52 403)                  | (258 to 572)                       | (2864 to 6393)         | (10·9 to 12·1)†   | (0.2 to 1.1)†  |
| Attention-deficit or hyperactivity disorder             | 62 624                              | 2872                               | 755                    | 6·1   | -0·5   |
|   | (57 564 to 68 596)                  | (2562 to 3294)                     | (452 to 1197)          | (5·0 to 7·1)†   | (-1·4 to 0·4)  |
| Conduct disorder  | 49 005                              | 16 887                             | 5947                   | 2·2   | 2·3  |
|   | (40 946 to 57 034)                  | (13 566 to 20 196)                 | (3702 to 8 998)        | (0·9 to 3·4)†   | (1·1 to 3·4)†  |
| Idiopathic developmental intellectual disability        | 114797<br>(69 506 to 161 353)       |                                    | 4611<br>(2202 to 7932) | 2·5<br>(-0·9 to 4·6)                                    | -6·9<br>(-10·0 to -4·9)†   |
| Other mental and substance use disorders                | 139 505                             | 4523                               | 10 357                 | 17·8  | 0·1  |
|   | (122 047 to 160 430)                | (4004 to 5122)                     | (7059 to 14 807)       | (17·2 to 18·5)†   | (-0·4 to 0·5)  |
| Diabetes, urogenital, blood, and endocrine diseases     | 2 927 330                           | 811 323                            | 62 287                 | 21·1  | -0·3   |
|   | (2 909 185 to 2 949 337)            | (769 165 to 854 588)*              | (44 312 to 84 848)     | (19·7 to 22·6)†   | (-1·4 to 0·8)  |
| Diabetes mellitus                                       | 383 453                             | 20 828                             | 28 584                 | 23·6  | -1·2   |
|   | (352 588 to 414 576)                | (19 160 to 22 734)                 | (19 534 to 39 575)     | (20·9 to 26·5)†   | (-3·3 to 1·2)  |
| Acute glomerulonephritis                                | 104                                 | 1530                               | 5                      | 4·5   | -10·6  |
|   | (90 to 117)                         | (1357 to 1729)                     | (3 to 8)               | (2·4 to 6·8)†   | (-12·1 to -9·1)†   |
| Chronic kidney disease                                  | 275 930                             | 21329                              | 8772                   | 30·4  | 3·8  |
|   | (252 442 to 300 414)                | (19100 to 23599)                   | (6600 to 11 104)       | (28·2 to 32·7)†   | (2·2 to 5·3)†  |
| Chronic kidney disease due to diabetes mellitus         | 115 356                             | 8979                               | 3695                   | 33·4  | 4·8  |
|   | (101 848 to 130 636)                | (7742 to 10 377)                   | (2768 to 4722)         | (30·7 to 36·0)†   | (3·1 to 6·7)†  |
| Chronic kidney disease due to hypertension              | 50 097                              | 3626                               | 1680                   | 36·6  | 4·8  |
|   | (44 151 to 55 693)                  | (3131 to 4163)                     | (1200 to 2159)         | (33·4 to 40·3)†   | (2·6 to 7·3)†  |
| Chronic kidney disease due to glomerulonephritis        | 49 615                              | 3893                               | 1479                   | 20·6  | -0·4   |
|   | (43 695 to 55 597)                  | (3261 to 4529)                     | (1093 to 1927)         | (17·6 to 23·8)†   | (-2·6 to 2·0)  |
|   |                                     |                                    |                        | (Table o  | continues on next page)  |

|   | Prevalence in thousands<br>(95% UI) | Incidence in thousands<br>(95% UI) | YLDs in thousands (95% | % UI)   |   |  |
|---|-------------------------------------|------------------------------------|------------------------|---|---|--|
|   | 2016 counts                         | 2016 counts                        | 2016 counts            | Percentage change in<br>counts between<br>2006 and 2016 | Percentage change i<br>age-standardised<br>rates between<br>2006 and 2016 |  |
| Continued from previous page)                       |                                     |                                    |                        |   |   |  |
| Chronic kidney disease due to other causes          | 60 862                              | 4831                               | 1918                   | 28·0  | 4·0   |  |
|   | (52 600 to 69 124)                  | (4135 to 5526)                     | (1411 to 2502)         | (25·3 to 30·7)†   | (2·0 to 6·0)†   |  |
| Urinary diseases and male infertility               | 146 155                             | 449 242                            | 4140                   | 25·6  | −1·4  |  |
|   | (135 457 to 155 774)                | (412 808 to 488 929)*              | (2727 to 5875)         | (24·3 to 27·0)†   | (−2·2 to −0·5)†   |  |
| Interstitial nephritis and urinary tract infections | 6913                                | 360 816                            | 228                    | 14·1  | 1·0   |  |
|   | (6201 to 7660)                      | (325 242 to 399 931)               | (142 to 345)           | (12·0 to 16·1)†   | (-0·5 to 2·4)   |  |
| Urolithiasis  | 2839                                | 75 218                             | 208                    | 21·5  | 0·3   |  |
|   | (2556 to 3162)                      | (67 725 to 83 689)                 | (140 to 286)           | (18·6 to 24·4)†   | (−1·9 to 2·4)   |  |
| Benign prostatic hyperplasia                        | 103 655                             | 13 208                             | 3384                   | 28·9  | -1·3  |  |
|   | (91 930 to 115 236)                 | (11 393 to 15 199)                 | (2178 to 4835)         | (27·5 to 30·3)†   | (-2·2 to -0·3)†   |  |
| Male infertility                                    | 28 044<br>(22 703 to 35 076)        |                                    | 165<br>(66 to 327)     | 19·3<br>(15·7 to 22·6)†                                 | 7·9<br>(4·9 to 10·6)†   |  |
| Other urinary diseases                              | <del></del>                         |                                    | 155<br>(103 to 216)    | -3·3<br>(-4·9 to -1·7)†                                 | -16·4<br>(-17·5 to -15·3)†  |  |
| Gynaecological diseases                             | 837 557                             | 300 826                            | 10 195                 | 11·9  | -2·2  |  |
|   | (822 589 to 852 391)                | (284 093 to 317 864)*              | (6918 to 14 656)       | (10·6 to 13·4)†   | (-3·3 to -1·1)†   |  |
| Uterine fibroids                                    | 91 012                              | 9394                               | 1375                   | 19·0  | 0·2   |  |
|   | (82 090 to 100 488)                 | (8303 to 10 601)                   | (812 to 2218)          | (17·9 to 20·1)†   | (-0·5 to 1·0)   |  |
| Polycystic ovarian syndrome                         | 10 642                              | 7651                               | 94                     | 7·8   | -2·1  |  |
|   | (8653 to 12 885)                    | (5518 to 10 179)                   | (43 to 173)            | (6·4 to 9·4)†   | (-3·4 to -0·7)†   |  |
| Female infertility                                  | 31 477<br>(19 472 to 49 304)        |                                    | 180<br>(66 to 399)     | 38·5<br>(29·4 to 49·5)†                                 | 25·3<br>(17·7 to 34·8)†   |  |
| Endometriosis                                       | 3554                                | 9262                               | 332                    | 7·8   | -3·9  |  |
|   | (3197 to 3935)                      | (7894 to 10 960)                   | (224 to 459)           | (5·2 to 10·7)†  | (-6·2 to -1·5)†   |  |
| Genital prolapse                                    | 250 418                             | 16 608                             | 778                    | 14·8  | -9·4  |  |
|   | (222 236 to 278 690)                | (14 433 to 19 185)                 | (382 to 1409)          | (13·7 to 15·9)†   | (-10·2 to -8·6)†  |  |
| Premenstrual syndrome                               | 454 296                             | 162 435                            | 3791                   | 9·2   | -2·0  |  |
|   | (432 912 to 474 453)                | (153 441 to 171 301)               | (2344 to 5813)         | (7·7 to 10·6)†  | (-3·3 to -0·8)†   |  |
| Other gynaecological diseases                       | 104 692                             | 95 475                             | 3645                   | 11·2  | -2·4  |  |
|   | (93 190 to 116 476)                 | (82 017 to 109 553)                | (2430 to 5090)         | (8·8 to 14·2)†  | (-4·5 to 0·3)   |  |
| Haemoglobinopathies and haemolytic anaemias         | 1804470<br>(1782496 to 1828051)     |                                    | 6572<br>(4372 to 9566) | 12·8<br>(10·9 to 14·9)†                                 | 1⋅8<br>(0⋅1 to 3⋅7)†  |  |
| Thalassaemias                                       | 366<br>(343 to 394)                 | ··                                 | 23<br>(15 to 34)       | -4·3<br>(-8·1 to -0·4)†                                 | -8·5<br>(-12·2 to -4·8)†  |  |
| Thalassaemias trait                                 | 287 107<br>(276 495 to 298 645)     |                                    | 3280<br>(2157 to 4824) | 10·9<br>(8·0 to 13·9)†                                  | -0·6<br>(-3·1 to 2·0)   |  |
| Sickle cell disorders                               | 3888<br>(3572 to 4470)              |                                    | 317<br>(222 to 441)    | 21·4<br>(17·1 to 26·0)†                                 | 15·6<br>(11·5 to 19·9)†   |  |
| Sickle cell trait                                   | 461 124<br>(418 742 to 516 943)     | ··                                 | 1555<br>(1014 to 2283) | 16·8<br>(14·8 to 18·8)†                                 | 7·3<br>(5·4 to 9·1)†  |  |
| G6PD deficiency                                     | 331 513<br>(319 093 to 346 326)     |                                    | 26<br>(18 to 36)       | 14·5<br>(11·5 to 17·6)†                                 | 3·1<br>(0·4 to 5·9)†  |  |
| G6PD trait  | 865 927<br>(851 718 to 882 248)     |                                    | 1<br>(0 to 1)          | 17·6<br>(14·9 to 20·7)†                                 | 4·9<br>(2·6 to 7·5)†  |  |
| Other haemoglobinopathies and haemolytic anaemias   | 61 625<br>(59 671 to 63 634)        |                                    | 1370<br>(912 to 1967)  | 11·6<br>(9·4 to 14·3)†                                  | -0·7<br>(-2·5 to 1·5)   |  |
| Endocrine, metabolic, blood, and immune disorders   | 127 493                             | 17 569                             | 4020                   | 19·1  | -0.5  |  |
|   | (119 899 to 135 715)                | (15 815 to 19 457)                 | (2721 to 5537)         | (17·4 to 20·8)†   | (-1.5 to 0.6)   |  |
| Musculoskeletal disorders                           | 1270 630                            | 652 005                            | 137 832                | 19·9  | -1·2  |  |
|   | (1248 968 to 1294 805)              | (591 746 to 719 811)               | (100 146 to 179 438)   | (18·7 to 21·0)†   | (-1·9 to -0·5)†   |  |
| Rheumatoid arthritis                                | 21 337                              | 1174                               | 4989                   | 28·8  | 3·7   |  |
|   | (19 466 to 23 612)                  | (1066 to 1298)                     | (3427 to 6604)         | (26·7 to 31·0)†   | (2·1 to 5·2)†   |  |
| Osteoarthritis                                      | 301 567                             | 14696                              | 16 283                 | 31·5  | 2·4   |  |
|   | (285 064 to 318 844)                | (13728 to 15682)                   | (11 486 to 22 047)     | (30·7 to 32·2)†   | (1·9 to 3·0)†   |  |
|   |                                     |                                    |                        | (Table o  | continues on next pag   |  |

|                                       | Prevalence in thousands<br>(95% UI)   | Incidence in thousands<br>(95% UI)        | YLDs in thousands (95%          | 5% UI)  |   |  |
|---------------------------------------|---------------------------------------|---|---------------------------------|---|---|--|
|                                       | 2016 counts                           | 2016 counts 2016 counts 2016              |                                 | Percentage change in<br>counts between<br>2006 and 2016 | Percentage change<br>age-standardised<br>rates between<br>2006 and 2016 |  |
| ntinued from previous page)           |                                       |   |                                 |   |   |  |
| Low back and neck pain                | 748 081                               | 313 434                                   | 86584                           | 19-3  | -1.3  |  |
|                                       | (721756 to 766729)                    | (281 503 to 347 952)                      | (61335 to 113 628)              | (17·7 to 20·7)†   | (-2·4 to -0·5)†   |  |
| Low back pain                         | 511 048<br>(457 208 to 572 056)       | 250 277<br>(220 585 to 283 681)           | 57 648<br>(40 820 to 75 877)    | 18·0<br>(16·0 to 20·1)†                                 | -2·0<br>(-3·6 to -0·9)†   |  |
| Neck pain                             | 290 524                               | 63157                                     | 28 936                          | 21.9  | 0.1   |  |
|                                       | (254 815 to 332 009)                  | (55 205 to 74 075)                        | (19578 to 40543)                | (19·9 to 24·0)†   | (-1·3 to 1·4)   |  |
| Gout                                  | 33 977                                | 6435                                      | 1071                            | 26.2  | -0.1  |  |
|                                       | (30 617 to 37 923)                    | (5666 to 7248)                            | (742 to 1455)                   | (24·3 to 27·9)†   | (-1·3 to 1·1)   |  |
| Other musculoskeletal disorders       | 337 859<br>(289 444 to 390 647)       | 316 267<br>(266 448 to 375 370)           | 28 904<br>(19 554 to 40 812)    | 14·4<br>(11·5 to 17·2)†                                 | -3·5<br>(-5·7 to -1·6)†   |  |
| other non-communicable diseases       | 5 292 032<br>(5 257 502 to 5 326 591) | 14 922 120<br>(14 136 832 to 15 793 314)* | 150 066<br>(102 792 to 212 136) | 16·7<br>(16·0 to 17·2)†                                 | -0·6<br>(-1·0 to -0·2)†   |  |
| Congenital anomalies                  | 82 890                                |   | 9723                            | 9.1   | -1.5  |  |
|                                       | (78 027 to 87 071)                    |   | (6979 to 12887)                 | (7·5 to 10·6)†  | (−3·0 to −0·2)†   |  |
| Neural tube defects                   | 5782                                  |   | 1723                            | 14.6  | 3.0   |  |
| 6 9 11 1                              | (5232 to 6393)                        |   | (1220 to 2299)                  | (12·1 to 17·4)†   | (0.8 to 5.6)†   |  |
| Congenital heart anomalies            | 15 377<br>(13 712 to 17 128)          |   | 755<br>(332 to 1284)            | 8·5<br>(6·3 to 10·4)†                                   | -0·9<br>(-2·9 to 0·8)   |  |
| Orofacial clefts                      | 3590                                  |   | 46                              | 3.5   | -7·3  |  |
|                                       | (3230 to 3967)                        |   | (30 to 67)                      | (0·7 to 6·3)†   | (-9·8 to -4·8)†   |  |
| Down's syndrome                       | 2031                                  |   | 185                             | 8-3   | -1.1  |  |
|                                       | (1776 to 2314)                        |   | (124 to 258)                    | (5·9 to 10·7)†  | (-3·4 to 1·1)   |  |
| Turner syndrome                       | 2719                                  |   | 47                              | 6.9   | -1.0  |  |
| an ci                                 | (2378 to 3089)                        |   | (22 to 76)                      | (3·2 to 10·4)†  | (-4·3 to 2·1)   |  |
| Klinefelter syndrome                  | 3043<br>(2641 to 3482)                |   | 17<br>(8 to 32)                 | 9·0<br>(6·2 to 11·7)†                                   | 0·0<br>(-2·5 to 2·5)  |  |
| Other chromosomal abnormalities       | 4310                                  |   | 494                             | 4-3   | 1.5   |  |
| other emornosoma asnormantes          | (3734 to 4977)                        |   | (345 to 665)                    | (2·2 to 6·4)†   | (-0.6 to 3.6)   |  |
| Congenital musculoskeletal and limb   | 10 812                                |   | 1536                            | 13.2  | -0.1  |  |
| anomalies                             | (9 960 to 11 711)                     |   | (1056 to 2113)                  | (11·1 to 15·2)†   | (-1·9 to 1·7)   |  |
| Urogenital congenital anomalies       | 7172                                  |   | 189                             | 1.8   | -3.5  |  |
| St. 11 11 11                          | (6493 to 7894)                        |   | (112 to 298)                    | (0·1 to 3·1)†   | (-4·8 to -2·4)†   |  |
| Digestive congenital anomalies        | 9711<br>(8741 to 10731)               |   | 427<br>(280 to 610)             | 9·0<br>(6·1 to 11·9)†                                   | -3·2<br>(-5·8 to -0·6)†   |  |
| Other congenital anomalies            | 34 984                                |   | 4302                            | 6.8   | -3.9  |  |
| g                                     | (24584 to 49 402)                     |   | (2844 to 6310)                  | (4·4 to 9·6)†   | (-6·1 to -1·4)†   |  |
| Skin and subcutaneous diseases        | 2 2 6 6 3 1 5                         | 5 074 605                                 | 54 635                          | 10.7  | 1.2   |  |
|                                       | (2 242 994 to 2 285 332)              | (4838566 to 5335844)                      | (36 830 to 79 320)              | (10·2 to 11·3)†   | (0·9 to 1·5)†   |  |
| Dermatitis                            | 306 359                               | 430376                                    | 11 210                          | 11.6  | 1.1   |  |
|                                       | (290 041 to 324 193)                  | (398 274 to 462 932)                      | (6714 to 18218)                 | (10⋅8 to 12⋅4)†   | (0·3 to 1·8)†   |  |
| Psoriasis                             | 65 135<br>(62 708 to 67 812)          | 8170<br>(7861 to 8478)                    | 5643<br>(4040 to 7377)          | 21·7<br>(20·8 to 22·6)†                                 | 4·2<br>(3·6 to 5·0)†  |  |
| Cellulitis                            | 3018                                  | 61333                                     | 170                             | 14.0  | -0.5  |  |
| cenomers                              | (2842 to 3210)                        | (58 280 to 64 556)                        | (112 to 244)                    | (12·2 to 16·0)†   | (-1·9 to 1·0)   |  |
| Pyoderma                              | 21 020                                | 474 384                                   | 117                             | 22.8  | 5-2   |  |
|                                       | (20 491 to 21 564)                    | (461 024 to 488 662)                      | (47 to 243)                     | (21·9 to 23·6)†   | (4·4 to 5·8)†   |  |
| Scabies                               | 146785                                | 454 671                                   | 3788                            | 3.2   | -5·4  |  |
| Europal alder disease                 | (127773 to 170 009)                   | (392 690 to 529 184)                      | (2104 to 6029)                  | (1·8 to 4·6)†   | (-6·2 to -4·8)†   |  |
| Fungal skin diseases                  | 626700<br>(568967 to 690267)          | 2 098 743<br>(1 884 346 to 2 337 325)     | 3509<br>(1403 to 7271)          | 18·0<br>(17·0 to 19·1)†                                 | 2·5<br>(2·2 to 2·9)†  |  |
| Viral skin diseases                   | 193171                                | 276755                                    | 5915                            | 9.0   | -0.1  |  |
| · · · · · · · · · · · · · · · · · · · | (184773 to 201619)                    | (263 471 to 290 018)                      | (3674 to 8828)                  | (8·5 to 9·5)†   | (-0·5 to 0·2)   |  |
|                                       |                                       |   | 15836                           |   | 2.1   |  |
| Acne vulgaris                         | 614771                                | 429 822                                   | 15 030                          | 5⋅1   | 7.1   |  |

|  | Prevalence in thousands<br>(95% UI)   | Incidence in thousands<br>(95% UI) | YLDs in thousands (95        | 15% UI)   |  |  |
|--|---------------------------------------|------------------------------------|------------------------------|---|--|--|
|  | 2016 counts                           | 2016 counts                        | 2016 counts                  | Percentage change in<br>counts between<br>2006 and 2016 | Percentage change in<br>age-standardised<br>rates between<br>2006 and 2016 |  |
| (Continued from previous page)         |                                       |                                    |                              |   |  |  |
| Alopecia areata                        | 15 416                                | 27 247                             | 504                          | 12·8  | –1·3   |  |
|  | (14 906 to 15 948)                    | (26 347 to 28 203)                 | (323 to 760)                 | (11·8 to 13·9)†   | (–2·2 to –0·5)†  |  |
| Pruritus                               | 66 780                                | 53 046                             | 709                          | 18·2  | 1·3  |  |
|  | (59 262 to 74 868)                    | (47 751 to 59 503)                 | (330 to 1299)                | (16·7 to 19·8)†   | (0·8 to 1·8)†  |  |
| Urticaria                              | 67 060                                | 119 403                            | 4030                         | 9·4   | -0·3   |  |
|  | (59 299 to 77 018)                    | (105 497 to 135 993)               | (2576 to 5745)               | (8·3 to 10·5)†  | (-0·8 to 0·3)  |  |
| Decubitus ulcer                        | 1836                                  | 6722                               | 290                          | 27·0  | -0·8   |  |
|  | (1660 to 2017)                        | (6040 to 7456)                     | (203 to 388)                 | (24·2 to 29·6)†   | (-2·8 to 1·0)  |  |
| Other skin and subcutaneous diseases   | 532790                                | 633 932                            | 2913                         | 25·3  | 4·5  |  |
|  | (519 540 to 545725)                   | (616 730 to 651 838)               | (1409 to 5325)               | (24·8 to 25·7)†   | (4·3 to 4·7)†  |  |
| Sense organ diseases                   | 1843201                               | 708 004                            | 66 702                       | 21·7  | -1·9   |  |
|  | (1825393 to 1861436)                  | (667 844 to 753 886)*              | (46 534 to 92 392)           | (20·7 to 22·5)†   | (-2·6 to -1·3)†  |  |
| Glaucoma                               | 4761<br>(3973 to 5573)                |                                    | 461<br>(311 to 642)          | 35·7<br>(33·7 to 38·0)†                                 | 2·1<br>(0·7 to 3·6)†   |  |
| Cataract                               | 83 628<br>(73 800 to 93 905)          |                                    | 5789<br>(4135 to 7915)       | 31·0<br>(29·4 to 32·6)†                                 | 0·0<br>(-1·2 to 1·1)   |  |
| Macular degeneration                   | 6147<br>(5111 to 7401)                |                                    | 409<br>(278 to 556)          | 37·5<br>(34·7 to 40·4)†                                 | 2·7<br>(0·7 to 4·7)†   |  |
| Refraction and accommodation disorders | 854299<br>(822109 to 885545)          |                                    | 14 972<br>(9 341 to 23 362)  | 14·9<br>(13·7 to 15·9)†                                 | -4·9<br>(-5·8 to -4·3)†  |  |
| Age-related and other hearing loss     | 1 271 675<br>(1 210 237 to 1 337 731) |                                    | 36 288<br>(25 342 to 50 894) | 22·3<br>(20·4 to 24·0)†                                 | -1·7<br>(-2·9 to -0·6)†  |  |
| Other vision loss                      | 29 249<br>(25 873 to 32 927)          |                                    | 2241<br>(1578 to 3016)       | 26·1<br>(23·9 to 28·1)†                                 | 0·7<br>(-0·8 to 2·0)   |  |
| Other sense organ diseases             | 210 697                               | 708 004                            | 6542                         | 23·8  | 0·9  |  |
|  | (195 303 to 225 565)                  | (667 844 to 753 886)               | (4132 to 9828)               | (23·1 to 24·4)†   | (0·6 to 1·3)†  |  |
| Oral disorders                         | 3 583 600                             | 9 139 511                          | 19 006                       | 22·2†   | -0·2   |  |
|  | (3 475 812 to 3 657 885)              | (8 388 756 to 9 926 992)*          | (11 587 to 29 630)           | (21·2 to 23·3)  | (-0·7 to 0·2)  |  |
| Caries of deciduous teeth              | 486 095                               | 1762 264                           | 127                          | 6·8   | 0·2  |  |
|  | (398 110 to 573 474)                  | (1 264 051 to 2 391 119)           | (56 to 249)                  | (4·5 to 8·5)†   | (-1·9 to 1·8)  |  |
| Caries of permanent teeth              | 2 435 850                             | 7 2 6 3 9 9 2                      | 1708                         | 8·7   | -4·2   |  |
|  | (2 288 064 to 2 586 461)              | (6 7 1 5 1 0 7 to 7 8 3 5 4 5 8)   | (760 to 3325)                | (8·0 to 9·4)†   | (-4·8 to -3·6)†  |  |
| Periodontal disease                    | 750 847                               | 89 840                             | 4898                         | 25·8  | 2·3  |  |
|  | (633 975 to 874 077)                  | (74 128 to 106 716)                | (1947 to 10 209)             | (24·7 to 26·8)†   | (1·8 to 2·9)†  |  |
| Edentulism and severe tooth loss       | 302 342                               | 23 414                             | 8338                         | 27·2  | -0·9   |  |
|  | (263 801 to 339 035)                  | (19 894 to 27 222)                 | (5467 to 11760)              | (26·0 to 28·4)†   | (-1·6 to -0·3)†  |  |
| Other oral disorders                   | 134457<br>(128968 to 140248)          |                                    | 3935<br>(2427 to 5908)       | 15·2<br>(14·6 to 15·8)†                                 | 0·0<br>(-0·3 to 0·3)   |  |
| njuries                                | 1492784                               | 619 651                            | 55 358                       | 22·1  | 2·0  |  |
|  | (1413602 to 1584568)                  | (592 467 to 648 150)*              | (37 181 to 78 689)           | (21·0 to 23·2)†   | (1·2 to 2·6)†  |  |
| Transport injuries                     | 241 194                               | 75 419                             | 12 345                       | 25·6  | 4·1  |  |
|  | (225 137 to 258 446)                  | (68 548 to 82 688)                 | (8227 to 17 658)             | (24·5 to 26·6)†   | (3·3 to 4·8)†  |  |
| Road injuries                          | 194515                                | 65 536                             | 9983                         | 28·1  | 5·5  |  |
|  | (182106 to 208390)                    | (58 946 to 72 433)                 | (6650 to 14255)              | (27·2 to 29·0)†   | (4·9 to 6·1)†  |  |
| Pedestrian road injuries               | 43 124                                | 11 342                             | 2261                         | 28·7  | 5·8  |  |
|  | (38 450 to 48 872)                    | (9709 to 13 303)                   | (1511 to 3222)               | (27·1 to 30·1)†   | (4·9 to 6·7)†  |  |
| Cyclist road injuries                  | 38 983                                | 15 288                             | 1873                         | 31·0  | 8·1  |  |
|  | (33 088 to 45 660)                    | (12 715 to 17 993)                 | (1238 to 2710)               | (30·1 to 31·8)†   | (7·5 to 8·6)†  |  |
| Motorcyclist road injuries             | 46 084                                | 11346                              | 2336                         | 29·5  | 7·3  |  |
|  | (39 635 to 55 732)                    | (9534 to 13518)                    | (1555 to 3342)               | (28·3 to 30·6)†   | (6·5 to 8·0)†  |  |
| Motor vehicle road injuries            | 51784                                 | 20 993                             | 2821                         | 20·9  | -1·0   |  |
|  | (43776 to 59354)                      | (18 156 to 23 790)                 | (1895 to 3991)               | (20·0 to 21·8)†   | (-1·8 to -0·2)†  |  |
| Other road injuries                    | 14 539                                | 6566                               | 693                          | 48·2  | 22·9   |  |
|  | (12 463 to 17 017)                    | (5217 to 8267)                     | (457 to 1014)                | (46·5 to 49·7)†   | (21·9 to 23·8)†  |  |
|  |                                       |                                    | ,<br>                        |   | continues on next pag  |  |

|   | Prevalence in thousands<br>(95% UI) | Incidence in thousands<br>(95% UI) | YLDs in thousands (95 | YLDs in thousands (95% UI)                              |   |  |
|---|-------------------------------------|------------------------------------|-----------------------|---|---|--|
|   | 2016 counts                         | 2016 counts                        | 2016 counts           | Percentage change in<br>counts between<br>2006 and 2016 | Percentage change<br>age-standardised<br>rates between<br>2006 and 2016 |  |
| ontinued from previous page)                    |                                     |                                    |                       | <del> </del>  |   |  |
| Other transport injuries                        | 46 680                              | 9884                               | 2362                  | 15·8  | -1·5  |  |
|   | (39 471 to 54 858)                  | (8552 to 11 480)                   | (1595 to 3372)        | (14·2 to 17·5)†   | (-2·8 to -0·3)†   |  |
| Unintentional injuries                          | 1127878                             | 510 685                            | 37 696                | 22·9  | 2·3   |  |
|   | (1053751 to 1211481)                | (484 967 to 539 046)               | (25 530 to 53 091)    | (21·8 to 23·8)†   | (1·5 to 2·9)†   |  |
| Falls   | 474 230                             | 208 272                            | 18 946                | 26·7  | 3·4   |  |
|   | (419 318 to 528 012)                | (189 203 to 229 948)               | (13 288 to 26 043)    | (25·8 to 27·6)†   | (2·6 to 4·1)†   |  |
| Drowning  | 4684                                | 846                                | 233                   | 4·9   | -12·3   |  |
|   | (4129 to 5324)                      | (763 to 938)                       | (153 to 336)          | (2·9 to 6·9)†   | (-13·7 to -11·0)†   |  |
| Fire, heat, and hot substances                  | 102 124                             | 10 997                             | 2455                  | 18·6†   | 1·0   |  |
|   | (87 477 to 121 846)                 | (9148 to 12 675)                   | (1601 to 3666)        | (17·0 to 19·9)  | (-0·1 to 1·8)   |  |
| Poisonings                                      | 3526                                | 4697                               | 298                   | 25·8  | 8·9   |  |
|   | (2984 to 4133)                      | (3858 to 5639)                     | (192 to 437)          | (24·5 to 27·2)†   | (7·8 to 10·1)†  |  |
| Exposure to mechanical forces                   | 197786                              | 67 906                             | 4412                  | 24·4  | 3·9   |  |
|   | (168555 to 241945)                  | (59 032 to 76 818)                 | (2854 to 6440)        | (23·2 to 25·5)†   | (3·2 to 4·5)†   |  |
| Unintentional firearm injuries                  | 7091                                | 1429                               | 228                   | 23·5†   | 4·0   |  |
|   | (5867 to 8629)                      | (1052 to 1893)                     | (146 to 341)          | (22·3 to 24·4)  | (3·3 to 4·5)†   |  |
| Unintentional suffocation                       | 9395                                | 1804                               | 282                   | 11·8  | -2·8  |  |
|   | (7248 to 12 049)                    | (1347 to 2370)                     | (174 to 438)          | (10·3 to 13·5)†   | (-3·7 to -1·8)†   |  |
| Other exposure to mechanical forces             | 181300                              | 64 673                             | 3 901                 | 25·5  | 4·5   |  |
|   | (153213 to 224295)                  | (56 323 to 73 039)                 | (2 536 to 5 696)      | (24·2 to 26·6)†   | (3·7 to 5·1)†   |  |
| Adverse effects of medical treatment            | 2924                                | 38 245                             | 390                   | 11·8  | -4·4  |  |
|   | (2328 to 3567)                      | (34 405 to 42 385)                 | (246 to 580)          | (10·2 to 13·5)†   | (-6·0 to -2·8)†   |  |
| Animal contact                                  | 53 654                              | 65 550                             | 1667                  | 11·0  | -4·0  |  |
|   | (47 673 to 61 282)                  | (56 597 to 74 579)                 | (1126 to 2315)        | (9·7 to 12·2)†  | (-4·9 to -3·2)†   |  |
| Venomous animal contact                         | 24759                               | 31 691                             | 1204                  | 11·7  | -2·4  |  |
|   | (20818 to 29310)                    | (25 886 to 38 600)                 | (813 to 1684)         | (10·4 to 13·1)†   | (-3·5 to -1·3)†   |  |
| Non-venomous animal contact                     | 28 894                              | 33 859                             | 463                   | 9·1   | -7·9  |  |
|   | (24 541 to 34 730)                  | (27 953 to 40 468)                 | (303 to 708)          | (7·2 to 10·8)†  | (-9·4 to -6·7)†   |  |
| Foreign body                                    | 54797                               | 35 172                             | 2040                  | 16·6  | 0·8   |  |
|   | (45 419 to 63 613)                  | (30 752 to 40 749)                 | (1308 to 3022)        | (14·9 to 18·5)†   | (-0·4 to 2·1)   |  |
| Pulmonary aspiration and foreign body in airway | 26 682                              | 10 801                             | 1124                  | 12·4  | -2·1  |  |
|   | (20 450 to 35 018)                  | (9 348 to 12 717)                  | (719 to 1683)         | (10·8 to 14·1)†   | (-3·3 to -0·9)†   |  |
| Foreign body in eyes                            | 3168                                | 15 443                             | 186                   | 26·8  | 8·2   |  |
|   | (1880 to 4640)                      | (11 951 to 20 505)                 | (100 to 310)          | (24·1 to 30·1)†   | (6·3 to 10·3)†  |  |
| Foreign body in other body part                 | 24 947                              | 8929                               | 730                   | 21·2  | 3·8   |  |
|   | (20 403 to 31 426)                  | (7508 to 10 562)                   | (468 to 1083)         | (19·5 to 23·1)†   | (2·6 to 5·0)†   |  |
| Environmental heat and cold exposure            | 74 104                              | 19 591                             | 2756                  | 18·9  | 0·7   |  |
|   | (63 212 to 86 149)                  | (16 473 to 23 142)                 | (1829 to 3963)        | (17·1 to 20·9)†   | (-0·8 to 2·1)   |  |
| Other unintentional injuries                    | 160 048                             | 59 409                             | 4500                  | 20·5  | 1·5   |  |
|   | (131 378 to 191 818)                | (51 226 to 68 804)                 | (2972 to 6571)        | (19·6 to 21·3)†   | (0·7 to 2·3)†   |  |
| Self-harm and interpersonal violence            | 230 043                             | 32 470                             | 3884                  | 9·3   | -5·8  |  |
|   | (210 093 to 252 561)                | (28 739 to 36 265)*                | (2672 to 5491)        | (8·3 to 10·4)†  | (-6·3 to -5·4)†   |  |
| Self-harm                                       | 11 924                              | 6893                               | 528                   | 10·0  | -9·4  |  |
|   | (10 160 to 13 744)                  | (6130 to 7759)                     | (342 to 764)          | (8·9 to 11·2)†  | (-10·1 to -8·8)†  |  |
| Self-harm by firearm                            | 380                                 | 98                                 | 13                    | 3·6   | -12·5   |  |
|   | (326 to 439)                        | (61 to 149)                        | (8 to 20)             | (1·9 to 5·4)†   | (-13·8 to -11·2)†   |  |
| Self-harm by other specified means              | 11 544                              | 6795                               | 515                   | 10·2  | -9·3  |  |
|   | (9770 to 13 356)                    | (6037 to 7607)                     | (333 to 744)          | (9·1 to 11·3)†  | (-10·1 to -8·7)†  |  |
| Interpersonal violence                          | 218 118                             | 25 577                             | 3356                  | 9·2   | -5·2  |  |
|   | (197 726 to 240 339)                | (22 086 to 29 230)*                | (2325 to 4709)        | (8·1 to 10·4)†  | (-5·7 to -4·8)†   |  |
| Assault by firearm                              | 2899                                | 710                                | 104                   | 14·9  | -3·6  |  |
|   | (2388 to 3485)                      | (560 to 897)                       | (66 to 156)           | (13·9 to 16·0)†   | (-4·3 to -2·9)†   |  |
| Assault by sharp object                         | 15 012                              | 5603                               | 412                   | 10·5  | -6·6  |  |
|   | (12 272 to 17 936)                  | (4397 to 6946)                     | (269 to 601)          | (9·0 to 12·0)†  | (-7·6 to -5·7)†   |  |
|   |                                     |                                    | , <u>-</u> ,          |   | continues on next p   |  |

|  | Prevalence in thousands<br>(95% UI)   | Incidence in thousands<br>(95% UI) | YLDs in thousands (95        | % UI)   |  |
|--|---------------------------------------|------------------------------------|------------------------------|---|--|
|  | 2016 counts                           | 2016 counts                        | 2016 counts                  | Percentage change in<br>counts between<br>2006 and 2016 | Percentage change in<br>age-standardised<br>rates between<br>2006 and 2016 |
| (Continued from previous page)   |                                       |                                    |                              |   |  |
| Sexual violence  | 160 421<br>(141 228 to 181 452)       |                                    | 1366<br>(917 to 1946)        | 3·5<br>(2·2 to 4·8)†                                    | -5·5<br>(-6·2 to -4·9)†  |
| Assault by other means   | 39786<br>(33335 to 48036)             | 19 263<br>(16 510 to 22 244)       | 1474<br>(988 to 2129)        | 14·3<br>(13·4 to 15·1)†                                 | -4·7<br>(-5·4 to -4·2)†  |
| Forces of nature, conflict and terrorism, and executions and police conflict | 54 091<br>(34 969 to 76 753)          | 1077<br>(759 to 1328)*             | 1433<br>(510 to 3006)        | 12·5<br>(5·0 to 18·2)†                                  | -1·1<br>(-7·3 to 3·8)  |
| Exposure to forces of nature   | 7571<br>(4293 to 11 602)              | 377<br>(231 to 534)                | 260<br>(71 to 610)           | 32·2<br>(17·0 to 39·5)†                                 | 16·4<br>(3·5 to 23·0)†   |
| Conflict and terrorism   | 40 684<br>(24 541 to 61 725)          |                                    | 1100<br>(432 to 2206)        | 10·8<br>(3·5 to 18·0)†                                  | -2·4<br>(-8·5 to 3·9)  |
| Executions and police conflict   | 5836<br>(1906 to 9042)                | 700<br>(410 to 883)                | 131<br>(28 to 344)           | -6·7<br>(-11·2 to -2·3)†                                | –20·0<br>(–23·6 to –16·3)†   |
| Impairments  |                                       |                                    |                              |   |  |
| Anaemia  | 2 042 728<br>(1 979 003 to 2 110 037) |                                    | 61 649<br>(41 483 to 86 424) | 9·2<br>(6·4 to 11·2)†                                   | -2·2<br>(-4·8 to -0·3)†  |
| Developmental intellectual disability  | 196,243<br>(150 264 to 242 144)       |                                    | 19 925<br>(14 584 to 26 434) | 8·3<br>(6·5 to 10·7)†                                   | -1·8<br>(-3·4 to 0·4)  |
| Epilepsy   | 45 926<br>(39 942 to 54 564)          |                                    | 15 392<br>(11 594 to 20 379) | 10·5<br>(2·5 to 19·1)†                                  | -0·6<br>(-7·7 to 7·0)  |
| Guillain-Barré syndrome  | 65<br>(52 to 82)                      | <del></del>                        | 19<br>(12 to 28)             | 16·7<br>(14·1 to 19·5)†                                 | 0·5<br>(-0·4 to 1·2)   |
| Hearing loss   | 1390482<br>(1329902 to 1455762)       |                                    | 42 630<br>(30 019 to 59 264) | 18·8<br>(17·0 to 20·4)†                                 | -2·5<br>(-3·6 to -1·5)†  |
| Heart failure  | 63 609<br>(56 944 to 71 388)          | <del></del>                        | 7783<br>(5857 to 9788)       | 30·2<br>(28·8 to 31·6)†                                 | -0.6<br>(-1.6 to 0.3)  |
| Infertility  | 117 207<br>(94 952 to 145 048)        |                                    | 719<br>(310 to 1400)         | 18·7<br>(15·4 to 21·6)†                                 | 7·0<br>(4·3 to 9·4)†   |
| Pelvic inflammatory disease  | 4099<br>(3533 to 4740)                |                                    | 535<br>(360 to 743)          | 7·8<br>(5·5 to 10·1)†                                   | -5·5<br>(-7·5 to -3·6)†  |
| Vision loss  | 1 009 472<br>(969 235 to 1 047 829)   |                                    | 28 748<br>(20 342 to 40 240) | 20·4<br>(19·1 to 22·0)†                                 | -1·3<br>(-2·4 to 0·8)  |

We did not calculate incidence for the nine impairments, certain neglected tropical diseases, and causes with only birth prevalence. Blank cells mean that no estimate is available. Cells with zeros indicate an estimate smaller than 500 as the table presents prevalence and incidence counts in thousands. To download the data in this table, please visit the Global Health Data Exchange (GHDx) at: http://ghdx.healthdata. org/node/311084. \*Incidence for aggregate causes represents the sum of the incidence of the causes below the aggregate. †Percentage changes that are statistically significant. ‡Incidence of HIV/AIDS represents new infections of HIV only and does not include new infections of tuberculosis in HIV positive cases. Sincidence estimates for stroke represent first-ever stroke only. YLDs=years lived with disability.

Table: Global prevalence, incidence, and YLDs for 2016, percentage change of YLD counts, and percentage change of age-standardised YLD rates between 2006 and 2016 for all causes and nine impairments

For GBD 2016, we expanded the list of causes of non-fatal outcomes from 310 to 328. This involved the refinement of certain Level 3 causes into new Level 4 causes, including disaggregation of tuberculosis and HIV- tuberculosis into drug-susceptible tuberculosis, multidrug-resistant tuberculosis, extensively drug-resistant tuberculosis, and latent tuberculosis infection. Cardiomyopathy and myocarditis were further refined as alcoholic cardiomyopathy, myocarditis, and other cardiomyopathy. Other leukaemia was added as an additional sub-cause at Level 4. Self-harm was separated into self-harm by firearm and self-harm by other means. The previously named cause grouping "collective violence and legal intervention" was divided into two Level 4 causes: executions and police conflict. New causes of non-fatal outcomes added to the GBD hierarchy

for 2016 included Zika virus disease; musculoskeletal, urogenital, and digestive congenital anomalies; Guinea worm disease; and sexual violence. Medication overuse headache was removed as a cause and, instead, characterised as a sequela of migraine and tension-type headache.

#### 3. Sources of data

The first step in non-fatal estimation was the compilation of data sources from systematic data and literature searches conducted by cause. This process resulted in 4043 published studies newly included in GBD 2016, leading to a total of 14521. Our network of collaborators for GBD 2016 provided 2598 data sources and studies. These were systematically screened, together with sources

suggested by country-level experts, surveys located in multinational survey data catalogues, and Ministry of Health and Central Statistical Office websites. We analysed 18792 sources of epidemiological surveillance data (country-years of disease reporting), up from 14081 in 2015. All counts reflect our updated counting criteria for GBD 2016. The supplementary methods provides details of data adjustments, correction factors, and standardisations employed in incorporating these different data types (appendix 1, p 18).

The number of location-years of hospital inpatient data by cause increased from 1176 in GBD 2015 to 3557 in GBD 2016. This increase can be attributed to the addition of new years of data for some locations, as well as newly incorporated data for 16 countries where we had previously lacked clear information about the population covered. To allow their use in GBD, we first collated information from surveys and hospital administrative records to estimate hospital admission rates per capita for all GBD locations by age and sex, from 1990 to 2016, using DisMod-MR 2.1 (appendix 1, p 7). We then used inpatient data by cause from locations with unclear denominators as cause fractions of the all-cause inpatient admission rates. Three adjustment factors were derived from USA health insurance claims data on more than 80 million person-years of coverage. The first factor corrected for multiple inpatient episodes for the same cause in an individual. The second adjustment was to include secondary diagnostic fields. The third adjustment was to include any mention of a cause in inpatient or outpatient episodes of care as opposed to inpatient episodes with a primary diagnosis only. This new method of predicting prevalence or incidence from inpatient data allowed us to use these sources for 16 more causes than in 2015. The supplementary methods provides a detailed description of our process for inpatient data (appendix 1, p 11).

To provide a summary view on data availability, the number of causes at the most detailed level for which we have any prevalence or incidence data from 1980 to 2016 by location is presented in the appendix (appendix 1, p 722). An online search tool is available to view all data sources that were used in the estimation process for each cause.

#### 4. Non-fatal disease models

Non-fatal diseases were modelled using DisMod-MR 2.1, a statistical method that synthesises sparse and heterogeneous epidemiological data for non-fatal outcomes. Estimation occurred at five levels: global, superregion, region, country, and subnational locations, with results from a higher level providing guidance for the analysis at a lower geographical level (appendix 1, p 18).

Custom models were created where DisMod-MR 2.1 does not capture the complexity of the disease, or if incidence and prevalence needed to be calculated from other data. Further details of these custom models can

be found in the supplementary methods (appendix 1, p 18). Prevalence was estimated for nine impairments, disorders that are sequelae of multiple diseases and for which there were better data available to estimate the overall occurrence than for each underlying cause: anaemia, intellectual disability, epilepsy, hearing loss, vision loss, heart failure, infertility, pelvic inflammatory disease, and Guillain-Barré syndrome.

The methods for estimating YLDs from a number of diseases changed substantially for GBD 2016. We improved our estimation of mortality-to-incidence ratios for cancers to better reflect lower survival probabilities in low-income and middle-income locations based on each location's Socio-demographic Index (SDI) value. As a consequence, our prevalence and YLD estimates were lower in those locations but did not change much for higher-SDI locations. We made major changes to our modelling of tuberculosis. First, we made explicit estimates of latent tuberculosis infection from tuberculin skin testing data and the risk of developing active tuberculosis by induration size. Second, we predicted mortality-to-incidence ratios in locations with high dataquality ratings (4-star or 5-star using a system developed for the GBD 2016 causes of death estimation)18 and SDI as a covariate. We anchored the lower end of the SDI scale with a datapoint from an untreated cohort of pulmonary tuberculosis cases in the 1960s, half of whom had died after five years. 18,19 Third, we estimated incidence from these mortality-to-incidence ratios in all locations except those with higher reported notifications. Fourth, we modelled these incidence estimates as well as the prevalence data from surveys in low-income and middleincome countries and cause-specific mortality rates among the proportion of the population with latent infection in DisMod-MR 2.1. Fifth, we estimated the proportions of tuberculosis cases with multidrugresistant tuberculosis or extensively drug-resistant tuberculosis from notification and survey data and included an increased risk of multidrug-resistant tuberculosis in HIV/AIDS-infected patients with tuberculosis from a meta-analysis.20

In our measles estimation strategy, we included the coverage of measles-containing vaccine second-dose (MCV2) rather than just the coverage of the primary vaccine as a covariate. As relatively few countries in sub-Saharan Africa have introduced MCV2, the estimated incidence for those locations is notably higher compared with previous estimates.

#### 5. Severity distributions and disability weights

For 214 causes at Level 4 of the GBD hierarchy, sequelae were defined in terms of severity, usually graded as mild, moderate, or severe outcomes. We followed the same approach as in GBD 2015. For Zika virus disease, we included sequelae for those with symptomatic acute infection, a small proportion with Guillain-Barré syndrome, and the number of neonates with congenital

For the **online tool used for estimation** see http://ghdx. healthdata.org/gbd-2016 Zika virus disease as reported to the Pan American Health Organization (PAHO). For sexual violence, we estimated YLDs associated with concurrent physical injuries and the short-term psychological outcomes following sexual violence.

A more substantial change in estimating severity was applied to stroke. A systematic review was done to collect data on modified Rankin scores, a measure of neurological disability.<sup>21</sup> Levels of Rankin score were analysed in DisMod-MR 2.1 and mapped to the existing GBD health state lay descriptions for mild, moderate, and severe motor impairment from stroke, and, separately, the proportion of stroke patients with moderate-to-severe motor impairment who also experienced cognitive impairment. For GBD 2016 we used the same disability weights as in GBD 2013 and GBD 2015; the supplementary methods provides a complete listing of lay descriptions of all 235 health states used in GBD 2016 (appendix 1, p 799).

#### 6. Comorbidity

We estimated comorbidity by simulating 40 000 individuals in every location-age-sex-year combination as exposed to the independent probability, based on the prevalence of the sequelae included in GBD 2016. In simulants with two or more sequelae, we assumed a multiplicative function to combine disability weights and then distributed the reduced combined weight proportionately among all comorbid sequelae. Averaging these adjusted values across all simulants with a particular sequela gave the adjusted value of YLDs. There was no change in the approach compared with GBD 2015.

#### 7. YLD computation

All computations in GBD were done 1000 times, every time drawing from the distribution of the sampling error of data inputs, the uncertainty of data corrections for measurement errors, the uncertainty in coefficients from model fit (eg, in DisMod-MR 2.1), and the uncertainty of severity distributions and disability weights. Uncertainty bounds for a quantity of interest were defined by the 25th and 975th value of the ordered 1000 estimate values. If there was a change in disease estimates between locations or over time that was in the same direction in more than 950 of the 1000 samples we report it as significant. Age-standardised prevalence YLD rates were calculated based on the GBD reference population.<sup>22</sup>

The GBD cause hierarchy is comprehensive and includes 35 residual disease categories to capture YLDs from conditions for which we do not currently make separate estimates. For 22 of these residual categories, we made explicit epidemiological estimates of prevalence and incidence, and define sequelae based on the most common diseases in the Level 2 or 3 cause group and severity distributions from the Medical Expenditure Panel Survey (MEPS).<sup>23</sup> For 13 residual categories, we had no epidemiological data and estimated YLDs from

the ratio of YLDs to YLLs from explicitly modelled diseases in the cause category, assuming that relative to each death, the number of YLDs was similar to that of other diseases at the same level of the GBD hierarchy (appendix 1, p 29).

## 8. SDI and epidemiological transition

SDI is a summary measure that places all GBD locations on a spectrum of socioeconomic development.24 The SDI was developed for GBD 2015 to provide a comparable metric of overall development. This was achieved by using an equal weighting of lag-distributed income per capita, average years of education in the population over age 15 years, and total fertility rate.<sup>22</sup> For GBD 2016, we modified the estimation of SDI by taking into consideration that SDI scales were subject to change based on increasing geographic units and an extended time period of analysis, affecting the interpretability across GBD iterations. We redefined the values of zero and one for each component of the index: zero now represents the level below which we have not observed GDP per capita or educational attainment or above which we have not observed the total fertility rate in known datasets. Maximum scores for educational attainment and Lagged Distributed Income represent a plateau in the relationship between each of the two components and life expectancy or under-5 mortality rates, suggesting no additional benefit. Analogously, the maximum score for total fertility rate represents the minimum level at which the relationship with the selected health outcomes plateaued. An SDI value was generated for each location and year as the geometric mean of each component score. Five SDI quintiles, high, high-middle, middle, low-middle, and low, were selected based on 2016 values of SDI; additional details are available in the supplementary methods (appendix 1).22

A Gaussian process regression was used to evaluate the average relationship for each age-sex-cause group, for cause-specific YLD rates on SDI at Levels 1, 2, and 3 of the GBD cause hierarchy using data from 1990 to 2016. These rates were used as the expected values for cause-specific YLD rates at a given level of SDI. Additional detail on this analysis is available in the supplementary methods (appendix 1, p 30) and in previous GBD publications. <sup>18</sup>

# Role of the funding source

The funder of the study had no role in study design, data collection, data analysis, data interpretation, or the writing of the report. All authors had full access to the data in the study and had final responsibility for the decision to submit for publication.

# Results

# Global prevalence and incidence

Global prevalence, incidence, and YLDs for 328 causes and nine impairments, as well as percent change of YLDs and percent change of age-standardised YLD rates from 2006 to 2016 are listed in the table. Cause-specific estimates for each year of the GBD estimation period 1990-2016 by location, age, and sex are available through an online results tool.

#### Prevalence

In 2016, the ten causes with the greatest prevalence were caries of permanent teeth (2.44 billion, 95% UI 2.29 billion to 2.59 billion), latent tuberculosis infection (1.91 billion, 1.79 billion to 2.03 billion), tension-type headache (1.89 billion, 1.71 billion to 2.10 billion), agerelated and other hearing loss (1.27 billion, 1.21 billion to 1.34 billion), iron-deficiency anaemia (1.24 billion cases, 1.21 billion to 1.28 billion), migraine (1.04 billion, 1.00 billion to 1.09 billion), glucose-6-phosphate dehydrogenase deficiency (G6PD) trait (866 million, 852 million to 882 million), genital herpes (860 million, 748 million to 992 million), refraction and accommodation disorders (854 million, 822 million to 886 million), and ascariasis (800 million, 738 million to 872 million; table). The vast majority of cases for two of these causes are asymptomatic sequelae that have no YLDs associated with them: genital herpes with no active lesions, and G6PD trait that does not result in anaemia. Similarly, latent tuberculosis infection is a highly prevalent cause but without any associated disability. The leading ten prevalence accounted for (95% uncertainty interval [UI] 15·8-19·3) of YLDs globally in 2016.

## Incidence

In 2016, the ten causes with the highest incidence were upper respiratory infections (17.78 billion, 15.85 billion to 19.90 billion), caries of permanent teeth (7.26 billion, 6.72 billion to 7.84 billion), diarrhoeal diseases (4.48 billion, 4.25 billion to 4.74 billion), fungal skin diseases (2.10 billion, 1.88 billion to 2.34 billion), caries of deciduous teeth (1.76 billion, 1.26 billion to 2.39 billion), tension-type headache (1.06 billion, 899 million to 1.24 billion), other sense organ diseases (708 million, 668 million to 754 million), other skin and subcutaneous diseases (634 million, 617 million to 652 million), vitamin A deficiency (552 million, 469 million to 671 million), and pyoderma (474 million, 461 million to 489 million; table). These ten causes of incidence accounted for 4.4% (3.7-5.6) of all YLDs globally in 2016.

#### Overall global numbers of YLDs and trends 2006-2016

Globally, communicable, maternal, neonatal, and nutritional deficiency diseases accounted for 12.6% (95% UI  $11 \cdot 3 - 14 \cdot 0$ ) of YLDs in 2016 (101 · 5 million, 72.3 million to 136.9 million), while NCDs accounted for 80.6% (78.2-82.5) or 648.6 million (481.3 million to 836.5 million) of YLDs and injuries accounted for 6.9% (5.6-8.4) or 55.4 million (37.2 million to 78.7 million) of YLDs (table). In 2016, the age-standardised YLD rate for all causes was lowest in China at 9201 YLDs per 100 000 (95% UI 6862-11 943 per 100 000); Yemen had the highest age-standardised YLD rate at 14 774 YLDs per 100 000 (11 018-19 228 per 100 000).

Figure 1C shows the change in global YLDs over time in three ways: mean percentage change in number of YLDs, mean percentage change in all-age rates, and mean percentage change in age-standardised YLD rates from 1990 to 2006 and from 2006 to 2016. The mean percentage change in the number of YLDs reflects the combined effects of population growth, population ageing, and epidemiological change. Population ageing and epidemiological change explain the mean percentage change in all-age rates. The mean percent change in age-standardised YLD rates reflects epidemiological change that is not due to ageing or population growth. All top-30 YLD causes increased in the number of YLDs between 1990 and 2016. Alcohol use disorder, major depressive disorder, and refraction and accommodation errors had the largest declines in age-standardised YLD rates from 2006 to 2016 but the change did not exceed 5%. Preterm birth complications had the largest increase in age-standardised YLD rates, 8.5%. Among the top 30 causes of YLDs, the difference between the change in all-age and agestandardised rates between 2006 and 2016 was 10% or greater for age-related and other hearing loss, diabetes, chronic obstructive pulmonary disease (COPD), osteoarthritis, ischaemic stroke, edentulism, and ischaemic heart disease, indicating that these diseases largely affect the elderly and therefore become more prominent causes of YLDs in an ageing global

Low back pain and migraine were the leading causes of YLDs in high-income, high-middle-income, and middle-SDI quintile countries, but iron-deficiency anaemia was the leading cause in low-middle-SDI and low-SDI quintiles in 2016 (appendix 2, p 14). Low back See Online for appendix 2 pain, migraine, and age-related and other hearing loss were in the top five causes of YLDs in all SDI quintiles. Major depressive disorders appeared in the top five in all quintiles but the middle, where it was displaced by diabetes. Neck pain was a top five cause of YLDs in high-income, high-middle-income, and middle-SDI quintiles. In 2016, 28 of the 30 leading causes of agestandardised YLD rates for high-SDI countries were NCDs, versus 23 out of 30 in low-SDI countries. Between 2006 and 2016, there were large drops in agestandardised rates of YLDs for malaria, HIV/AIDS, onchocerciasis, and schistosomiasis in the low-SDI quintile.

# Leading causes of YLDs by age-standardised rates

For men, the most common leading detailed cause of YLDs in 2016 was low back pain, resulting in the For the online results tool used for estimation see http://ghdx. healthdata.org/gbd-2016

| A Leading causes 1990  |   | Leading causes 2006  | number of<br>prevalent<br>cases   | Mean<br>% change<br>in all-age<br>prevalence<br>rate<br>(1990–2006)   | Mean %<br>change in age-<br>standardised<br>prevalence<br>rate<br>(1990-2006)  |           | Leading causes 2016  | Mean<br>% change in<br>number of<br>prevalent<br>cases<br>(2006-16)  | Mean<br>% change<br>in all-age<br>prevalence<br>rate<br>(2006-16)   | Mean %<br>change in ago<br>standardised<br>prevalence<br>rate<br>(2006-16)   |
|--|---|--|---|---|--|-----------|--|--|---|--|
| 1 Permanent caries   |   | 1 Permanent caries   | 23.5  | -1.1  | -4.7   |           | 1 Permanent caries   | 9.4  | -2.7  | -3.4   |
| 2 Latent tuberculosis infection  | i                                       | 2 Tension headache   | 23.9  | -0.8  | -5·1   | ٠. ـ      | 2 Latent tuberculosis infection  | 12.6   | 0.1   | -1.7   |
| 3 Tension headache   |   | 3 Latent tuberculosis infection  | 22.3  | -2.0  | -5.9   | ****      | 3 Tension headache   | 10.5   | -1.7  | -2.3   |
| 4 Ascariasis   | 1 .                                     | 4 Iron-deficiency anaemia  | 23.3  | -1.3  | 2.1  |           | 4 Age-related hearing loss   | 26.0   | 12.1  | 0.3  |
|  | ٠                                       |  |   |   | 0.8  | ````      |  |  | -2.6  |  |
| 5 Iron-deficiency anaemia  |   | 5 Age-related hearing loss   | 44.0  | 15-3  |  |           | 5 Iron-deficiency anaemia  | 9.5  |   | -0.9   |
| 6 Migraine   | \\\\\\\\\\\\\\\\\\\\\\\\\\\\\\\\\\\\\\  | 6 Migraine   | 30.6  | 4.6   | -1.3   |           | 6 Migraine   | 13.3   | 0.8   | -0.5   |
| 7 Age-related hearing loss   |   | 7 Ascariasis   | -22.6   | -38-0   | -38-1  | `\        | 7 G6PD trait   | 12.5   | 0.1   | 0.3  |
| 8 G6PD trait   |   | 8 G6PD trait   | 28.3  | 2.7   | 2.9  |           | 8 Genital herpes   | 18.7   | 5∙5   | -0.4   |
| 9 Vitamin A deficiency   | }                                       | 9 Refraction and accommodation   | 30-3  | 4.4   | -4.4   | <u> </u>  | 9 Refraction and accommodation   | 17-3   | 4.3   | -3.8   |
| 10 Refraction and accommodation  | ]                                       | 10 Genital herpes  | 42.6  | 14-2  | 2.8  | · `       | 10 Ascariasis  | -5-2   | -15-6   | -14-9  |
| 11 Trichuriasis  | 1. `\                                   | 11 Periodontal diseases  | 45.4  | 16.4  | 1.3  |           | 11 Periodontal diseases  | 25.9   | 12.0  | 2.2  |
| 12 Genital herpes  | · \ /                                   | 12 Acne vulgaris   | 24.6  | -0.2  | 2.6  | ٠         | 12 Fungal skin diseases  | 18-2   | 5.2   | 2.4  |
| 13 Hookworm disease  |   | 13 Fungal skin diseases  | 31.4  | 5-2   | 3.2  |           | 13 Acne vulgaris   | 5.1  | -6.5  | 2.0  |
| 14 Acne vulgaris   |   | 14 Vitamin A deficiency  | -8.0  | -26⋅3   | -22.1  |           | 14 Other skin diseases   | 25.5   | 11.6  | 4.4  |
| 15 Deciduous caries  | <i>  X</i>                              | 15 Hookworm disease  | -8.8  | -27.0   | -27:7  | · · · · / | 15 Low back pain   | 18.0   | 5.0   | -2.1   |
|  | 7-/                                     |  |   |   |  | 1 1/      |  |  |   |  |
| 16 Periodontal diseases  | [/ \ \\\\\\\\\\\\\\\\\\\\\\\\\\\\\\\\\\ | 16 Deciduous caries  | -0.6  | -20-4   | -3.3   | 35-/      | 16 Vitamin A deficiency  | -2.7   | -13.4   | -10.7  |
| 17 Fungal skin diseases  | ľ                                       | 17 Trichuriasis  | -17-4   | -33.8   | -34-1  |           | 17 Deciduous caries  | 7:3  | -4.6  | 0.7  |
| 18 Hepatitis B   | ١٠.,                                    | 18 Low back pain   | 24.8  | -0.1  | -10-3  | XX        | 18 Falls   | 27.6   | 13.5  | 4.7  |
| 19 Low back pain   | J                                       | 19 Other skin diseases   | 42.1  | 13.8  | 5.5  | 111       | 19 Hepatitis B   | 10.9   | -1:3  | -2.2   |
| 20 Premenstrual syndrome   | }/```                                   | 20 Hepatitis B   | 20.6  | -3·4  | -2.4   |           | 20 Sickle cell trait   | 17-5   | 4.5   | 6.2  |
| 21 Other skin diseases   | ·····                                   | 21 Premenstrual syndrome   | 31.8  | 5.5   | -0.9   | [X        | 21 Premenstrual syndrome   | 9.3  | -2.8  | -2·1   |
| 22 Sickle cell trait   | <u> </u>                                | 22 Sickle cell trait   | 34.6  | 7.7   | 9.5  | 1         | 22 Hookworm disease  | -0.7   | -11.7   | -10.8  |
| 23 Falls   |   | 23 Falls   |   | 2.1   | -7.2   | / `       | 23 Trichuriasis  |  |   |  |
|  |   | _  | 27.5  |   |  |           |  | 0.4  | -10.7   | -9.6   |
| 24 Asthma  | 1                                       | 24 Diabetes  | 74-3  | 39-6  | 21.9   |           | 24 Diabetes  | 22.0   | 8.5   | -1.9   |
| 25 Dermatitis  | 1. M. V                                 | 25 Other musculoskeletal disorders   | 42.7  | 14.3  | 4⋅5  | ····/     | 25 Asthma  | 17.5   | 4.5   | 3⋅5  |
| 26 G6PD deficiency   | - · · / · ·                             | 26 G6PD deficiency   | 32.6  | 6.2   | 7.5  |           | 26 Other musculoskeletal disorders   | 14.6   | 1.9   | -3.6   |
| 27 Thalassaemia trait  | J. / / /                                | 27 Asthma  | 16-3  | -6.8  | -7.2   |           | 27 G6PD deficiency   | 13.1   | 0.6   | 1.8  |
| 28 Other musculoskeletal disorders   | Y`\ `                                   | 28 Dermatitis  | 21.2  | -3.0  | -0.6   |           | 28 Dermatitis  | 12-2   | -0.2  | 0.7  |
| 29 Schistosomiasis   | <del>  / ``\</del>                      | 29 Schistosomiasis   | 32-4  | 6.0   | -1.9   |           | 29 Edentulism  | 27.3   | 13-2  | -0.9   |
|  | · / · · · · · ·                         |  | 19-4  | -4·4  | -3.8   | 3. /      | 30 Osteoarthritis  | 30.0   | 15.6  | 0.9  |
| 30 Anxiety disorders   | ŀ√ `                                    | 30 Thalassaemia trait  |   |   |  |           |  |  |   |  |
| 33 Diabetes<br>35 Edentulism<br>37 Osteoarthritis  |   | 30 Thalassaemia trait 31 Anxiety disorders 33 Edentulism 34 Osteoarthritis   | Mean  | Mean  | Mean %   |           | - 32 Thalassaemia trait<br>- 33 Anxiety disorders<br>- 39 Schistosomiasis  | Mean   | Mean  | Mean %   |
| 30 Anxiety disorders 33 Diabetes 35 Edentulism 37 Osteoarthritis   |   | 31 Anxiety disorders<br>- 33 Edentulism<br>- 34 Osteoarthritis   | Mean<br>% change in<br>number of  | % change<br>in all-age  | change in age-<br>standardised   |           | 32 Thalassaemia trait<br>33 Anxiety disorders  | % change in<br>number of   | % change<br>in all-age  | change in ag<br>standardised   |
| 33 Diabetes<br>35 Edentulism<br>37 Osteoarthritis  |   | 31 Anxiety disorders<br>- 33 Edentulism<br>- 34 Osteoarthritis   | Mean<br>% change in<br>number of<br>incidence<br>cases  | % change<br>in all-age<br>incidence<br>rate   | change in age-<br>standardised<br>incidence<br>rate  |           | 32 Thalassaemia trait<br>33 Anxiety disorders  | % change in<br>number of<br>incidence<br>cases   | % change<br>in all-age<br>incidence<br>rate   | change in ag<br>standardised<br>incidence<br>rate  |
| 33 Diabetes<br>35 Edentulism<br>37 Osteoarthritis  |   | 31 Anxiety disorders 33 Edentulism 34 Osteoarthritis   | Mean<br>% change in<br>number of<br>incidence<br>cases<br>(1990-2006)   | % change<br>in all-age<br>incidence<br>rate<br>(1990–2006)  | change in age-<br>standardised<br>incidence<br>rate<br>(1990-2006)   |           | - 32 Thalassaemia trait<br>- 33 Anxiety disorders<br>· 39 Schistosomiasis  | % change in<br>number of<br>incidence<br>cases<br>(2006-16)  | % change<br>in all-age<br>incidence<br>rate<br>(2006–16)  | change in ag<br>standardised<br>incidence<br>rate<br>(2006–16)   |
| 33 Diabetes 35 Edentulism 37 Osteoarthritis B 1Upper respiratory infections  |   | 31 Anxiety disorders 33 Edentulism 34 Osteoarthritis   | Mean<br>% change in<br>number of<br>incidence<br>cases<br>(1990-2006)<br>16-6   | % change in all-age incidence rate (1990–2006)  | change in age-<br>standardised<br>incidence<br>rate<br>(1990–2006)   |           | 32 Thalassaemia trait 33 Anxiety disorders 39 Schistosomiasis  | % change in<br>number of<br>incidence<br>cases<br>(2006-16)  | % change<br>in all-age<br>incidence<br>rate<br>(2006–16)  | change in ag<br>standardised<br>incidence<br>rate<br>(2006–16)   |
| 33 Diabetes 35 Edentulism 37 Osteoarthritis  B  1 Upper respiratory infections 2 Permanent caries  |   | 31 Anxiety disorders 33 Edentulism 34 Osteoarthritis  1 Upper respiratory infections 2 Permanent caries  | Mean<br>% change in<br>number of<br>incidence<br>cases<br>(1990-2006)<br>16-6<br>25-2   | % change in all-age incidence rate (1990–2006)  | change in age-<br>standardised<br>incidence<br>rate<br>(1990–2006)<br>-4·5   |           | 32 Thalassaemia trait 33 Anxiety disorders 39 Schistosomiasis  1 Upper respiratory infections 2 Permanent caries   | % change in number of incidence cases (2006-16)  | % change in all-age incidence rate (2006–16)  | change in ag<br>standardised<br>incidence<br>rate<br>(2006-16)   |
| 33 Diabetes 35 Edentulism 37 Osteoarthritis B 1Upper respiratory infections  |   | 31 Anxiety disorders 33 Edentulism 34 Osteoarthritis   | Mean<br>% change in<br>number of<br>incidence<br>cases<br>(1990-2006)<br>16-6   | % change in all-age incidence rate (1990–2006)  | change in age-<br>standardised<br>incidence<br>rate<br>(1990–2006)   |           | 32 Thalassaemia trait 33 Anxiety disorders 39 Schistosomiasis  | % change in<br>number of<br>incidence<br>cases<br>(2006-16)  | % change<br>in all-age<br>incidence<br>rate<br>(2006–16)  | change in ag<br>standardised<br>incidence<br>rate<br>(2006-16)   |
| 33 Diabetes 35 Edentulism 37 Osteoarthritis  B  1 Upper respiratory infections 2 Permanent caries  |   | 31 Anxiety disorders 33 Edentulism 34 Osteoarthritis  1 Upper respiratory infections 2 Permanent caries  | Mean<br>% change in<br>number of<br>incidence<br>cases<br>(1990-2006)<br>16-6<br>25-2   | % change in all-age incidence rate (1990–2006)  | change in age-<br>standardised<br>incidence<br>rate<br>(1990–2006)<br>-4·5   |           | 32 Thalassaemia trait 33 Anxiety disorders 39 Schistosomiasis  1 Upper respiratory infections 2 Permanent caries   | % change in number of incidence cases (2006-16)  | % change in all-age incidence rate (2006–16)  | change in ag<br>standardised<br>incidence<br>rate<br>(2006-16)   |
| 33 Diabetes 35 Edentulism 37 Osteoarthritis  B  1 Upper respiratory infections 2 Permanent caries 3 Diarrhoeal diseases  |   | 31 Anxiety disorders 33 Edentulism 34 Osteoarthritis  1 Upper respiratory infections 2 Permanent caries 3 Diarrhoeal diseases  | Mean<br>% change in<br>number of<br>incidence<br>cases<br>(1990-2006)<br>16-6<br>25-2<br>11-8   | % change in all-age incidence rate (1990–2006)  -6.6  0.2  -10.5  | change in age-<br>standardised<br>incidence<br>rate<br>(1990-2006)<br>-4·5<br>-4·6   |           | 32 Thalassaemia trait 33 Anxiety disorders 39 Schistosomiasis  1 Upper respiratory infections 2 Permanent caries 3 Diarrhoeal diseases   | % change in number of incidence cases (2006–16)  9-3  11-3  8-1  | % change in all-age incidence rate (2006–16)  -2·8  -1·0  -3·8  | change in ag<br>standardised<br>incidence<br>rate<br>(2006-16)<br>-1.4<br>-2.7   |
| 33 Diabetes 35 Edentulism 37 Osteoarthritis  B  1 Upper respiratory infections 2 Permanent caries 3 Diarrhoeal diseases 4 Deciduous caries   |   | 31 Anxiety disorders 33 Edentulism 34 Osteoarthritis  1 Upper respiratory infections 2 Permanent caries 3 Diarrhoeal diseases 4 Fungal skin diseases   | Mean<br>% change in<br>number of<br>incidence<br>cases<br>(1990-2006)<br>16-6<br>25-2<br>11-8<br>32-4   | % change in all-age incidence rate (1990–2006)  -6.6  0.2  -10.5  6.0   | change in age-<br>standardised<br>incidence<br>rate<br>(1990–2006)<br>-4·5<br>-4·6<br>-6·6<br>2·3  |           | 32 Thalassaemia trait 33 Anxiety disorders 39 Schistosomiasis  1 Upper respiratory infections 2 Permanent caries 3 Diarrhoeal diseases 4 Fungal skin diseases  | % change in number of incidence cases (2006–16)  9·3  11·3  8·1  19·3  | % change in all-age incidence rate (2006–16)  | change in ag<br>standardised<br>incidence<br>rate<br>(2006-16)<br>-1-4<br>-2-7<br>-3-5<br>1-7  |
| 33 Diabetes 35 Edentulism 37 Osteoarthritis  B  1 Upper respiratory infections 2 Permanent caries 3 Diarrhoeal diseases 4 Deciduous caries 5 Fungal skin diseases 6 Tension headache   |   | 31 Anxiety disorders 33 Edentulism 34 Osteoarthritis  1 Upper respiratory infections 2 Permanent caries 3 Diarrhoeal diseases 4 Fungal skin diseases 5 Deciduous caries 6 Tension headache   | Mean<br>% change in<br>number of<br>incidence<br>cases<br>(1990–2006)<br>16-6<br>25-2<br>11-8<br>32-4<br>-0-3<br>19-7   | % change in all-age in all-age incidence rate (1990-2006)  -6-6  0-2  -10-5  6-0  -20-1   | change in age-<br>standardised incidence rate (1990-2006)  -4-5  -4-6  -6-6  2-3  -3-3  -6-9   |           | 32 Thalassaemia trait 33 Anxiety disorders 39 Schistosomiasis  1 Upper respiratory infections 2 Permanent caries 3 Diarrhoeal diseases 4 Fungal skin diseases 5 Deciduous caries 6 Tension headache  | % change in number of incidence cases (2006-16)  9-3  11-3  8-1  19-3  8-2  8-1  | % change in all-age in all-age in cidence rate (2006-16)  -2-8  -1-0  -3-8  6-1  -3-8  -3-9   | change in ac<br>standardise<br>incidence<br>rate<br>(2006-16)<br>-1-4<br>-2-7<br>-3-5<br>1-7   |
| 33 Diabetes 35 Edentulism 37 Osteoarthritis  B  1 Upper respiratory infections 2 Permanent caries 3 Diarrhoeal diseases 4 Deciduous caries 5 Fungal skin diseases 6 Tension headache 7 Vitamin A deficiency  |   | 31 Anxiety disorders 33 Edentulism 34 Osteoarthritis  1 Upper respiratory infections 2 Permanent caries 3 Diarrhoeal diseases 4 Fungal skin diseases 5 Deciduous caries 6 Tension headache 7 Other sense organ diseases  | Mean % change in number of incidence cases (1990-2006) 16-6 25-2 11-8 32-4 -0-3 19-7 26-9   | % change in all-age in clause in all-age in clause rate (1990-2006)  -6-6  0-2  -10-5  6-0  -20-1  -4-1  1-6  | change in age-<br>standardised<br>incidence<br>rate<br>(1990-2006)<br>-4-5<br>-4-6<br>-6-6<br>2-3<br>-3-3<br>-6-9<br>1-3   |           | 32 Thalassaemia trait 33 Anxiety disorders 39 Schistosomiasis  1 Upper respiratory infections 2 Permanent caries 3 Diarrhoeal diseases 4 Fungal skin diseases 5 Deciduous caries 6 Tension headache 7 Other sense organ diseases   | % change in number of incidence cases (2006–16)  9-3  11-3  8-1  19-3  8-2  8-1  15-9  | % change in all-age in cidence rate (2006-16)  -2-8 -1-0 -3-8 -3-8 -3-9 3-1   | change in ac standardise incidence rate (2006–16)  -1-4  -2-7  -3-5  1-7  1-3  -3-3  0-8   |
| 33 Diabetes 35 Edentulism 37 Osteoarthritis  B  1 Upper respiratory infections 2 Permanent caries 3 Diarrhoeal diseases 4 Deciduous caries 5 Fungal skin diseases 6 Tension headache 7 Vitamin A deficiency 8 Hepatitis A  |   | 31 Anxiety disorders 33 Edentulism 34 Osteoarthritis  1 Upper respiratory infections 2 Permanent caries 3 Diarrhoeal diseases 4 Fungal skin diseases 5 Deciduous caries 6 Tension headache 7 Other sense organ diseases 8 Vitamin A deficiency   | Mean % change in number of incidence cases (1990-2006) 16-6 25-2 11-8 32-4 -0-3 19-7 26-9 -8-6  | % change in all-age in all-age in cidence rate (1990-2006)  -6-6  0-2  -10-5  6-0  -20-1  -4-1  1-6  -26-8  | change in age-<br>standardised incidence rate (1990–2006)  -4-5 -4-6 -6-6 2-3 -3-3 -6-9 1-3 -22-7  |           | 32 Thalassaemia trait 33 Anxiety disorders 39 Schistosomiasis  1 Upper respiratory infections 2 Permanent caries 3 Diarrhoeal diseases 4 Fungal skin diseases 5 Deciduous caries 6 Tension headache 7 Other sense organ diseases 8 Other skin diseases   | % change in number of incidence cases (2006-16)  9-3  11-3  8-1  19-3  8-2  8-1  15-9  26-9  | % change in all-age in cidence rate (2006-16)  -2-8 -1-0 -3-8 -3-8 -3-9 3-1 12-9  | change in ac standardise incidence rate (2006–16)  -1-4 -2-7 -3-5 1-7 1-3 -3-3 0-8 4-9   |
| 33 Diabetes 35 Edentulism 37 Osteoarthritis  B  1 Upper respiratory infections 2 Permanent caries 3 Diarrhoeal diseases 4 Deciduous caries 5 Fungal skin diseases 6 Tension headache 7 Vitamin A deficiency 8 Hepatitis A 9 Other sense organ diseases   |   | 31 Anxiety disorders 33 Edentulism 34 Osteoarthritis  1 Upper respiratory infections 2 Permanent caries 3 Diarrhoeal diseases 4 Fungal skin diseases 5 Deciduous caries 6 Tension headache 7 Other sense organ diseases 8 Vitamin A deficiency 9 Other skin diseases   | Mean % change in number of incidence cases (1990-2006) 16-6 25-2 11-8 32-4 -0-3 19-7 26-9 -8-6 44-1   | % change in all-age incidence rate (1990–2006)  -6-6 0-2 -10-5 6-0 -20-1 -4-1 1-6 -26-8 15-4  | change in age-<br>standardised incidence rate (1990–2006)  -4-5 -4-6 2-3 -3-3 -3-3 -6-9 1-3 -22-7 6-5  |           | 32 Thalassaemia trait 33 Anxiety disorders 39 Schistosomiasis  1 Upper respiratory infections 2 Permanent caries 3 Diarrhoeal diseases 4 Fungal skin diseases 5 Deciduous caries 6 Tension headache 7 Other sense organ diseases 8 Other skin diseases   | % change in number of incidence cases (2006–16)  9-3  11-3  8-1  19-3  8-2  8-1  15-9  26-9  -6-0  | % change in all-age in all-age incidence rate (2006–16)  -2-8  -1-0  -3-8  6-1  -3-8  -3-9  3-1  12-9  -16-4  | change in ac<br>standardise-<br>incidence<br>rate<br>(2006-16)<br>-1-4<br>-2-7<br>-3-5<br>1-7<br>1-3<br>-3-3<br>0-8<br>4-9<br>-13-6  |
| 33 Diabetes 35 Edentulism 37 Osteoarthritis 3  1 Upper respiratory infections 2 Permanent caries 3 Diarrhoeal diseases 4 Deciduous caries 5 Fungal skin diseases 6 Tension headache 7 Vitamin A deficiency 8 Hepatitis A 9 Other sense organ diseases 10 Scabies   |   | 31 Anxiety disorders 33 Edentulism 34 Osteoarthritis  1 Upper respiratory infections 2 Permanent caries 3 Diarrhoeal diseases 4 Fungal skin diseases 5 Deciduous caries 6 Tension headache 7 Other sense organ diseases 8 Vitamin A deficiency 9 Other skin diseases 10 Scabies  | Mean % change in number of incidence cases (1990–2006) 16-6 25-2 11-8 32-4 -0-3 19-7 26-9 -8-6 44-1 9-2   | % change in all-age incidence rate (1990–2006)  -6-6 0-2 -10-5 6-0 -20-1 1-6 1-6-8 15-4 -12-5   | change in age-<br>standardised incidence rate (1990–2006)  -4-5 -4-6 -6-6 2-3 -3-3 -3-3 -6-9 1-3 -22-7 6-5 -8-6  |           | 32 Thalassaemia trait 33 Anxiety disorders 39 Schistosomiasis  1 Upper respiratory infections 2 Permanent caries 3 Diarrhoeal diseases 4 Fungal skin diseases 5 Deciduous caries 6 Tension headache 7 Other sense organ diseases 9 Vitamin A deficiency 10 Pyoderma  | % change in number of incidence cases (2006–16)  9-3  11-3  8-1  19-3  8-2  8-1  15-9  26-9  -6-0  22-9  | % change in all-age incidence rate (2006–16)  -2-8  -1-0  -3-8  6-1  -3-8  -3-9  3-1  12-9  -16-4   | change in ac standardise incidence rate (2006-16)  -1-4  -2-7  -3-5  1-7  1-3  -3-3  0-8  4-9  -13-6  3-8  |
| 33 Diabetes 35 Edentulism 37 Osteoarthritis 3  1 Upper respiratory infections 2 Permanent caries 3 Diarrhoeal diseases 4 Deciduous caries 5 Fungal skin diseases 6 Tension headache 7 Vitamin A deficiency 8 Hepatitis A 9 Other sense organ diseases 10 Scabies 11 Otitis media   |   | 31 Anxiety disorders 33 Edentulism 34 Osteoarthritis  1 Upper respiratory infections 2 Permanent caries 3 Diarrhoeal diseases 4 Fungal skin diseases 5 Deciduous caries 6 Tension headache 7 Other sense organ diseases 8 Vitamin A deficiency 9 Other skin diseases 10 Scabies 11 Otitis media  | Mean % change in number of incidence cases (1990–2006) 16-6 25-2 11-8 32-4 -0-3 19-7 26-9 -8-6 44-1 9-2 9-9   | % change in all-age incidence rate (1990-2006)  -6-6-6  0-2  -10-5  6-0  -20-1  -4-1  1-6  -26-8  15-4  -12-5  -12-0  | change in age-<br>standardised<br>incidence<br>rate<br>(1990–2006)<br>-4·5<br>-4·6<br>-6·6<br>2·3<br>-3·3<br>-6·9<br>1·3<br>-2·2·7<br>6·5<br>-8·6  |           | 32 Thalassaemia trait 33 Anxiety disorders 39 Schistosomiasis  1 Upper respiratory infections 2 Permanent caries 3 Diarrhoeal diseases 4 Fungal skin diseases 5 Deciduous caries 6 Tension headache 7 Other sense organ diseases 8 Other skin diseases 9 Vitamin A deficiency 10 Pyoderma 11 Scabies   | % change in number of incidence cases (2006–16)  9-3  11-3  8-1  19-3  8-2  8-1  15-9  26-9  2-7   | % change in all-age in all-age incidence rate (2006-16)  -2-8 -1-0 -3-8 -3-9 3-1 12-9 -16-4 9-3 -8-6  | change in a castandardise incidence rate (2006–16)  -1-4  -2-7  1-3  -3-5  1-7  1-3  0-8  4-9  -13-6  3-8  -5-8  |
| 33 Diabetes 35 Edentulism 37 Osteoarthritis 3 1 Upper respiratory infections 2 Permanent caries 3 Diarrhoeal diseases 4 Deciduous caries 5 Fungal skin diseases 6 Tension headache 7 Vitamin A deficiency 8 Hepatitis A 9 Other sense organ diseases 10 Scabies 11 Otitis media 12 Other skin diseases   |   | 31 Anxiety disorders 33 Edentulism 34 Osteoarthritis  1 Upper respiratory infections 2 Permanent caries 3 Diarrhoeal diseases 4 Fungal skin diseases 5 Deciduous caries 6 Tension headache 7 Other sense organ diseases 8 Vitamin A deficiency 9 Other skin diseases 10 Scabies 11 Otitis media  | Mean % change in number of incidence cases (1990-2006) 16-6 25-2 11-8 32-4 -0-3 19-7 26-9 -8-6 44-1 9-2 9-9 24-7  | % change in all-age incidence rate (1990-2006)  -6-6  0-2  -10-5  6-0  -20-1  -4-1  1-6  -26-8  15-4  -12-5  -12-0  -0-2  | change in age-<br>standardised<br>incidence<br>rate<br>(1990-2006)<br>-4-5<br>-4-6<br>-6-6<br>2-3<br>-3-3<br>-6-9<br>1-3<br>-22-7<br>6-5<br>-8-6<br>1-6  |           | 32 Thalassaemia trait 33 Anxiety disorders 39 Schistosomiasis  1 Upper respiratory infections 2 Permanent caries 3 Diarrhoeal diseases 4 Fungal skin diseases 5 Deciduous caries 6 Tension headache 7 Other sense organ diseases 8 Other skin diseases 9 Vitamin A deficiency 10 Pyoderma 11 Scabies 12 Otitis media   | % change in number of incidence cases (2006–16)  9-3  11-3  8-1  19-3  8-2  8-1  15-9  26-9  -6-0  22-9  2-7  8-0  | % change in all-age incidence rate (2006–16)  -2-8 -1-0 -3-8 -1-0 -3-8 -3-9 -3-1 -12-9 -16-4 -9-3 -8-6 -3-9   | change in acstandardise incidence rate (2006–16)  -1-4  -2-7  -3-5  1-7  1-3  -3-3  0-8  4-9  -13-6  3-8  -5-8   |
| 33 Diabetes 35 Edentulism 37 Osteoarthritis 3  1 Upper respiratory infections 2 Permanent caries 3 Diarrhoeal diseases 4 Deciduous caries 5 Fungal skin diseases 6 Tension headache 7 Vitamin A deficiency 8 Hepatitis A 9 Other sense organ diseases 11 Otitis media 12 Other skin diseases   |   | 31 Anxiety disorders 33 Edentulism 34 Osteoarthritis  1 Upper respiratory infections 2 Permanent caries 3 Diarrhoeal diseases 4 Fungal skin diseases 5 Deciduous caries 6 Tension headache 7 Other sense organ diseases 8 Vitamin A deficiency 9 Other skin diseases 10 Scabies 11 Otitis media  | Mean % change in number of incidence cases (1990–2006) 16-6 25-2 11-8 32-4 -0-3 19-7 26-9 -8-6 44-1 9-2 9-9   | % change in all-age incidence rate (1990-2006)  -6-6-6  0-2  -10-5  6-0  -20-1  -4-1  1-6  -26-8  15-4  -12-5  -12-0  | change in age-<br>standardised<br>incidence<br>rate<br>(1990–2006)<br>-4·5<br>-4·6<br>-6·6<br>2·3<br>-3·3<br>-6·9<br>1·3<br>-2·2·7<br>6·5<br>-8·6  |           | 32 Thalassaemia trait 33 Anxiety disorders 39 Schistosomiasis  1 Upper respiratory infections 2 Permanent caries 3 Diarrhoeal diseases 4 Fungal skin diseases 5 Deciduous caries 6 Tension headache 7 Other sense organ diseases 8 Other skin diseases 9 Vitamin A deficiency 10 Pyoderma 11 Scabies   | % change in number of incidence cases (2006–16)  9-3  11-3  8-1  19-3  8-2  8-1  15-9  26-9  2-7   | % change in all-age in all-age incidence rate (2006-16)  -2-8 -1-0 -3-8 -3-9 3-1 12-9 -16-4 9-3 -8-6  | change in a standardise incidence rate (2006–16)  -1-4 -2-7 1-3 -3-5 1-7 1-3 -3-3 0-8 4-9 -13-6 3-8 -5-8   |
| 33 Diabetes 35 Edentulism 37 Osteoarthritis 3  1 Upper respiratory infections 2 Permanent caries 3 Diarrhoeal diseases 4 Deciduous caries 5 Fungal skin diseases 6 Tension headache 7 Vitamin A deficiency 8 Hepatitis A 9 Other sense organ diseases 10 Scabies 11 Otitis media 12 Other skin diseases  |   | 31 Anxiety disorders 33 Edentulism 34 Osteoarthritis  1 Upper respiratory infections 2 Permanent caries 3 Diarrhoeal diseases 4 Fungal skin diseases 5 Deciduous caries 6 Tension headache 7 Other sense organ diseases 8 Vitamin A deficiency 9 Other skin diseases 10 Scabies 11 Otitis media  | Mean % change in number of incidence cases (1990-2006) 16-6 25-2 11-8 32-4 -0-3 19-7 26-9 -8-6 44-1 9-2 9-9 24-7  | % change in all-age incidence rate (1990-2006)  -6-6  0-2  -10-5  6-0  -20-1  -4-1  1-6  -26-8  15-4  -12-5  -12-0  -0-2  | change in age-<br>standardised<br>incidence<br>rate<br>(1990-2006)<br>-4-5<br>-4-6<br>-6-6<br>2-3<br>-3-3<br>-6-9<br>1-3<br>-22-7<br>6-5<br>-8-6<br>1-6  |           | 32 Thalassaemia trait 33 Anxiety disorders 39 Schistosomiasis  1 Upper respiratory infections 2 Permanent caries 3 Diarrhoeal diseases 4 Fungal skin diseases 5 Deciduous caries 6 Tension headache 7 Other sense organ diseases 8 Other skin diseases 9 Vitamin A deficiency 10 Pyoderma 11 Scabies 12 Otitis media   | % change in number of incidence cases (2006–16)  9-3  11-3  8-1  19-3  8-2  8-1  15-9  26-9  -6-0  22-9  2-7  8-0  | % change in all-age incidence rate (2006–16)  -2-8 -1-0 -3-8 -1-0 -3-8 -3-9 -3-1 -12-9 -16-4 -9-3 -8-6 -3-9   | change in acstandardise incidence rate (2006–16)  -1-4  -2-7  -3-5  1-7  1-3  -3-3  0-8  4-9  -13-6  3-8  -5-8   |
| 33 Diabetes 35 Edentulism 37 Osteoarthritis 3  1 Upper respiratory infections 2 Permanent caries 3 Diarrhoeal diseases 4 Deciduous caries 5 Fungal skin diseases 6 Tension headache 7 Vitamin A deficiency 8 Hepatitis A 9 Other sense organ diseases 10 Scabies 11 Ottitis media 12 Other skin diseases 13 Acne vulgaris 14 Dermatitis  |   | 31 Anxiety disorders 33 Edentulism 34 Osteoarthritis  1 Upper respiratory infections 2 Permanent caries 3 Diarrhoeal diseases 4 Fungal skin diseases 5 Deciduous caries 6 Tension headache 7 Other sense organ diseases 8 Vitamin A deficiency 9 Other skin diseases 11 Ottits media 12 Acne vulgaris 13 Pyoderma  | Mean % change in number of incidence cases (1990–2006) 16-6 25-2 11-8 32-4 -0-3 19-7 26-9 -8-6 44-1 9-2 9-9 24-7 35-5 30-7  | % change in all-age incidence rate (1990-2006)  -6-6  0-2  -10-5  6-0  -20-1  -4-1  1-6  2-26-8  15-4  -12-5  -12-0  8-5  4-7   | change in age-<br>standardised<br>incidence<br>rate<br>(1990–2006)<br>-4-5<br>-4-6<br>-6-6<br>2-3<br>-3-3<br>-6-9<br>1-3<br>-2-2-7<br>6-5<br>-8-6<br>1-6<br>4-3<br>2-7   |           | 32 Thalassaemia trait 33 Anxiety disorders 39 Schistosomiasis  1 Upper respiratory infections 2 Permanent caries 3 Diarrhoeal diseases 4 Fungal skin diseases 5 Deciduous caries 6 Tension headache 7 Other sense organ diseases 9 Vitamin A deficiency 10 Pyoderma 11 Scabies 12 Otitis media 13 Dermatitis   | % change in number of incidence cases (2006–16) 9-3 11-3 8-1 19-3 8-2 8-1 15-9 26-9 2-7 8-0 14-0 4-5   | % change in all-age in all-age incidence rate (2006–16)  -2-8 -1-0 -3-8 -1-0 -3-8 -3-9 3-1 12-9 -16-4 9-3 -8-6 -3-9 1-4   | change in acstandardise incidence rate (2006-16)  -1-4  -2-7  -3-5  1-7  1-3  -3-3  0-8  4-9  -13-6  3-8  -5-8  1-4  -0-3  |
| 33 Diabetes 35 Edentulism 37 Osteoarthritis 3  1 Upper respiratory infections 2 Permanent caries 3 Diarrhoeal diseases 4 Deciduous caries 5 Fungal skin diseases 6 Tension headache 7 Vitamin A deficiency 8 Hepatitis 9 Other sense organ diseases 10 Scabies 11 Otitis media 12 Other skin diseases 13 Acne vulgaris 14 Dermatitis 15 Pyoderma   |   | 31 Anxiety disorders 33 Edentulism 34 Osteoarthritis  1 Upper respiratory infections 2 Permanent caries 3 Diarrhoeal diseases 5 Deciduous caries 6 Tension headache 7 Other sense organ diseases 8 Vitamin A deficiency 9 Other skin diseases 10 Scabies 11 Otitis media 12 Acne vulgaris 13 Pyoderma 14 Dermatitis 15 Hepatitis A   | Mean % change in number of incidence cases (1990-2006) 16-6 25-2 11-8 32-4 -0-3 19-7 26-9 -8-6 44-1 9-2 9-9 24-7 35-5 30-7 -34-0  | % change in all-age incidence rate (1990-2006)  -6-6 0-2 -10-5 6-0 -20-1 1-4-1 1-6 -26-8 15-4 -12-5 -12-0 -0-2 8-5 4-7 -47-2  | change in age-<br>standardised<br>incidence<br>rate<br>(1990–2006)<br>-4·5<br>-4·6<br>-6·6<br>-2·3<br>-3·3<br>-6·9<br>1·3<br>-2·2·7<br>6·5<br>-8·6<br>1·6<br>4·3<br>2·7<br>-0·4<br>-35·4   |           | 32 Thalassaemia trait 33 Anxiety disorders 39 Schistosomiasis  1 Upper respiratory infections 2 Permanent caries 3 Diarrhoeal diseases 4 Fungal skin diseases 5 Deciduous caries 6 Tension headache 7 Other sense organ diseases 9 Vitamin A deficiency 10 Pyoderma 11 Scabies 12 Otitis media 13 Dermatitis 14 Acne vulgaris 15 Interstitial nephritis and UTI  | % change in number of incidence cases (2006–16) 9-3 11-3 8-1 19-3 8-2 8-1 15-9 26-9 -6-0 22-9 2-7 8-0 14-0 4-5 14-3  | % change in all-age in all-age incidence rate (2006-16)  -2-8 -1-0 -3-8 -6-1 -3-8 -3-9 3-1 12-9 -16-4 9-3 -8-6 -3-9 1-4 -7-1  | change in a castandardisse incidence rate (2006–16)  -1-4  -2-7  1-3  1-3  0-8  4-9  -13-6  3-8  -5-8  1-4  -0-3  2-8  1-1   |
| 33 Diabetes 35 Edentulism 37 Osteoarthritis  B  1 Upper respiratory infections 2 Permanent caries 3 Diarrhoeal diseases 4 Deciduous caries 5 Fungal skin diseases 6 Tension headache 7 Vitamin A deficiency 8 Hepatitis A 9 Other sense organ diseases 10 Scabies 11 Otitis media 12 Other skin diseases 13 Acne vulgaris 14 Dermatitis 15 Pyoderma 16 Interstitial nephritis and UTI  |   | 31 Anxiety disorders 33 Edentulism 34 Osteoarthritis  1 Upper respiratory infections 2 Permanent caries 3 Diarrhoeal diseases 4 Fungal skin diseases 6 Tension headache 7 Other sense organ diseases 8 Vitamin A deficiency 9 Other skin diseases 10 Scabies 11 Otitis media 12 Acne vulgaris 13 Pyoderma 14 Dermatitis 15 Hepatitis A 16 Interstitial nephritis and UTI   | Mean % change in number of incidence cases (1990–2006) 16-6 25-2 11-8 32-4 -0-3 19-7 26-9 -8-6 44-1 9-2 9-9 24-7 35-5 30-7 -34-0 27-6   | % change in all-age incidence rate (1990-2006)  -6-6  0-2  -10-5  6-0  -20-1  -4-1  1-6  -26-8  15-4  -12-5  -12-0  -0-2  8-5  4-7  -47-2  2-1  | change in age-<br>standardised<br>incidence<br>rate<br>(1990–2006)<br>-4·5<br>-4·6<br>-6·6<br>-2·3<br>-3·3<br>-6·9<br>1·3<br>-2·2·7<br>-6·5<br>-8·6<br>1·6<br>4·3<br>2·7<br>-0·4   |           | 32 Thalassaemia trait 33 Anxiety disorders 39 Schistosomiasis  1 Upper respiratory infections 2 Permanent caries 3 Diarrhoeal diseases 4 Fungal skin diseases 5 Deciduous caries 6 Tension headache 7 Other sense organ diseases 8 Other skin diseases 19 Vitamin A deficiency 10 Pyoderma 11 Scabies 12 Otitis media 13 Dermatitis 14 Acne vulgaris 15 Interstitial nephritis and UTI 16 Lower respiratory infections   | % change in number of incidence cases (2006–16)  9-3  11-3  8-1  19-3  8-2  8-1  15-9  26-9  2-7  8-0  14-0  4-5  14-3  22-3   | % change in all-age incidence rate (2006-16)  -2-8 -1-0 -3-8 -6-1 -3-8 -3-9 3-1 12-9 -16-4 9-3 -8-6 -3-9 1-4 -7-1 1-6 8-8   | change in a catalander incidence rate (2006–16)  -1-4  -2-7  1-3  -3-5  1-7  1-3  -3-3  0-8  4-9  -13-6  3-8  -5-8  1-4  -0-3  2-8  1-1  6-1   |
| 33 Diabetes 35 Edentulism 37 Osteoarthritis  B  1 Upper respiratory infections 2 Permanent caries 3 Diarrhoeal diseases 4 Deciduous caries 5 Fungal skin diseases 6 Tension headache 7 Vitamin A deficiency 8 Hepatitis A 9 Other sense organ diseases 10 Scabies 11 Otitis media 12 Other skin diseases 13 Acne vulgaris 14 Dermatitis 15 Pyoderma 16 Intersititial nephritis and UTI 17 Lower respiratory infections   |   | 31 Anxiety disorders 33 Edentulism 34 Osteoarthritis  1 Upper respiratory infections 2 Permanent caries 3 Diarrhoeal diseases 4 Fungal skin diseases 5 Deciduous caries 6 Tension headache 7 Other sense organ diseases 8 Vitamin A deficiency 9 Other skin diseases 10 Scabies 11 Otitis media 12 Acne vulgaris 13 Pyoderma 14 Dermatitis 15 Hepatitis A 16 Interstitial nephritis and UTI 17 Lower respiratory infections  | Mean % change in number of incidence cases (1990-2006) 16-6 25-2 11-8 32-4 -0-3 19-7 26-9 -8-6 44-1 9-2 9-9 24-7 35-5 30-7 -34-0 27-6 12-9  | % change in all-age incidence rate (1990-2006)  -6-6  0-2  -10-5  6-0  -20-1  -4-1  1-6  -26-8  15-4  -12-5  -12-0  -0-2  8-5  4-7  -47-2  2-1  -9-6  | change in age-<br>standardised<br>incidence<br>rate<br>(1990-2006)<br>-4-5<br>-4-6<br>-6-6<br>2-3<br>-3-3<br>-6-9<br>1-3<br>-22-7<br>6-5<br>-8-6<br>1-6<br>4-3<br>2-7<br>-0-4<br>-0-1  |           | 32 Thalassaemia trait 33 Anxiety disorders 39 Schistosomiasis  1 Upper respiratory infections 2 Permanent caries 3 Diarrhoeal diseases 4 Fungal skin diseases 5 Deciduous caries 6 Tension headache 7 Other sense organ diseases 8 Other skin diseases 9 Vitamin A deficiency 10 Pyoderma 11 Scabies 12 Otitis media 13 Dermatitis 14 Acne vulgaris 15 Interstitial nephritis and UTI 16 Lower respiratory infections 17 Other musculoskeletal disorders   | % change in number of incidence cases (2006–16)  9-3  11-3  8-1  19-3  8-2  8-1  15-9  26-9  -6-0  22-9  2-7  8-0  14-0  4-5  14-3  22-3   | % change in all-age in all-age incidence rate (2006–16)  -2-8 -1-0 -3-8 -1-0 -3-8 -3-9 3-1 12-9 -16-4 9-3 -8-6 -3-9 1-4 -7-1 1-6 8-8 3-8  | change in agstandardises incidence rate (2006–16)  -1-4  -2-7  -3-5  1-7  1-3  -3-3  0-8  4-9  -13-6  3-8  -5-8  1-4  -0-3  2-8  1-1  6-1  -3-1  |
| 33 Diabetes 35 Edentulism 37 Osteoarthritis 36  1 Upper respiratory infections 2 Permanent caries 3 Diarrhoeal diseases 4 Deciduous caries 5 Fungal skin diseases 6 Tension headache 7 Vitamin A deficiency 8 Hepatitis A 9 Other sense organ diseases 10 Scabies 11 Otitis media 12 Other skin diseases 13 Acne vulgaris 14 Dermatitis 15 Pyoderma 16 Interstitial nephritis and UTI 17 Lower respiratory infections 18 Viral skin diseases   |   | 31 Anxiety disorders 33 Edentulism 34 Osteoarthritis  1 Upper respiratory infections 2 Permanent caries 3 Diarrhoeal diseases 4 Fungal skin diseases 5 Deciduous caries 6 Tension headache 7 Other sense organ diseases 8 Vitamin A deficiency 9 Other skin diseases 10 Scabies 11 Otitis media 12 Acne vulgaris 13 Pyoderma 14 Dermatitis 15 Hepatitis A 16 Interstitial nephritis and UTI 17 Lower respiratory infections 18 Other musculoskeletal disorders   | Mean % change in number of incidence cases (1990-2006) 16-6 25-2 11-8 32-4 -0-3 19-7 26-9 -8-6 44-1 9-2 9-9 30-7 34-0 27-6 12-9 42-9  | % change in all-age incidence rate (1990-2006)  -6-6  0-2  -10-5  6-0  -20-1  -4-1  1-6  -26-8  15-4  -12-5  -12-0  -0-2  8-5  4-7  -4-7-2  2-1  -9-6  14-4   | change in age-<br>standardised incidence rate (1990–2006)  -4-5 -4-6 -6-6 2-3 -3-3 -6-9 1-3 -22-7 6-5 -8-6 1-6 4-3 2-7 -0-4 3-35-4 0-1 -4-9 3-5  |           | 32 Thalassaemia trait 33 Anxiety disorders 39 Schistosomiasis  1 Upper respiratory infections 2 Permanent caries 3 Diarrhoeal diseases 4 Fungal skin diseases 5 Deciduous caries 6 Tension headache 7 Other sense organ diseases 9 Vitamin A deficiency 10 Pyoderma 11 Scabies 12 Otitis media 13 Dermatitis 14 Acne vulgaris 15 Interstitial nephritis and UTI 16 Lower respiratory infections 17 Other musculoskeletal disorders 18 Viral skin diseases  | % change in number of incidence cases (2006–16)  9-3  11-3  8-1  19-3  8-2  8-1  15-9  26-9  -6-0  22-9  2-7  8-0  14-0  4-5  14-3  22-3  16-7  9-5  | % change in all-age in all-age in all-age incidence rate (2006–16)  -2-8 -1-0 -3-8 -1-0 -3-8 -3-9 3-1 12-9 -16-4 9-3 -8-6 -3-9 1-4 -7-1 1-6 8-8 3-8 3-8 -2-6  | change in agstandardises incidence rate (2006–16)  -1-4  -2-7  -3-5  1-7  1-3  -3-3  0-8  4-9  -13-6  3-8  1-4  -0-3  2-8  1-1  6-1  -3-1  -0-2  |
| 33 Diabetes 35 Edentulism 37 Osteoarthritis 3 3 Diarrhoard infections 2 Permanent caries 3 Diarrhoeal diseases 4 Deciduous caries 5 Fungal skin diseases 6 Tension headache 7 Vitamin A deficiency 8 Hepatitis A 9 Other sense organ diseases 10 Scabies 11 Ottitis media 12 Other skin diseases 13 Acne vulgaris 14 Dermatitis 15 Pyoderma 16 Interstitial nephritis and UTI 11 Lower respiratory infections 18 Viral skin diseases   |   | 31 Anxiety disorders 33 Edentulism 34 Osteoarthritis  1 Upper respiratory infections 2 Permanent caries 3 Joarnhoeal diseases 4 Fungal skin diseases 5 Deciduous caries 6 Tension headache 7 Other sense organ diseases 8 Vitamin A deficiency 9 Other skin diseases 10 Scabies 11 Otitis media 12 Acne vulgaris 13 Pyoderma 14 Dermatitis 15 Hepatitis A 16 Interstitial nephritis and UTI 7 Lower respiratory infections 18 Other musculoskeletal disorders 19 Viral skin diseases   | Mean % change in number of incidence cases (1990-2006) 16-6 25-2 11-8 32-4 -0-3 19-7 26-9 -8-6 44-1 9-2 9-9 24-7 33-5 30-7 -34-0 27-6 12-9 42-9 20-9  | % change in all-age incidence rate (1990-2006)  -6-6  0-2  -10-5  6-0  -20-1  -4-1  1-6  -26-8  15-4  -12-5  -12-0  -0-2  8-5  4-7  -47-2  2-1  -9-6  14-4  -3-2  | change in age-<br>standardised incidence rate (1990–2006)   -4·5   -4·6   -6·6   2·3   -3·3   -6·9   1·3   -2·2·7   6·5   -8·6   1·6   4·3   2·7   -0·4   -35·4   0·1   -4·9   3·5   -0·3  |           | 32 Thalassaemia trait 33 Anxiety disorders 39 Schistosomiasis  1 Upper respiratory infections 2 Permanent caries 3 Diarrhoeal diseases 4 Fungal skin diseases 5 Deciduous caries 6 Tension headache 7 Other sense organ diseases 9 Vitamin A deficiency 10 Pyoderma 11 Scabies 12 Otitis media 13 Dermatitis 14 Acne vulgaris 15 Interstitial nephritis and UTI 16 Lower respiratory infections 17 Other musculoskeletal disorders 18 Viral skin diseases  | % change in number of incidence cases (2006–16)   9-3   11-3   8-1   19-3   8-2   8-1   15-9   26-9   2-7   8-0   14-0   4-5   14-3   22-3   16-7   9-5   11-1   | % change in all-age in all-age in all-age incidence rate (2006-16)  -2-8 -1-0 -3-8 -6-1 -3-8 -3-9 3-1 12-9 -16-4 9-3 -8-6 -3-9 1-4 -7-1 1-6 8-8 8-8 -2-6 -1-2   | change in a captandardise incidence rate (2006–16)  -1-4  -2-7  -3-5  1-7  1-3  -3-3  0-8  4-9  -13-6  3-8  -5-8  1-4  -0-3  2-8  1-1  -0-1  -3-1  -0-2  |
| 33 Diabetes 35 Edentulism 37 Osteoarthritis 3 3 Diabetes 38 4 Upper respiratory infections 2 Permanent caries 3 Diarrhoeal diseases 4 Deciduous caries 5 Fungal skin diseases 6 Tension headache 7 Vitamin A deficiency 8 Hepatitis A 9 Other sense organ diseases 10 Scabies 11 Otitis media 12 Other skin diseases 13 Acne vulgaris 14 Dermatitis 15 Pyoderma 16 Interstitial nephritis and UTI 71 Lower respiratory infections 18 Viral skin diseases 19 Other musculoskeletal disorders 20 Hepatitis B   |   | 31 Anxiety disorders 33 Edentulism 34 Osteoarthritis  1 Upper respiratory infections 2 Permanent caries 3 Diarrhoeal diseases 4 Fungal skin diseases 6 Tension headache 7 Other sense organ diseases 8 Vitamin A deficiency 9 Other skin diseases 10 Scabies 11 Otitis media 12 Acne vulgaris 13 Pyoderma 14 Dermatitis 15 Hepatitis A 16 Interstitial nephritis and UTI 17 Lower respiratory infections 18 Other musculoskeletal disorders 19 Viral skin diseases   | Mean % change in number of incidence cases (1990–2006) 16-6 25-2 11-8 32-4 -0-3 19-7 26-9 -8-6 44-1 9-2 9-9 24-7 35-5 30-7 -34-0 27-6 12-9 42-9 20-9 31-3   | % change in all-age incidence rate (1990-2006)  -6-6-6  0-2  -10-5  6-0  -20-1  -4-1  1-6  -26-8  15-4  -12-5  -12-0  -0-2  8-5  4-7  -47-2  2-1  -9-6  14-4  -3-2  5-1   | change in age-<br>standardised incidence rate (1990–2006)  -4·5 -4·6 -6·6 -2·3 -3·3 -6·9 1·3 -2·2·7 -6·5 -8·6 1·6 4·3 2·7 -0·4 -35·4 0·1 -4·9 3·5 -0·3 15·7  |           | 32 Thalassaemia trait 33 Anxiety disorders 39 Schistosomiasis  1 Upper respiratory infections 2 Permanent caries 3 Diarrhoeal diseases 4 Fungal skin diseases 5 Deciduous caries 6 Tension headache 7 Other sense organ diseases 8 Other skin diseases 12 Otitis media 11 Scabies 12 Otitis media 13 Dermatitis 14 Acne vulgaris 15 Interstitial nephritis and UTI 16 Lower respiratory infections 17 Other musculoskeletal disorders 18 Viral skin diseases 19 Major depression 20 Low back pain  | % change in number of incidence cases (2006–16)  9-3  11-3  8-1  19-3  8-2  8-1  15-9  26-9  2-7  8-0  14-0  4-5  14-3  22-3  16-7  9-5  11-1  | % change in all-age in all-age in all-age incidence rate (2006-16)  -2-8 -1-0 -3-8 -3-9 3-1 12-9 -16-4 9-3 -8-6 -3-9 1-4 -7-1 1-6 8-8 3-8 3-8 -2-6 -1-2   | change in a castandardise incidence rate (2006–16)  -1-4  -2-7  1-3  -3-5  1-7  1-3  0-8  4-9  -13-6  3-8  -5-8  1-4  -0-3  2-8  1-1  -0-1  -3-1   |
| 33 Diabetes 35 Edentulism 37 Osteoarthritis  B  1 Upper respiratory infections 2 Permanent caries 3 Diarrhoeal diseases 4 Deciduous caries 5 Fungal skin diseases 6 Tension headache 7 Vitamin A deficiency 8 Hepatitis A 9 Other sense organ diseases 10 Scabies 11 Otitis media 12 Other skin diseases 13 Acne vulgaris 14 Dermatitis 15 Pyoderma 16 Interstitial nephritis and UTI 17 Lower respiratory infections 18 Viral skin diseases 19 Other musculoskeletal disorders 20 Hepatitis B   |   | 31 Anxiety disorders 33 Edentulism 34 Osteoarthritis  1 Upper respiratory infections 2 Permanent caries 3 Joarnhoeal diseases 4 Fungal skin diseases 5 Deciduous caries 6 Tension headache 7 Other sense organ diseases 8 Vitamin A deficiency 9 Other skin diseases 10 Scabies 11 Otitis media 12 Acne vulgaris 13 Pyoderma 14 Dermatitis 15 Hepatitis A 16 Interstitial nephritis and UTI 7 Lower respiratory infections 18 Other musculoskeletal disorders 19 Viral skin diseases   | Mean % change in number of incidence cases (1990-2006) 16-6 25-2 11-8 32-4 -0-3 19-7 26-9 -8-6 44-1 9-2 9-9 24-7 33-5 30-7 -34-0 27-6 12-9 42-9 20-9  | % change in all-age incidence rate (1990-2006)  -6-6  0-2  -10-5  6-0  -20-1  -4-1  1-6  -26-8  15-4  -12-5  -12-0  -0-2  8-5  4-7  -47-2  2-1  -9-6  14-4  -3-2  | change in age-<br>standardised incidence rate (1990–2006)   -4·5   -4·6   -6·6   2·3   -3·3   -6·9   1·3   -2·2·7   6·5   -8·6   1·6   4·3   2·7   -0·4   -35·4   0·1   -4·9   3·5   -0·3  |           | 32 Thalassaemia trait 33 Anxiety disorders 39 Schistosomiasis  1 Upper respiratory infections 2 Permanent caries 3 Diarrhoeal diseases 4 Fungal skin diseases 5 Deciduous caries 6 Tension headache 7 Other sense organ diseases 8 Other skin diseases 9 Vitamin A deficiency 10 Pyoderma 11 Scabies 12 Otitis media 13 Dermatitis 14 Acne vulgaris 15 Interstitial nephritis and UTI 16 Lower respiratory infections 17 Other musculoskeletal disorders 18 Viral skin diseases 19 Major depression 20 Low back pain 21 Malaria  | % change in number of incidence cases (2006–16)   9-3   11-3   8-1   19-3   8-2   8-1   15-9   26-9   2-7   8-0   14-0   4-5   14-3   22-3   16-7   9-5   11-1   | % change in all-age in all-age in all-age incidence rate (2006-16)  -2-8 -1-0 -3-8 -6-1 -3-8 -3-9 3-1 12-9 -16-4 9-3 -8-6 -3-9 1-4 -7-1 1-6 8-8 8-8 -2-6 -1-2   | change in a captandardise incidence rate (2006–16)  -1-4  -2-7  -3-5  1-7  1-3  -3-3  0-8  4-9  -13-6  3-8  -5-8  1-4  -0-3  2-8  1-1  -0-1  -3-1  -0-2  |
| 33 Diabetes 35 Edentulism 37 Osteoarthritis  B  1 Upper respiratory infections 2 Permanent caries 3 Diarrhoeal diseases 4 Deciduous caries 5 Fungal skin diseases 6 Tension headache 7 Vitamin A deficiency 8 Hepatitis A  |   | 31 Anxiety disorders 33 Edentulism 34 Osteoarthritis  1 Upper respiratory infections 2 Permanent caries 3 Diarrhoeal diseases 4 Fungal skin diseases 6 Tension headache 7 Other sense organ diseases 8 Vitamin A deficiency 9 Other skin diseases 10 Scabies 11 Otitis media 12 Acne vulgaris 13 Pyoderma 14 Dermatitis 15 Hepatitis A 16 Interstitial nephritis and UTI 17 Lower respiratory infections 18 Other musculoskeletal disorders 19 Viral skin diseases   | Mean % change in number of incidence cases (1990–2006) 16-6 25-2 11-8 32-4 -0-3 19-7 26-9 -8-6 44-1 9-2 9-9 24-7 35-5 30-7 -34-0 27-6 12-9 42-9 20-9 31-3   | % change in all-age incidence rate (1990-2006)  -6-6-6  0-2  -10-5  6-0  -20-1  -4-1  1-6  -26-8  15-4  -12-5  -12-0  -0-2  8-5  4-7  -47-2  2-1  -9-6  14-4  -3-2  5-1   | change in age-<br>standardised incidence rate (1990–2006)  -4·5 -4·6 -6·6 -2·3 -3·3 -6·9 1·3 -2·2·7 -6·5 -8·6 1·6 4·3 2·7 -0·4 -35·4 0·1 -4·9 3·5 -0·3 15·7  |           | 32 Thalassaemia trait 33 Anxiety disorders 39 Schistosomiasis  1 Upper respiratory infections 2 Permanent caries 3 Diarrhoeal diseases 4 Fungal skin diseases 5 Deciduous caries 6 Tension headache 7 Other sense organ diseases 8 Other skin diseases 12 Otitis media 11 Scabies 12 Otitis media 13 Dermatitis 14 Acne vulgaris 15 Interstitial nephritis and UTI 16 Lower respiratory infections 17 Other musculoskeletal disorders 18 Viral skin diseases 19 Major depression 20 Low back pain  | % change in number of incidence cases (2006–16)  9-3  11-3  8-1  19-3  8-2  8-1  15-9  26-9  2-7  8-0  14-0  4-5  14-3  22-3  16-7  9-5  11-1  | % change in all-age in all-age in all-age incidence rate (2006-16)  -2-8 -1-0 -3-8 -3-9 3-1 12-9 -16-4 9-3 -8-6 -3-9 1-4 -7-1 1-6 8-8 3-8 3-8 -2-6 -1-2   | change in ag standardisse incidence rate (2006–16)  -1-4  -2-7  -3-5  1-7  1-3  -3-3  0-8  4-9  -13-6  3-8  -5-8  1-4  -0-3  2-8  1-1  -0-1  -3-1  |
| 33 Diabetes 35 Edentulism 37 Osteoarthritis  B  1 Upper respiratory infections 2 Permanent caries 3 Diarrhoeal diseases 4 Deciduous caries 5 Fungal skin diseases 6 Tension headache 7 Vitamin A deficiency 8 Hepatitis A 9 Other sense organ diseases 10 Scabies 11 Otitis media 12 Other skin diseases 13 Acne vulgaris 14 Dermatitis 15 Pyoderma 16 Interstitial nephritis and UTI 17 Lower respiratory infections 18 Viral skin diseases 19 Other musculoskeletal disorders 20 Hepatitis B 21 Malaria 22 Major depression  |   | 31 Anxiety disorders 33 Edentulism 34 Osteoarthritis  1 Upper respiratory infections 2 Permanent caries 3 Diarrhoeal diseases 4 Fungal skin diseases 5 Deciduous caries 6 Tension headache 7 Other sense organ diseases 8 Vitamin A deficiency 9 Other skin diseases 10 Scabies 11 Otitis media 12 Acne vulgaris 13 Pyoderma 14 Dermatitis 15 Hepatitis A 16 Interstitial nephritis and UTI 17 Lower respiratory infections 18 Other musculoskeletal disorders 19 Viral skin diseases 20 Malaria 21 Major depression   | Mean % change in number of incidence cases (1990–2006) 16-6 25-2 11-8 32-4 -0-3 19-7 26-9 -8-6 44-1 9-2 9-9 24-7 35-5 30-7 -34-0 27-6 12-9 42-9 20-9 31-3 31-5                                      | % change in cidence rate (1990-2006)  -6-6  0-2  -10-5  6-0  -20-1  -4-1  1-6  -26-8  15-4  -12-5  -12-0  -0-2  8-5  4-7  -47-2  2-1  -9-6  14-4  -3-2  5-1  5-3  | change in age-<br>standardised incidence rate (1990–2006)  -4-5 -4-6 -6-6 -3-3 -3-3 -6-9 1-3 -22-7 -8-6 1-6 4-3 2-7 -0-4 -35-4 0-1 -4-9 3-5 -0-3 15-7 -1-9   |           | 32 Thalassaemia trait 33 Anxiety disorders 39 Schistosomiasis  1 Upper respiratory infections 2 Permanent caries 3 Diarrhoeal diseases 4 Fungal skin diseases 5 Deciduous caries 6 Tension headache 7 Other sense organ diseases 8 Other skin diseases 9 Vitamin A deficiency 10 Pyoderma 11 Scabies 12 Otitis media 13 Dermatitis 14 Acne vulgaris 15 Interstitial nephritis and UTI 16 Lower respiratory infections 17 Other musculoskeletal disorders 18 Viral skin diseases 19 Major depression 20 Low back pain 21 Malaria  | % change in number of incidence cases (2006–16)  9-3  11-3  8-1  19-3  8-2  8-1  15-9  26-9  2-7  8-0  14-0  4-5  14-3  22-3  16-7  9-5  11-1  17-9 12-7   | % change in all-age in all-age incidence rate (2006-16)  -2-8 -1-0 -3-8 -3-9 3-1 12-9 -16-4 9-3 -8-6 -3-9 1-4 -7-1 1-6 8-8 3-8 -2-6 -1-2 4-8  | change in a catalander incidence rate (2006–16)  -1-4  -2-7  1-3  -3-5  1-7  1-3  -3-3  0-8  4-9  -13-6  3-8  -5-8  1-4  -0-3  2-8  1-1  6-1  -3-1  -0-2  -5-1  -2-2  -18-3  |
| 33 Diabetes 35 Edentulism 37 Osteoarthritis  B  1 Upper respiratory infections 2 Permanent caries 3 Diarrhoeal diseases 4 Deciduous caries 5 Fungal skin diseases 6 Tension headache 7 Vitamin A deficiency 8 Hepatitis A 9 Other sense organ diseases 10 Scabies 11 Otitis media 12 Other skin diseases 13 Acne vulgaris 14 Dermatitis 15 Pyoderma 16 Interstitial nephritis and UTI 17 Lower respiratory infections 18 Viral skin diseases 19 Other musculoskeletal disorders 20 Hepatitis B 21 Malaria 22 Major depression 23 Low back pain   |   | 31 Anxiety disorders 33 Edentulism 34 Osteoarthritis  1 Upper respiratory infections 2 Permanent caries 3 Diarrhoeal diseases 4 Fungal skin diseases 5 Deciduous caries 6 Tension headache 7 Other sense organ diseases 8 Vitamin A deficiency 9 Other skin diseases 10 Scabies 11 Otitis media 12 Acne vulgaris 13 Pyoderma 14 Dermatitis 15 Hepatitis A 16 Interstitial nephritis and UTI 17 Lower respiratory infections 18 Other musculoskeletal disorders 19 Viral skin diseases 20 Malaria 21 Major depression 22 Low back pain 23 Falls   | Mean % change in number of incidence cases (1990–2006) 16-6 25-2 11-8 32-4 -0-3 19-7 26-9 -8-6 44-1 9-2 9-9 17-5 30-7 -34-0 27-6 12-9 42-9 20-9 31-3 31-5 23-7 21-1                                 | % change in all-age incidence rate (1990-2006)  -6-6  0-2  -10-5  6-0  -20-1  -4-1  1-6  -26-8  15-4  -12-5  -12-0  -0-2  8-5  4-7  -47-2  2-1  14-4  -3-2  5-1  5-3  -0-9  -3-1  | change in age-<br>standardised incidence rate (1990–2006)   -4-5   -4-6   -6-6   2-3   -3-3   -6-9   1-3   -22-7   6-5   -8-6   1-6   4-3   2-7   -0-4   -35-4   0-1   -4-9   3-5   -0-3   15-7   -1-9   -10-9   -5-1                              |           | 32 Thalassaemia trait 33 Anxiety disorders 39 Schistosomiasis  1 Upper respiratory infections 2 Permanent caries 3 Diarrhoeal diseases 4 Fungal skin diseases 5 Deciduous caries 6 Tension headache 7 Other sense organ diseases 9 Vitamin A deficiency 10 Pyoderma 11 Scabies 12 Otitis media 13 Dermatitis 14 Acne vulgaris 15 Interstitial nephritis and UTI 16 Lower respiratory infections 17 Other musculoskeletal disorders 18 Viral skin diseases 19 Major depression 20 Low back pain 21 Malaria 22 Falls 23 Gonorrhoea   | % change in number of incidence cases (2006–16)   9-3   11-3   8-1   19-3   8-2   8-1   15-9   26-9   2-7   8-0   14-0   4-5   14-3   22-3   16-7   9-5   11-1   17-9   22-8   21-2  | % change in all-age in all-age in all-age incidence rate (2006-16)  -2-8 -1-0 -3-8 -1-0 -3-8 -3-9 3-1 12-9 -16-4 9-3 -8-6 -3-9 1-4 -7-1 1-6 8-8 3-8 -2-6 -1-2 4-8 -22-4 9-3 7-8                                     | change in a captandardise incidence rate (2006–16)  -1-4  -2-7  -3-5  1-7  1-3  -3-3  0-8  4-9  -13-6  3-8  -5-8  1-4  -0-3  2-8  1-1  -0-1  -0-2  -18-3  5-0  9-6   |
| 33 Diabetes 35 Edentulism 37 Osteoarthritis  B  1 Upper respiratory infections 2 Permanent caries 3 Diarrhoeal diseases 4 Deciduous caries 5 Fungal skin diseases 6 Tension headache 7 Vitamin A deficiency 8 Hepatitis A 9 Other sense organ diseases 10 Scabies 11 Otitis media 12 Other skin diseases 13 Acne vulgaris 14 Dermatitis 15 Pyoderma 16 Interstitial nephritis and UTI 17 Lower respiratory infections 18 Viral skin diseases 19 Other musculoskeletal disorders 20 Hepatitis B 21 Malaria 22 Major depression 23 Low back pain 24 Falls  |   | 31 Anxiety disorders 33 Edentulism 34 Osteoarthritis  1 Upper respiratory infections 2 Permanent caries 3 Diarrhoeal diseases 4 Fungal skin diseases 5 Deciduous caries 6 Tension headache 7 Other sense organ diseases 8 Vitamin A deficiency 9 Other skin diseases 10 Scabies 11 Otitis media 12 Acne vulgaris 13 Pyoderma 14 Dermatitis 15 Hepatitis A 16 Interstitial nephritis and UTI 7 Lower respiratory infections 18 Other musculoskeletal disorders 19 Viral skin diseases 20 Malaria 21 Major depression 22 Low back pain 23 Falls  | Mean % change in number of incidence cases (1990-2006) 16-6 25-2 11-8 32-4 -0-3 19-7 26-9 -8-6 44-1 9-2 9-9 24-7 35-5 30-7 -34-0 27-6 12-9 42-9 20-9 31-3 31-5 23-7 21-1 40-6                       | % change in all-age incidence rate (1990-2006)  -6-6-6  0-2  -10-5  6-0  -20-1  -4-1  1-6  -26-8  15-4  -12-5  -12-0  -0-2  8-5  4-7  -47-2  2-1  -9-6  14-4  -3-2  5-1  5-3  -0-9  -3-3-1  12-6                        | change in age-<br>standardised incidence rate (1990–2006)  -4·5 -4·6 -6·6 -2·3 -3·3 -6·9 1·3 -2·2·7 -6·5 -8·6 1·6 4·3 2·7 -0·4 -35·4 0·1 -4·9 3·5 -0·3 15·7 -1·9 -10·9 -5·1 8·3  |           | 32 Thalassaemia trait 33 Anxiety disorders 39 Schistosomiasis  1 Upper respiratory infections 2 Permanent caries 3 Diarrhoeal diseases 4 Fungal skin diseases 5 Deciduous caries 6 Tension headache 7 Other sense organ diseases 9 Vitamin A deficiency 10 Pyoderma 11 Scabies 12 Otitis media 13 Dermatitis 14 Acne vulgaris 15 Interstitial nephritis and UTI 16 Lower respiratory infections 17 Other musculoskeletal disorders 18 Viral skin diseases 19 Major depression 20 Low back pain 21 Malaria 21 Falls 23 Gonorrhoea 24 Premenstrual syndrome  | % change in number of incidence cases (2006–16)   9-3   11-3   8-1   19-3   8-2   8-1   15-9   26-9   2-7   8-0   14-3   22-3   16-7   9-5   11-1   17-9   -12-7   22-8   21-2   6-5   | % change in all-age in all-age in all-age in all-age incidence rate (2006-16)  -2-8 -1-0 -3-8 -1-0 -3-8 -3-9 3-1 12-9 -16-4 9-3 -8-6 -3-9 1.4 -7-1 1.6 8-8 8-8 3-8 -2-6 -1-2 4-8 -22-4 9-3 7-8                      | change in a standardise incidence rate (2006–16)  -1-4 -2-7 -3-5 1-7 1-3 -3-3 0-8 4-9 -13-6 3-8 -5-8 1-1 -0-2 -5-1 -0-2 -18-3 5-0 9-6 -2-3   |
| 33 Diabetes 35 Edentulism 37 Osteoarthritis 38  1 Upper respiratory infections 2 Permanent caries 3 Diarrhoeal diseases 4 Deciduous caries 5 Fungal skin diseases 6 Tension headache 7 Vitamin A deficiency 8 Hepatitis A 9 Other sense organ diseases 10 Scabies 11 Otitis media 12 Other skin diseases 13 Acne vulgaris 14 Dermatitis 15 Pyoderma 16 Interstitial nephritis and UTI 17 Lower respiratory infections 18 Viral skin diseases 19 Other musculoskeletal disorders 20 Hepatitis B 21 Malaria 22 Major depression 23 Low back pain 24 Falls  |   | 31 Anxiety disorders 33 Edentulism 34 Osteoarthritis  1 Upper respiratory infections 2 Permanent caries 3 Diarrhoeal diseases 4 Fungal skin diseases 6 Tension headache 7 Other sense organ diseases 8 Vitamin A deficiency 9 Other skin diseases 10 Scabies 11 Otitis media 12 Acne vulgaris 13 Pyoderma 14 Dermatitis 15 Hepatitis A 16 Interstitial nephritis and UTI 7 Lower respiratory infections 19 Viral skin diseases 20 Malaria 21 Major depression 22 Low back pain 23 Falls 24 Gonorrhoea 25 Hepatitis B   | Mean % change in number of incidence cases (1990–2006) 16-6 25-2 11-8 32-4 -0-3 19-7 26-9 -8-6 44-1 9-2 9-9 24-7 35-5 30-7 -34-0 27-6 12-9 42-9 20-9 31-3 31-5 23-7 23-7 40-6 -18-3                 | % change in all-age incidence rate (1990-2006)  -6-6-6  0-2  -10-5  6-0  -20-1  -4-1  1-6  -26-8  15-4  -12-5  -12-0  -0-2  8-5  4-7  -47-2  2-1  -9-6  14-4  -3-2  5-1  5-3  -0-9  -3-1  12-6  -34-6                   | change in age-<br>standardised incidence rate (1990–2006)  -4-5 -4-6 -6-6 -2-3 -3-3 -6-9 1-3 -2-2-7 -6-5 -8-6 1-6 4-3 -2-7 -0-4 -35-4 0-1 -4-9 -10-9 -10-9 -10-9 -10-9 -5-1 -8-3 -2-9-5  |           | 32 Thalassaemia trait 33 Anxiety disorders 39 Schistosomiasis  1 Upper respiratory infections 2 Permanent caries 3 Diarrhoeal diseases 4 Fungal skin diseases 5 Deciduous caries 6 Tension headache 7 Other sense organ diseases 8 Other skin diseases 12 Otitis media 13 Dermatitis 14 Acne vulgaris 15 Interstitial nephritis and UTI 16 Lower respiratory infections 17 Other musculoskeletal disorders 18 Viral skin diseases 19 Major depression 20 Low back pain 21 Malaria 22 Falls 23 Gonorrhoea 24 Premenstrual syndrome  | % change in number of incidence cases (2006–16)  9-3  11-3  8-1  19-3  8-2  8-1  15-9  26-9  2-7  8-0  14-0  4-5  14-3  22-3  16-7  9-5  11-1  17-9  -12-7  22-8  21-2  6-5  -50-5   | % change in all-age in all-age in all-age in all-age incidence rate (2006-16)  -2-8 -1-0 -3-8 -3-9 3-1 12-9 -16-4 9-3 -8-6 -3-9 1-4 -7-1 1-6 8-8 3-8 3-8 -2-6 -1-2 4-8 -22-4 9-3 7-8 -5-2 -56-0                     | change in a standardise incidence rate (2006–16)  -1-4 -2-7 -3-5 -1-7 -1-3 -3-3 -3-8 -4-9 -13-6 -3-8 -5-8 -1-4 -0-3 -0-3 -2-8 -1-1 -0-1 -3-1 -0-2 -5-1 -2-2 -18-3 -5-0 -2-3 -5-18  |
| 33 Diabetes 35 Edentulism 37 Osteoarthritis  B  1 Upper respiratory infections 2 Permanent caries 3 Diarrhoeal diseases 4 Deciduous caries 5 Fungal skin diseases 6 Tension headache 7 Vitamin A deficiency 8 Hepatitis A 9 Other sense organ diseases 10 Scabies 11 Otitis media 12 Other skin diseases 13 Acne vulgaris 14 Dermatitis 15 Pyoderma 16 Interstitial nephritis and UTI 17 Lower respiratory infections 18 Viral skin diseases 19 Other musculoskeletal disorders 20 Hepatitis B 21 Malaria 22 Major depression 23 Low back pain 24 Falls 25 Varicella 26 Premenstrual syndrome                                    |   | 31 Anxiety disorders 33 Edentulism 34 Osteoarthritis  1 Upper respiratory infections 2 Permanent caries 3 Diarrhoeal diseases 4 Fungal skin diseases 5 Deciduous caries 6 Tension headache 7 Other sense organ diseases 8 Vitamin A deficiency 9 Other skin diseases 10 Scabies 11 Otitis media 12 Acne vulgaris 13 Pyoderma 14 Dermatitis 15 Hepatitis A 16 Interstitial nephritis and UTI 17 Lower respiratory infections 18 Other musculoskeletal disorders 19 Viral skin diseases 20 Malaria 21 Major depression 22 Low back pain 23 Falls 24 Gonorrhoea 25 Hepatitis B 26 Premenstrual syndrome   | Mean % change in number of incidence cases (1990–2006) 16-6 25-2 11-8 32-4 -0-3 19-7 26-9 -8-6 44-1 9-2 9-9 24-7 35-5 30-7 -34-0 27-6 12-9 42-9 31-3 31-5 23-7 21-1 40-6 -18-3 29-0                 | % change in all-age incidence rate (1990-2006)  -6-6-6  0-2  -10-5  6-0  -20-1  -4-1  1-6  -26-8  15-4  -12-5  -12-0  -0-2  8-5  4-7  -47-2  2-1  -9-6  14-4  -3-2  5-1  5-3  -0-9  -3-1  12-6  -3-4-6  3-3             | change in age-<br>standardised incidence rate (1990–2006)  -4-5 -4-6 -6-6 -3-3 -3-3 -6-9 1-3 -22-7 -8-6 1-6 4-3 2-7 -0-1 -4-9 3-5 -0-3 15-7 -1-9 -10-9 -5-1 8-3 -2-9-5 -1-3  |           | 32 Thalassaemia trait 33 Anxiety disorders 39 Schistosomiasis  1 Upper respiratory infections 2 Permanent caries 3 Diarrhoeal diseases 4 Fungal skin diseases 5 Deciduous caries 6 Tension headache 7 Other sense organ diseases 8 Other skin diseases 9 Vitamin A deficiency 10 Pyoderma 11 Scabies 12 Otitis media 13 Dermatitis 14 Acne vulgaris 15 Interstitial nephritis and UTI 16 Lower respiratory infections 17 Other musculoskeletal disorders 18 Viral skin diseases 19 Major depression 20 Low back pain 21 Malaria 22 Falls 23 Gonorrhoea 24 Premenstrual syndrome 25 Hepatitis A 26 Trichomoniasis       | % change in number of incidence cases (2006–16)  9-3  11-3  8-1  19-3  8-2  8-1  15-9  26-9  2-7  8-0  14-0  4-5  14-3  22-3  16-7  9-5  11-1  17-9 12-7  22-8  21-2  6-5 50-5   | % change in all-age in all-age incidence rate (2006-16)  -2-8 -1-0 -3-8 -1-0 -3-8 -3-9 3-1 12-9 3-1 12-9 1-16-4 9-3 -8-6 -3-9 1-4 -7-1 1-6 8-8 3-8 -2-6 -1-2 4-8 -2-2-4 9-3 7-8 -5-2 -5-6-0 2-4                     | change in a catalander incidence rate (2006–16)  -1-4 -2-7 -3-5 1-7 1-3 -3-3 0-8 4-9 -13-6 3-8 -5-8 1-4 -0-3 2-8 1-1 6-1 -3-1 -0-2 -5-1 -2-2 -18-3 5-0 9-6 -2-3 -51-8 1-7  |
| 33 Diabetes 35 Edentulism 37 Osteoarthritis  B  1 Upper respiratory infections 2 Permanent caries 3 Diarrhoeal diseases 4 Deciduous caries 5 Fungal skin diseases 6 Tension headache 7 Vitamin A deficiency 8 Hepatitis A 9 Other sense organ diseases 10 Scabies 11 Otitis media 12 Other skin diseases 13 Acne vulgaris 14 Dermatitis 15 Pyoderma 16 Interstitial nephritis and UTI 17 Lower respiratory infections 18 Viral skin diseases 19 Other musculoskeletal disorders 20 Hepatitis B 21 Malaria 22 Major depression 23 Low back pain 24 Falls 25 Varicella 26 Premenstrual syndrome 27 Gonorrhoea                      |   | 31 Anxiety disorders 33 Edentulism 34 Osteoarthritis 34 Osteoarthritis 34 Osteoarthritis 31 Upper respiratory infections 2 Permanent caries 3 Joiarnhoeal diseases 4 Fungal skin diseases 5 Deciduous caries 6 Tension headache 7 Other sense organ diseases 8 Vitamin A deficiency 9 Other skin diseases 10 Scabies 11 Otitis media 12 Acne vulgaris 13 Pyoderma 14 Dermatitis 15 Hepatitis A 16 Interstitial nephritis and UTI 17 Lower respiratory infections 18 Other musculoskeletal disorders 19 Viral skin diseases 20 Malaria 21 Major depression 22 Low back pain 23 Falls 24 Gonorrhoea 25 Hepatitis B 26 Premenstrual syndrome 27 Varicella | Mean % change in number of incidence cases (1990-2006) 16-6 25-2 11.18 32-4 -0-3 19-7 26-9 -8-6 44-1 9-2 9-9 19-7 24-7 35-5 30-7 -34-0 27-6 12-9 42-9 20-9 31-3 31-5 23-7 21-1 40-6 -18-3 29-0 10-1 | % change in all-age incidence rate (1990-2006)  -6-6  0-2  -10-5  6-0  -20-1  -4-1  1-6  -26-8  15-4  -12-5  -12-0  -0-2  8-5  4-7  -47-2  2-1  -9-6  14-4  -3-2  5-1  5-3  -0-9  -3-1  12-6  -34-6  3-3  -11-9         | change in age-<br>standardised incidence rate (1990–2006)   -4-5   -4-6   -6-6   2-3   -3-3   -6-9   1-3   -22-7   -6-5   -8-6   1-6   4-3   2-7   -0-4   -35-4   0-1   -4-9   3-5   -0-3   15-7   -1-9   -10-9   -5-1   8-3   -29-5   -1-3   -0-7 |           | 32 Thalassaemia trait 33 Anxiety disorders 39 Schistosomiasis  1 Upper respiratory infections 2 Permanent caries 3 Diarrhoeal diseases 4 Fungal skin diseases 5 Deciduous caries 6 Tension headache 7 Other sense organ diseases 9 Vitamin A deficiency 10 Pyoderma 11 Scabies 12 Otitis media 13 Dermatitis 14 Acne vulgaris 15 Interstitial nephritis and UTI 16 Lower respiratory infections 17 Other musculoskeletal disorders 18 Viral skin diseases 19 Major depression 20 Low back pain 21 Malaria 22 Falls 23 Gonorrhoea 24 Premenstrual syndrome 25 Hepatitis A 26 Trichomoniasis 27 Varicella                | % change in number of incidence cases (2006–16)  9-3  11-3  8-1  19-3  8-2  8-1  15-9  26-9  -6-0  22-9  2-7  8-0  14-0  4-5  14-3  22-3  16-7  9-5  11-1  17-9  -12-7  22-8  21-2  6-5  -50-5  15-1  8-4                    | % change in all-age in all-age in all-age incidence rate (2006-16)  -2-8 -1-0 -3-8 -1-0 -3-8 -3-9 3-1 12-9 -16-4 -9-3 -8-6 -3-9 1-4 -7-1 1-6 8-8 3-8 -2-6 -1-2 4-8 -22-4 9-3 7-8 -5-2 -5-6-0 2-4 -3-6               | change in a standardise incidence rate (2006–16)  -1-4  -2-7  -3-5  1-7  1-3  -3-3  0-8  4-9  -13-6  3-8  -5-8  1-4  -0-3  2-8  1-1  6-1  -3-1  -0-2  -5-1  -5-1  -2-2  -18-3  5-0  9-6  -2-3  -5-1-8  1-7   |
| 33 Diabetes 35 Edentulism 37 Osteoarthritis 38  1 Upper respiratory infections 2 Permanent caries 3 Diarrhoeal diseases 4 Deciduous caries 5 Fungal skin diseases 6 Tension headache 7 Vitamin A deficiency 8 Hepatitis A 9 Other sense organ diseases 10 Scabies 11 Otitis media 12 Other skin diseases 13 Acne vulgaris 14 Dermatitis 15 Pyoderma 16 Interstitial nephritis and UTI 17 Lower respiratory infections 18 Viral skin diseases 19 Other musculoskeletal disorders 19 Other musculoskeletal disorders 20 Hepatitis B 21 Malaria 22 Major depression 23 Low back pain 24 Falls 25 Varicella 26 Premenstrual syndrome |   | 31 Anxiety disorders 33 Edentulism 34 Osteoarthritis  1 Upper respiratory infections 2 Permanent caries 3 Diarrhoeal diseases 4 Fungal skin diseases 5 Deciduous caries 6 Tension headache 7 Other sense organ diseases 8 Vitamin A deficiency 9 Other skin diseases 10 Scabies 11 Otitis media 12 Acne vulgaris 13 Pyoderma 14 Dermatitis 15 Hepatitis A 16 Interstitial nephritis and UTI 17 Lower respiratory infections 18 Other musculoskeletal disorders 19 Viral skin diseases 20 Malaria 21 Major depression 22 Low back pain 23 Falls 24 Gonorrhoea 25 Hepatitis B 26 Premenstrual syndrome   | Mean % change in number of incidence cases (1990–2006) 16-6 25-2 11-8 32-4 -0-3 19-7 26-9 -8-6 44-1 9-2 9-9 24-7 35-5 30-7 -34-0 27-6 12-9 42-9 31-3 31-5 23-7 21-1 40-6 -18-3 29-0                 | % change in all-age incidence rate (1990-2006)  -6-6-6  0-2  -10-5  6-0  -20-1  -4-1  1-6  -26-8  15-4  -12-5  -12-0  -0-2  8-5  4-7  -47-2  2-1  -9-6  14-4  -3-2  5-1  5-3  -0-9  -3-1  12-6  -3-4-6  3-3             | change in age-<br>standardised incidence rate (1990–2006)  -4-5 -4-6 -6-6 -3-3 -3-3 -6-9 1-3 -22-7 -8-6 1-6 4-3 2-7 -0-1 -4-9 3-5 -0-3 15-7 -1-9 -10-9 -5-1 8-3 -2-9-5 -1-3  |           | 32 Thalassaemia trait 33 Anxiety disorders 39 Schistosomiasis  1 Upper respiratory infections 2 Permanent caries 3 Diarrhoeal diseases 4 Fungal skin diseases 5 Deciduous caries 6 Tension headache 7 Other sense organ diseases 8 Other skin diseases 9 Vitamin A deficiency 10 Pyoderma 11 Scabies 12 Otitis media 13 Dermatitis 14 Acne vulgaris 15 Interstitial nephritis and UTI 16 Lower respiratory infections 17 Other musculoskeletal disorders 18 Viral skin diseases 19 Major depression 20 Low back pain 21 Malaria 22 Falls 23 Gonorrhoea 24 Premenstrual syndrome 25 Hepatitis A 26 Trichomoniasis       | % change in number of incidence cases (2006–16)  9-3  11-3  8-1  19-3  8-2  8-1  15-9  26-9  2-7  8-0  14-0  4-5  14-3  22-3  16-7  9-5  11-1  17-9 12-7  22-8  21-2  6-5 50-5   | % change in all-age in all-age incidence rate (2006-16)  -2-8 -1-0 -3-8 -1-0 -3-8 -3-9 3-1 12-9 3-1 12-9 1-16-4 9-3 -8-6 -3-9 1-4 -7-1 1-6 8-8 3-8 -2-6 -1-2 4-8 -2-2-4 9-3 7-8 -5-2 -5-6-0 2-4                     | change in a catalogue in classic incidence rate (2006–16)  -1-4 -2-7 -3-5 1-7 1-3 -3-3 0-8 4-9 -13-6 3-8 -5-8 1-4 -0-3 2-8 1-1 6-1 -3-1 -0-2 -5-1 -2-2 -18-3 5-0 9-6 -2-3 -51-8 1-7  |
| 33 Diabetes 35 Edentulism 37 Osteoarthritis 36  1 Upper respiratory infections 2 Permanent caries 3 Diarrhoeal diseases 4 Deciduous caries 5 Fungal skin diseases 6 Tension headache 7 Vitamin A deficiency 8 Hepatitis A 9 Other sense organ diseases 10 Scabies 11 Otitis media 12 Other skin diseases 13 Acne vulgaris 14 Dermatitis 15 Pyoderma 16 Interstitial nephritis and UTI 17 Lower respiratory infections 18 Viral skin diseases 19 Other musculoskeletal disorders 20 Hepatitis B 21 Malaria 22 Major depression 23 Low back pain 24 Falls 25 Varicella 26 Premenstrual syndrome 27 Gonorrhoea                      |   | 31 Anxiety disorders 33 Edentulism 34 Osteoarthritis 34 Osteoarthritis 34 Osteoarthritis 31 Upper respiratory infections 2 Permanent caries 3 Joiarnhoeal diseases 4 Fungal skin diseases 5 Deciduous caries 6 Tension headache 7 Other sense organ diseases 8 Vitamin A deficiency 9 Other skin diseases 10 Scabies 11 Otitis media 12 Acne vulgaris 13 Pyoderma 14 Dermatitis 15 Hepatitis A 16 Interstitial nephritis and UTI 17 Lower respiratory infections 18 Other musculoskeletal disorders 19 Viral skin diseases 20 Malaria 21 Major depression 22 Low back pain 23 Falls 24 Gonorrhoea 25 Hepatitis B 26 Premenstrual syndrome 27 Varicella | Mean % change in number of incidence cases (1990-2006) 16-6 25-2 11.18 32-4 -0-3 19-7 26-9 -8-6 44-1 9-2 9-9 19-7 24-7 35-5 30-7 -34-0 27-6 12-9 42-9 20-9 31-3 31-5 23-7 21-1 40-6 -18-3 29-0 10-1 | % change in all-age incidence rate (1990-2006)  -6-6  0-2  -10-5  6-0  -20-1  -4-1  1-6  -26-8  15-4  -12-5  -12-0  -0-2  8-5  4-7  -47-2  2-1  -9-6  14-4  -3-2  5-1  5-3  -0-9  -3-1  12-6  -34-6  3-3  -11-9         | change in age-<br>standardised incidence rate (1990–2006)   -4-5   -4-6   -6-6   2-3   -3-3   -6-9   1-3   -22-7   -6-5   -8-6   1-6   4-3   2-7   -0-4   -35-4   0-1   -4-9   3-5   -0-3   15-7   -1-9   -10-9   -5-1   8-3   -29-5   -1-3   -0-7 |           | 32 Thalassaemia trait 33 Anxiety disorders 39 Schistosomiasis  1 Upper respiratory infections 2 Permanent caries 3 Diarrhoeal diseases 4 Fungal skin diseases 5 Deciduous caries 6 Tension headache 7 Other sense organ diseases 9 Vitamin A deficiency 10 Pyoderma 11 Scabies 12 Otitis media 13 Dermatitis 14 Acne vulgaris 15 Interstitial nephritis and UTI 16 Lower respiratory infections 17 Other musculoskeletal disorders 18 Viral skin diseases 19 Major depression 20 Low back pain 21 Malaria 22 Falls 23 Gonorrhoea 24 Premenstrual syndrome 25 Hepatitis A 26 Trichomoniasis 27 Varicella                | % change in number of incidence cases (2006–16)  9-3  11-3  8-1  19-3  8-2  8-1  15-9  26-9  -6-0  22-9  2-7  8-0  14-0  4-5  14-3  22-3  16-7  9-5  11-1  17-9  -12-7  22-8  21-2  6-5  -50-5  15-1  8-4                    | % change in all-age in all-age in all-age incidence rate (2006-16)  -2-8 -1-0 -3-8 -1-0 -3-8 -3-9 3-1 12-9 -16-4 -9-3 -8-6 -3-9 1-4 -7-1 1-6 8-8 3-8 -2-6 -1-2 4-8 -22-4 9-3 7-8 -5-2 -5-6-0 2-4 -3-6               | change in a standardise incidence rate (2006–16)  -1-4  -2-7  -3-5  1-7  1-3  -3-3  0-8  4-9  -13-6  3-8  -5-8  1-4  -0-3  2-8  1-1  6-1  -3-1  -0-2  -5-1  -5-1  -2-2  -18-3  5-0  9-6  -2-3  -5-1-8  1-7   |
| 33 Diabetes 35 Edentulism 37 Osteoarthritis 38  1 Upper respiratory infections 2 Permanent caries 3 Diarrhoeal diseases 4 Deciduous caries 5 Fungal skin diseases 6 Tension headache 7 Vitamin A deficiency 8 Hepatitis A 9 Other sense organ diseases 10 Scabies 11 Otitis media 12 Other skin diseases 13 Acne vulgaris 14 Dermatitis 15 Pyoderma 16 Interstitial nephritis and UTI 17 Lower respiratory infections 18 Viral skin diseases 19 Other musculoskeletal disorders 20 Hepatitis B 21 Malaria 22 Major depression 23 Low back pain 24 Falls 25 Varicella 26 Premenstrual syndrome 27 Gonorrhoea 28 Trichomoniasis    |   | 31 Anxiety disorders 33 Edentulism 34 Osteoarthritis  1 Upper respiratory infections 2 Permanent caries 3 Joarnhoeal diseases 4 Fungal skin diseases 5 Deciduous caries 6 Tension headache 7 Other sense organ diseases 8 Vitamin A deficiency 9 Other skin diseases 10 Scabies 11 Otitis media 12 Acne vulgaris 13 Pyoderma 14 Dermatitis 15 Hepatitis A 16 Interstitial nephritis and UTI 7/ Lower respiratory infections 18 Other musculoskeletal disorders 19 Viral skin diseases 20 Malaria 21 Major depression 22 Low back pain 23 Falls 24 Gonorrhoea 25 Hepatitis B 26 Premenstrual syndrome 27 Varicella 28 Trichomoniasis                    | Mean % change in number of incidence cases (1990-2006) 16-6 25-2 11-8 32-4 -0-3 19-7 26-9 -8-6 44-1 9-2 9-9 24-7 33-5 30-7 -34-0 27-6 12-9 42-9 20-9 31-3 31-5 22-7 21-1 40-6 -18-3 29-0 10-1 34-3  | % change in all-age incidence rate (1990-2006)  -6-6-6  0-2  -10-5  -6-0  -20-1  -4-1  1-6  -26-8  15-4  -12-5  -12-0  -0-2  8-5  4-7  -47-2  2-1  -9-6  14-4  -3-2  5-1  5-3  -0-9  -3-1  12-6  -34-6  3-3  -11-9  7-5 | change in age-<br>standardised incidence rate (1990–2006)  -4-5 -4-6 -4-6 -6-6 -2-3 -3-3 -6-9 1.3 -2-2-7 -6-5 -8-6 1.6 -4-3 -35-4 -0-1 -4-9 -35-4 -0-1 -4-9 -5-1 -5-1 -8-3 -2-9-5 -1-3 -0-7 -0-7   |           | 32 Thalassaemia trait 33 Anxiety disorders 39 Schistosomiasis  - 1 Upper respiratory infections 2 Permanent caries 3 Diarrhoeal diseases 4 Fungal skin diseases 5 Deciduous caries 6 Tension headache 7 Other sense organ diseases 9 Vitamin A deficiency 10 Pyoderma 11 Scabies 12 Otitis media 13 Dermatitis 14 Acne vulgaris 15 Interstitial nephritis and UTI 16 Lower respiratory infections 17 Other musculoskeletal disorders 18 Viral skin diseases 19 Major depression 20 Low back pain 21 Malaria 22 Falls 23 Gonorrhoea 24 Premenstrual syndrome 25 Hepatitis A 26 Trichomoniasis 27 Varicella 28 Urticaria | % change in number of incidence cases (2006–16)   9-3   11-3   8-1   19-3   8-2   8-1   15-9   26-9   2-7   8-0   14-0   4-5   14-3   22-3   16-7   9-5   11-1   17-9   -12-7   22-8   21-2   6-5   -50-5   15-1   8-4   9-2 | % change in all-age in all-age in all-age in all-age incidence rate (2006-16)  -2-8 -1-0 -3-8 -1-0 -3-8 -3-9 3-1 12-9 -16-4 9-3 -8-6 -3-9 1-4 -7-1 1-6 8-8 3-8 -2-6 -1-2 4-8 -22-4 9-3 7-8 -5-2 -56-0 2-4 -3-6 -3-6 | change in a standardise incidence rate (2006–16)  -1-4 -2-7 -3-5 -1-7 -1-3 -3-3 -3-3 -3-8 -5-8 -1-4 -0-3 -2-8 -1-1 -0-1 -3-1 -0-2 -5-1 -2-2 -1-8-3 -5-0 -9-6 -2-3 -5-1-8 -7-1-8 -0-3 -2-8 -5-1-8 -7-1- |

| Leading causes 1990   | Leading causes 2006  | Mean<br>% change<br>in number<br>of YLDs<br>(1990–2006) | Mean<br>% change<br>in all-age<br>YLD rate<br>(1990–2006) | Mean %<br>change in age-<br>standardised<br>YLD rate<br>(1990-2006) |                 | g  | Mean<br>% change<br>in number<br>of YLDs<br>(2006-16) | Mean<br>% change<br>in all-age<br>YLD rate<br>(2006–16) | Mean %<br>change in age<br>standardised<br>YLD rate<br>(2006–16) |
|---|--|---|---|---|-----------------|--|---|---|--|
| 1 Low back pain   | 1 Low back pain  | 24.8  | 0.0   | -10-3   |                 | 1 Low back pain  | 18.0  | 5∙0   | -2.0   |
| 2 Migraine  | 2 Migraine   | 32-3  | 5.9   | -0-4  |                 | 2 Migraine   | 14-3  | 1.6   | 0.1  |
| 3 Iron-deficiency anaemia   | 3 Iron-deficiency anemia   | 20.0  | -3.9  | 1.8   | ··· /           | 3 Age-related hearing loss   | 22-3  | 8.8   | -1.7   |
| 4 Major depression  | 4 Major depression   | 30-9  | 4.8   | -2.2  |                 | 4 Iron-deficiency anaemia  | 7.5   | -4-4  | -1.8   |
| 5 Age-related hearing loss  | 5 Age-related hearing loss   | 40-0  | 12.1  | -0.2  | / ·····         | 5 Major depression   | 11-2  | -1.1  | -4.9   |
| 6 Anxiety disorders   | 6 Other musculoskeletal disorde  | ers 42·6  | 14-2  | 4.6   | ٠               | 6 Neck pain  | 21.9  | 8-4   | 0.1  |
| 7 Other musculoskeletal disorders   | 7 Neck pain  | 41-2  | 13-1  | -0.9  | ·····           | 7 Other musculoskeletal disorders  | 14-4  | 1.7   | -3.5   |
| 8 Neck pain   | 8 Anxiety disorders  | 30-6  | 4.6   | -0.1  | ٠٠              | 8 Diabetes   | 23.6  | 10.0  | -1.2   |
| 9 Diabetes  | 9 Diabetes   | 72-9  | 38-4  | 20-2  | ····            | 9 Anxiety disorders  | 13.1  | 0.6   | -0.7   |
| 10 Acne vulgaris  | 10 Acne vulgaris   | 24.7  | -0.2  | 2.7   | ·               | 10 Falls   | 26.7  | 12.7  | 3.4  |
| 11 Falls  | 11 Falls   | 25.1  | 0.2   | -9-2  |                 | 11 COPD  | 28.8  | 14.5  | 1.4  |
| 12 Refraction and accommodation   | 12 Refraction and accommodation  | n 28·1  | 2.6   | -4.6  |                 | 12 Osteoarthritis  | 31.5  | 16.9  | 2.4  |
| 13 Asthma   | 13 COPD  | 38.5  | 10.9  | -2.9  |                 | 13 Acne vulgaris   | 5⋅1   | -6.5  | 2.1  |
| 14 COPD   | 14 Osteoarthritis  | 55.8  | 24.8  | 6-2   | · ``·           | 14 Refraction and accommodation  | 14.9  | 2.2   | -4.9   |
| 15 Schizophrenia  | 15 Schizophrenia   | 36⋅0  | 8.9   | -0.4  |                 | 15 Schizophrenia   | 16.7  | 3.8   | -0.9   |
| 16 Dermatitis   | 16 Asthma  | 16.1  | -7.1  | -7.0  |                 | 16 Asthma  | 17-2  | 4.2   | 3⋅6  |
| 17 Osteoarthritis   | 17 Dermatitis  | 19-2  | -4.6  | -0.3  |                 | 17 Ischaemic stroke  | 35⋅2  | 20.3  | 3.7  |
| 18 Opioid use disorders   | 18 Opioid use disorders  | 24.6  | -0.2  | -4.6  |                 | 18 Dermatitis  | 11.6  | -0.7  | 1.1  |
| 19 Alcohol use disorders  | 19 Alcohol use disorders   | 31.4  | 5-2   | -1·2  | · /             | 19 Opioid use disorders  | 18.0  | 4.9   | 2.7  |
| 20 Other mental and substance   | 20 Other mental and substance  | 36.1  | 9.0   | 0.0   | <del>``</del> \ | 20 Other mental and substance  | 17.8  | 4.8   | 0.1  |
| 21 Diarrhoeal diseases  | 21 Ischaemic stroke  | 44.1  | 15.4  | -1.8  | ٧`٠             | 21 Dysthymia   | 20-5  | 7.2   | 1.0  |
| 22 Dysthymia  | 22 Dysthymia   | 37-9  | 10-4  | 0.4   | ``              | 22 Alcohol use disorders   | 9.7   | -2-4  | -4.8   |
| 23 Ischaemic stroke   | 23 Bipolar disorder  | 32.7  | 6.3   | 0.1   |                 | 23 Bipolar disorder  | 14.9  | 2.2   | 0.8  |
| 24 Epilepsy   | 24 Neonatal preterm birth  | 34-2  | 7.4   | 11.9  |                 | 24 Edentulism  | 27-2  | 13.2  | -0.9   |
| 25 Bipolar disorder   | 25 Diarrhoeal diseases   | 9.8   | -12-1   | -7:3  | . /             | 25 Neonatal preterm birth  | 18-4  | 5-3   | 8.5  |
| 26 Neonatal preterm birth   | 26 Epilepsy  | 17.5  | -5.9  | -4.7  | <del>'</del>    | 26 Epilepsy  | 8.8   | -3.3  | -2.6   |
| 27 Conduct disorder   | 27 Edentulism  | 42-4  | 14-0  | -2.3  | ľ 🔭             | 27 Diarrhoeal diseases   | 7.5   | -4·4  | -3.6   |
| 28 Tension headache   | 28 Tension headache  | 32.7  | 6-2   | -0.7  |                 | 28 Tension headache  | 15.4  | 2.6   | 0-4  |
| 29 Edentulism   | 29 Conduct disorder  | 14.7  | -8.1  | -0.1  | ļ., ,           | 29 Ischaemic heart disease   | 29-3  | 15.0  | 0.5  |
| 30 Upper respiratory infections   | 30 Viral skin diseases   | 19-4  | -4-4  | -0.3  |                 | 30 Other sense organ diseases  | 23.8  | 10.1  | 0.9  |
| 31 Viral skin diseases 33 Ischaemic heart disease 34 Other sense organ diseases | 31 Upper respiratory infections 32 Ischaemic heart disease 33 Other sense organ diseases |   |   |   | × / ` .         | 32 Conduct disorder<br>33 Viral skin diseases<br>34 Upper respiratory infections |   | neonata   | nicable, materna<br>I, and nutritiona<br>nmunicable              |

Figure 1: Leading 30 Level 4 causes of global prevalence (A), incidence (B), and YLDs (C), for 1990, 2006, and 2016, with mean percentage change of counts, and all-age and age-standardised rates

Causes are connected by arrows between time periods; solid lines are increases and dashed lines are decreases. For the time period 1990–2006 and for 2006–16, three measures of change are shown: percentage change of counts, percentage change in the all-age rate, and percentage change in the age-standardised rate. Statistically significant changes are shown in bold. Solid lines are increases in rank and dashed lines are decreases in rank. YLDs=years lived with disability. G6PD=glucose-6-phosphate dehydrogenase deficiency. UTI=urinary tract infection. COPD=chronic obstructive pulmonary disease.

highest age-standardised rates of YLDs in 133 of 195 countries and territories, including every country in the high-income regions, central and eastern Europe, central Asia, Andean and Tropical Latin America, and eastern and central sub-Saharan Africa, as well as most countries in southeast Asia, north Africa and the Middle East, and western sub-Saharan Africa. Diabetes, the second most common leading cause of YLD rates for men, ranked first in 38 countries in Central Latin America, the Caribbean, Oceania, and North Africa and the Middle East. Iron-deficiency anaemia was the leading cause in India, Bhutan, Sudan, Yemen, and Mali. HIV/AIDS was the leading cause in South Africa, Lesotho, Swaziland, Namibia, and Botswana.

In 2016, low back pain was the leading cause of agestandardised YLD rates for women in 104 of the 195 countries and territories (figure 2B). It was the main cause of YLDs in almost all high-income, central Europe, eastern Europe, North Africa and the Middle East, and Andean and Tropical Latin American countries. Irondeficiency anaemia was the leading cause for women (35 countries), followed by migraine and diabetes in 24 and 17 countries, respectively. HIV/AIDS was the leading cause in southern sub-Saharan Africa, Zambia, and Malawi.

# YLDs over time for countries classified into SDI quintiles in 2016

Trends for the number of YLDs (in millions) and age-standardised YLD rates from 1990 to 2016 at Level 1 of the GBD cause hierarchy are shown by SDI quintile in figure 3. Generally, there was little or no change in the age-standardised rates of YLDs for NCDs, communicable, maternal, neonatal, and nutritional causes, or injuries, apart from a decrease in communicable, maternal, neonatal, and nutritional YLD rates between 2000 and 2016 in the low-SDI quintile. The large increase in total YLD numbers for NCDs reflects the combined effect of population growth, ageing, and epidemiological

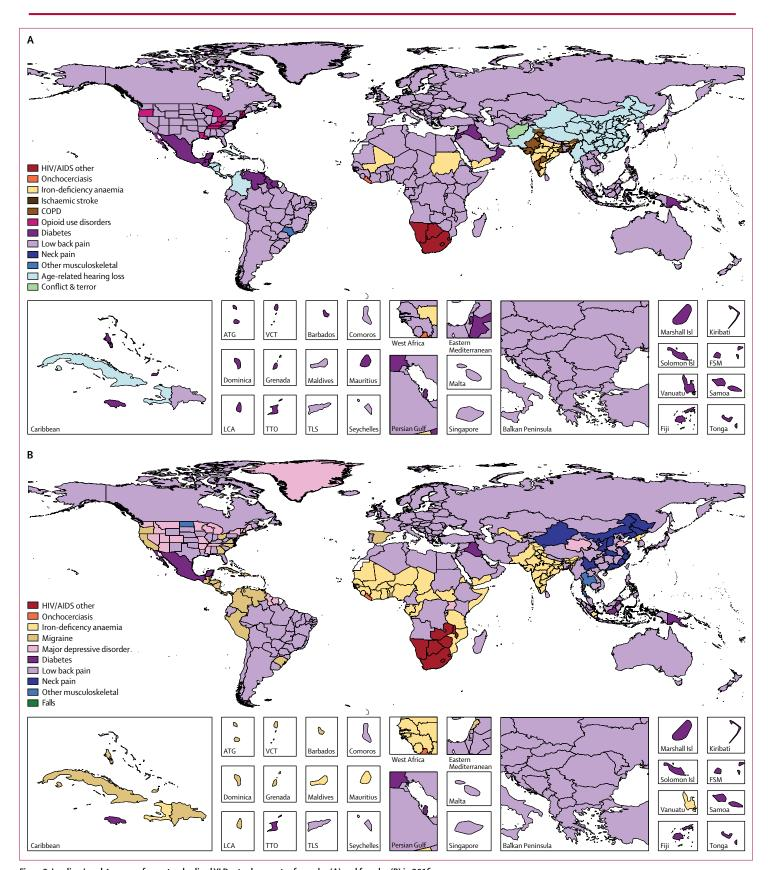


Figure 2: Leading Level 4 causes of age-standardised YLD rates by country for males (A) and females (B) in 2016
ATG=Antigua and Barbuda. COPD=chronic obstructive pulmonary disease. FSM=Federated States of Micronesia. LCA=Saint Lucia. Marshall Isl=Marshall Islands. Solomon Isl=Solomon Islands. TLS=TimorLeste. TTO=Trinidad and Tobago. VCT=Saint Vincent and the Grenadines. YLDs=years lived with disability.

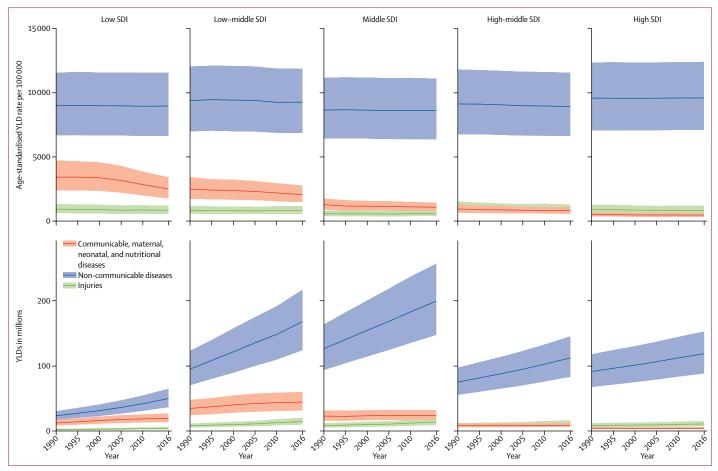


Figure 3: Trends of age-standardised YLD rates per 100 000 and total YLDs from 1990 to 2016, by GBD Level 1 causes, by SDI quintile SDI=Socio-demographic Index. YLDs=years lived with disability. Shaded areas show 95% uncertainty intervals.

change. NCDs contributed the most YLDs at each SDI quintile, followed by communicable, maternal, neonatal, and nutritional causes and injuries, with exceptions for high and high-middle quintiles, where injuries contributed more YLDs than communicable, maternal, neonatal, and nutritional causes in 2016. This was particularly the case at the highest level of SDI, where YLDs from communicable, maternal, neonatal, and nutritional causes and injuries represented only a small fraction of overall YLDs.

# YLD pattern by age and sex

Between 1990 and 2016 the number of YLDs for 21 Level 2 causes increased, particularly in the 40–69 year age range (figure 4). In childhood, other NCDs (skin diseases being the largest contributor in this category), nutritional deficiencies, infectious diseases, and mental and substance use disorders were the main causes of YLDs. After childhood, NCDs were the dominant source of YLDs. Mental and substance use disorders were the largest contributors to disability in young adults, while at older ages, other NCDs (with

hearing loss and vision loss being the largest contributors to this category), musculoskeletal disorders, and cardiovascular diseases were the most important causes. YLDs from injuries were largest between ages 20 and 69 years.

YLD rates were higher in males than in females at ages under 10 years and between ages 75 and 94 years (figure 5). At all other ages, all-cause YLD rates were higher in females. Boys had higher YLD rates for mental disorders (particularly conduct disorder and autism), while girls had higher YLD rates for other noncommunicable diseases (most of this difference is explained by higher YLD rates from dermatitis). At ages over 10 years, musculoskeletal disorders contributed most to higher YLD rates in females. The next two cause groups with higher YLD rates in females were neurological disorders (particularly migraine and, at older ages, Alzheimer's disease and other dementias) and nutritional deficiencies (mostly iron-deficiency anaemia). The sex differences in mental and substance use disorders were small, with slightly elevated rates in younger males, and somewhat higher rates in older

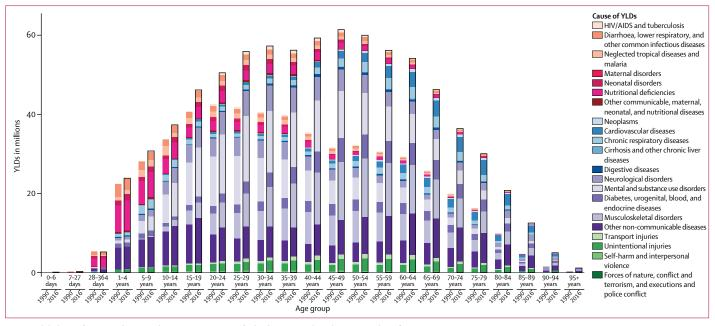


Figure 4: Global YLDs for 21 Level 2 causes by 23 GBD age groups for both sexes combined in 1990 and 2016

Composition of Level 2 causes of disability globally for males and females combined by age group showing difference in composition between 1990 and 2016. Number of total YLDs due to Level 2 causes is indicated by height of bar; causes are colour coded to highlight the relative number of total YLDs due to a specific cause. YLDs=years lived with disability.

females. The small overall sex difference masks much higher YLD rates from depressive disorder and anxiety in females and higher YLD rates from injuries, substance use disorders, and autism spectrum disorders in males. Adult males older than 55 years had higher YLD rates from diabetes, urogenital, blood, and endocrine disorders (diabetes and benign prostatic hyperplasia being the main drivers of differences), injuries, chronic respiratory diseases, and cancers.

#### Rates of YLDs and change in rates of YLDs by cause

Figure 6 shows the annualised rates of change in agestandardised YLD rates between 2006 and 2016, with Level 3 causes against age-standardised YLD rates presented on a log-scale from right to left. 15 causes significantly increased by more than 1%: six cancers (brain and nervous system, liver, non-Hodgkin lymphoma, testicular, thyroid, and other neoplasms), dengue, gastritis and duodenitis, leishmaniasis, neonatal encephalopathy due to birth asphyxia and trauma, neonatal sepsis and other neonatal infections, other chronic respiratory diseases, other neurological disorders, peptic ulcer disease, and Zika virus disease. Of 31 causes with declines of greater than 1.0% per year, 25 were communicable, maternal, neonatal, and nutritional causes and five were NCD causes. Road injuries was the only cause out of 30 causes with agestandardised rates of YLDs greater than 100 per 100 000 that significantly increased by more than 0.5% annually. There were no large causes with a greater than 0.5% decrease in age-standardised YLD rates.

# Leading causes of YLDs and deviations from expected levels based on SDI

Age-standardised YLD rates for the top ten most detailed causes are plotted by region and year against SDI in the supplementary results (appendix 2, p 4). The black solid line represents the expected value based on SDI. Two of the top ten causes, iron-deficiency anaemia and agerelated and other hearing loss show a large decline in expected values with increasing SDI, while the regional estimates are relatively close to the expected line. The interpretation is that much of the variation in YLD rates for these two causes is linked to SDI. The expected lines for the other top ten conditions show a less clear pattern with SDI while regional estimates are dispersed widely around the line. These graphs show that most of the variation in YLD rates for these leading causes of YLDs depends on factors other than sociodemographic development, unlike the much clearer relationship between SDI and rates of YLLs for the leading causes of death.18

Low back pain and migraine ranked in the top ten of YLDs in all 195 countries and territories in 2016. Adultonset hearing loss was in the top ten in 193 countries and territories. Major depressive disorder ranked in the top ten in all but four countries. Anxiety disorders, iron-deficiency anaemia, neck pain, diabetes, and other musculoskeletal disorders ranked in the top ten of more than half of the countries and territories (figure 7).

Apart from showing the top ten causes of YLDs by country, figure 7 also shows for each top ten cause the variation from expected values based on SDI. The cells in

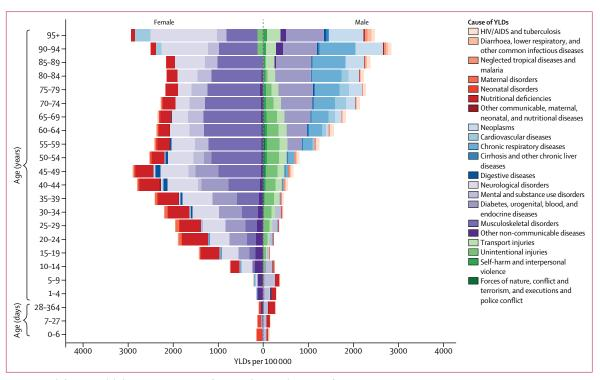


Figure 5: Sex difference in global YLD rates per 100 000 for 21 Level 2 causes by age, 2016 YLDs=years lived with disability.

dark red have at least twice the expected values and those in dark blue at least 50% lower values. In the high-income super-region, the USA had much higher than expected YLDs from opioid dependence. YLDs due to Alzheimer's disease and other dementia were more than double what was expected in Italy and Japan. Greece had much higher than expected rates of COPD. YLDs from other musculoskeletal disorders were more than twice the expected values in Australia, Canada, Chile, Greenland, and the USA. Many eastern and central European countries had much higher than expected YLDs from falls, alcohol use disorders, and ischaemic stroke. Four countries in central Asia had more than twice the expected rates of iron-deficiency anaemia. In Latin America, YLDs from diabetes were more than twice the expected rate in Barbados, Jamaica, Mexico, Puerto Rico, Saint Vincent and the Grenadines, Trinidad and Tobago, and the Virgin Islands. Venezuela had less than half the expected rate of YLDs from low back pain but more than double the expected rate of YLDs from diarrhoea. Haiti had higher than expected YLDs from asthma. YLDs from irondeficiency anaemia were more than double the expected rate in five Caribbean nations. China had more than twice the expected YLD rate of ischaemic stroke, while North Korea had more than double the expected YLD rate for neck pain. In the southeast Asia region, YLD rates of irondeficiency anaemia were more than twice the expected values in Maldives and Mauritius. Mauritius also had more than twice the expected YLD rates for diabetes and COPD. Thailand and the Seychelles had more than twice the expected rate of COPD. Timor-Leste was the only country in the region where lymphatic filariasis and long-term disability from conflict ranked among the top ten causes of YLDs. Diabetes ranked highly in all island nations of Oceania with much higher YLDs than expected based on SDI. In North Africa and the Middle East, more than twice the expected YLD rates from opioid dependence were found in Afghanistan, Bahrain, Iran, Iraq, Jordan, Kuwait, Lebanon, Libya, Palestine, Oman, Qatar, and the United Arab Emirates. Afghanistan and Bahrain had more than twice the expected YLD rates of diabetes. Long-term disability from injuries sustained during conflict ranked in the top ten for Afghanistan, Lebanon, Syria, and Iraq.

Iron-deficiency anaemia was much higher than expected in India and Bhutan. India had considerably higher than expected YLDs from COPD. Bangladesh was the only country in 2016 with YLDs from the residual category of other congenital anomalies in the top ten. Bhutan had more than double the expected YLDs from diarrhoea. HIV/AIDS was the leading cause of YLDs in southern sub-Saharan Africa. Malaria ranked in the top ten for YLDs in 14 sub-Saharan African countries. Three neglected tropical diseases, schistosomiasis, lymphatic filariasis, and onchocerciasis, ranked in the top ten of YLDs in six, three, and seven sub-Saharan African countries, respectively. In Madagascar, protein-energy malnutrition ranked in the top ten. Epilepsy was a top ten cause of YLDs in Senegal and São Tomé and Príncipe. Much lower than expected

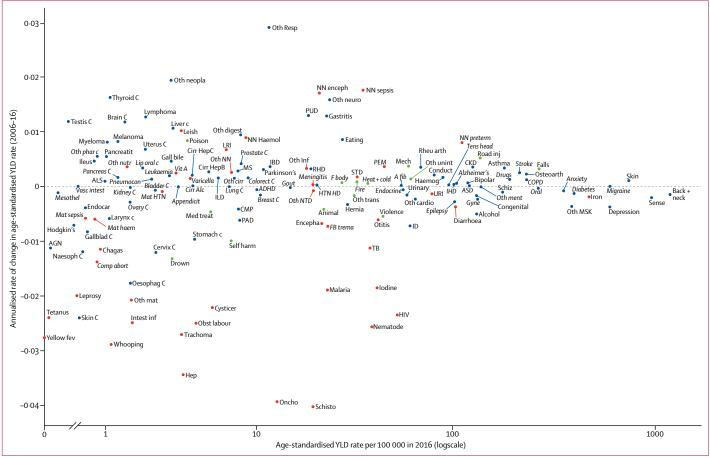


Figure 6: Relationship of global age-standardised YLD rates per 100 000 in 2016 and the annualised rate of change in age-standardised YLD rates for each Level 3 cause, 2006-2016 For both sexes combined. Age-standardized YLD rates are represented on a logarithmic scale on the x-axis. Causes for which the annualised rate of change is not significant are listed in italics. Level 3 causes related to shocks (forces of nature, conflict and terrorism, and executions and police conflict) are excluded. Not shown in figure (YLD, ARC); Diphtheria; (0.0003, -0.09), Measles; (0.3, -0.1), Afr Tryp: (0.03, -0.1), Echino: (1, -0.06), LF: (15.8, -0.06), Dengue: (13.2, 0.05), Rabies: (0.0009, -0.08), Ebola: (0.002, 0.3), Zika: (0.06, 0.6), GWD: (0.00001, -0.6). A Fib=Atrial fibrillation and flutter. ADHD=Attention-deficit/hyperactivity disorder. AGN=Acute glomerulonephritis. ALS=Motor neuron disease. ASD=Autistic spectrum disorders. Afr Tryp=African trypanosomiasis. Alcohol=Alcohol use disorders. Alzheimer's=Alzheimer's disease and other dementias. Animal=Animal contact. Anxiety=Anxiety disorders. Appendicit=Appendicitis. Asthma=Asthma. Back + neck=Low back and neck pain. Bipolar=Bipolar disorder. Bladder C=Bladder cancer. Brain C=Brain and nervous system cancer. Breast C=Breast cancer. CKD=Chronic kidney disease. CMP=Cardiomyopathy and myocarditis. COPD=Chronic obstructive pulmonary disease. Cervix C=Cervical cancer. Chagas=Chagas disease. Cirr Alc=Cirrhosis and other chronic liver diseases due to alcohol use. Cirr HepB=Cirrhosis and other chronic liver diseases due to hepatitis B. Cirr HepC=Cirrhosis and other chronic liver diseases due to hepatitis C. Colorect C=Colon and rectum cancer. Comp Abort=Maternal abortion, miscarriage, and ectopic pregnancy. Conduct=Conduct disorder. Congenital=Congenital birth defects. Cysticer=Cysticercosis. Dengue=Dengue. Depression=Depressive disorders. Diabetes=Diabetes mellitus. Diarrhoea=Diarrhoeal diseases. Diphtheria=Diphtheria. Drown=Drowning. Drugs=Drug use disorders. Eating=Eating disorders. Ebola=Ebola virus disease. Echino=Cystic echinococcosis Encepha=Encephalitis. Endocar=Endocarditis. Endocrine=Endocrine, metabolic, blood, and immune disorders. Epilepsy=Epilepsy. F Body=Foreign body. FB Trema=Food-borne trematodiases Falls-Falls. Fire-Fire, heat, and hot substances. GWD=Guinea worm disease. Gall Bile=Gallbladder and biliary diseases. Gallblad C=Gallbladder and biliary tract cancer. Gastritis=Gastritis and duodenitis. Gout=Gout. Gyne=Gynaecological diseases. HIV=HIV/AIDS. HTN HD=Hypertensive heart disease. Haemog=Haemoglobinopathies and haemolytic anaemias. Heat + cold=Environmental heat and cold exposure. Hep=Hepatitis. Hernia=Inguinal, femoral, and abdominal hernia. Hodgkin's=Hodgkin's lymphoma. IBD=Inflammatory bowel disease. ID=Idiopathic developmental intellectual disability. IHD=Ischaemic heart disease. ILD=Interstitial lung disease and pulmonary sarcoidosis. Ileus=Paralytic ileus and intestinal obstruction. Intest Inf=Intestinal infectious diseases. Iodine=Iodine deficiency. Iron=Iron-deficiency anaemia. Kidney C=Kidney cancer, IF=I ymphatic filariasis. I RI=I ower respiratory infections. Larynx C=I arynx cancer, I eish=I eishmaniasis. I eprosy=I eprosy Leukaemia=Leukaemia. Lip Oral C=Lip and oral cavity cancer. Liver C=Liver cancer. Lung C=Tracheal, bronchus, and lung cancer. Lymphoma=Non-Hodgkin lymphoma. MS=Multiple sclerosis. Malaria=Malaria. Mat HTN=Maternal hypertensive disorders. Mat Haem=Maternal haemorrhage. Mat Sepsis=Maternal sepsis and other maternal infections. Measles=Measles. Mech=Exposure to mechanical forces. Med Treat=Adverse effects of medical treatment. Melanoma=Malignant skin melanoma. Meningitis=Meningitis. Mesothel=Mesothelioma. Migraine=Migraine. Myeloma=Multiple myeloma. NN Enceph=Neonatal encephalopathy due to birth apphyxia and trauma. NN Haemol=Haemolytic disease and other neonatal jaundice. NN Preterm=Neonatal preterm birth complications. NN Sepsis=Neonatal sepsis and other neonatal infections. Naesoph C=Naesopharynx cancer. Nematode=Intestinal nematode infections. Obst Labour=Maternal obstructed labour and uterine rupture. Oesophag C=Oesophageal cancer. Oncho=Onchocerciasis. Oral=Oral disorders. Osteoarth=Osteoarthritis. Oth Cardio=Other cardiovascular and circulatory diseases. Oth Cirr=Cirrhosis and other chronic liver diseases due to other causes. Oth Digest=Other digestive diseases. Oth Inf=Other infectious diseases. Oth MSK=Other musculoskeletal disorders. Oth Mat=Other maternal disorders. Oth Ment=Other mental and substance use disorders. Oth NN=Other neonatal disorders. Oth NTD=Other neglected tropical diseases. Oth Neopla=Other neoplasms. Oth Neuro=Other neurological disorders. Oth Nutr=Other nutritional deficiencies. Oth Phar C=Other pharynx cancer. Oth Resp=Other chronic respiratory diseases. Oth Trans=Other transport injuries. Oth Unint=Other unintentional injuries. Otitis=Otitis media. Ovary C=Ovarian cancer. PAD=Peripheral artery disease. PEM=Protein-energy malnutrition. PUD=Peptic ulcer disease. Pancreas C=Pancreatic cancer. Pancreatit=Pancreatitis. Parkinson's=Parkinson's disease. Pneumocon=Pneumoconiosis. Poison=Poisonings. Prostate C=Prostate cancer. RHD=Rheumatic heart disease. Rabies=Rabies. Rheu Arth=Rheumatoid arthritis. Road Inj=Road injuries. STD=Sexually transmitted diseases excluding HIV. Schisto=Schistosomiasis. Schiz=Schizophrenia. Self Harm=Self-harm. Sense=Sense organ diseases. Skin=Skin and subcutaneous diseases. Skin C=Non-melanoma skin cancer. Stomach C=Stomach cancer. Stroke=Cerebrovascular disease. TB=Tuberculosis. Tens Head=Tension-type headache. Testis C=Testicular cancer. Tetanus=Tetanus. Thyroid C=Thyroid cancer. Trachoma=Trachoma. URI=Upper respiratory infections. Urinary=Urinary diseases and male infertility. Uterus C=Uterine cancer. Varicella=Varicella and herpes zoster. Vasc Intest=Vascular intestinal disorders. Violence=Interpersonal violence. Vit A=Vitamin A deficiency. Whooping=Whooping cough. Yellow Fev=Yellow fever. YLD=years lived with disability. Zika=Zika virus disease.

|                           | 1         | 2         | 3         | 4         | 5             | 6         | 7         | 8         | 9           | 10      |
|---------------------------|-----------|-----------|-----------|-----------|---------------|-----------|-----------|-----------|-------------|---------|
| obal                      | Back pain | Migraine  | Hearing   | Iron      | MDD           | Neck pain | Oth MSK   | Diabetes  | Anxiety     | Falls   |
|                           | (0.92)    | (0.92)    | (1.14)    | (2.01)    | (0.97)        | (1.00)    | (1.15)    | (1.08)    | (0.89)      | (1.01)  |
| High income               | Back pain | Migraine  | MDD       | Hearing   | Neck pain     | Diabetes  | Anxiety   | Oth MSK   | Falls       | Osteoar |
| Thigh meanic              | (1.09)    | (0.98)    | (1.17)    | (1.17)    | (1.07)        | (1.19)    | (1.16)    | (1.82)    | (0.94)      | (0.98)  |
| High-income North America | Back pain | MDD       | Diabetes  | Oth MSK   | Migraine      | Neck pain | Anxiety   | Opioids   | Hearing     | Falls   |
| gcome reoren zunenea      | (0.78)    | (1.30)    | (1.48)    | (2.38)    | (0.87)        | (1.08)    | (1.24)    | (3.67)    | (0.95)      | (0.84)  |
| Canada                    | Back pain | Migraine  | Oth MSK   | Hearing   | Anxiety       | Diabetes  | MDD       | Falls     | Neck pain   | Osteoar |
|                           | (1.07)    | (1.00)    | (2.46)    | (1.05)    | (1.17)        | (1.15)    | (0.91)    | (0.81)    | (0.63)      | (1.02)  |
| Greenland                 | Back pain | MDD       | Migraine  | Oth MSK   | Anxiety       | Falls     | Neck pain | Diabetes  | Hearing     | Acne    |
| <del></del>               | (0.86)    | (1.90)    | (0.95)    | (2.26)    | (1.22)        | (1.05)    | (0.78)    | (0.83)    | (0.69)      | (1.23)  |
| USA                       | Back pain | MDD       | Diabetes  | Oth MSK   | Migraine      | Neck pain | Anxiety   | Opioids   | Hearing     | Falls   |
|                           | (0.75)    | (1.35)    | (1.52)    | (2.37)    | (0.85)        | (1.13)    | (1.25)    | (3.86)    | (0.94)      | (0.85   |
| Australasia               | Back pain | Migraine  | Oth MSK   | MDD       | Anxiety       | Neck pain | Asthma    | Hearing   | Falls       | Diabet  |
| 7.032.0.03.0              | (1.08)    | (1.05)    | (2.56)    | (1.31)    | (1.36)        | (0.87)    | (1.85)    | (0.86)    | (0.70)      | (0.73   |
| Australia                 | Back pain | Migraine  | Oth MSK   | MDD       | Anxiety       | Neck pain | Asthma    | Hearing   | Falls       | Diabet  |
| Nostralia                 | (1.04)    | (1.06)    | (2.69)    | (1.34)    | (1.34)        | (0.87)    | (1.84)    | (0.85)    | (0.70)      | (0.76   |
| New Zealand               | Back pain | Migraine  | Anxiety   | MDD       | Oth MSK       | Neck pain | Asthma    | Hearing   | Falls       | Edent   |
| New Zealand               | (1.31)    | (1.00)    | (1.42)    | (1.15)    | (1.84)        | (0.91)    | (1.95)    | (0.92)    | (0.75)      | (1.45   |
| High income Asia Basife   | Back pain | Hearing   | Migraine  | Diabetes  | MDD           | Oth MSK   | Falls     | Neck pain | Alzheimer's | Anxie   |
| High-income Asia Pacific  | (1.32)    | (1.33)    | (0.87)    | (1.41)    | (1.10)        | (1.81)    | (0.99)    | (0.81)    | (2.36)      | (0.83   |
| D :                       | Back pain | Diabetes  | Migraine  | Oth MSK   | Falls         | Anxiety   | Acne      | MDD       | Neck pain   | Derma   |
| Brunei                    | (0.82)    | (1.55)    | (0.90)    | (1.46)    | (0.78)        | (0.81)    | (1.40)    | (0.66)    | (0.57)      | (1.18   |
|                           | Back pain | Hearing   | Diabetes  | Migraine  | MDD           | Falls     | Oth MSK   | Neck pain | Alzheimer's | Anxie   |
| Japan                     | (1.45)    | (1.52)    | (1.44)    | (0.82)    | (1.03)        | (1.05)    | (1.81)    | (0.85)    | (2.85)      | (0.7    |
|                           | Back pain | Migraine  | MDD       | Oth MSK   | Falls         | Hearing   | Neck pain | Diabetes  | Anxiety     | Acn     |
| Singapore                 | (0.85)    | (0.86)    | (0.95)    | (1.67)    | (0.85)        | (0.78)    | (0.71)    | (0.87)    | (0.83)      | (1.17   |
|                           | Back pain | Migraine  | MDD       | Diabetes  | Oth MSK       | Hearing   | Falls     | Neck pain | Anxiety     | Acn     |
| South Korea               | (1.04)    | (0.97)    | (1.27)    | (1.37)    | (1.81)        | (0.91)    | (0.88)    | (0·75)    | (0.91)      | (1.09   |
|                           | Back pain | Migraine  | Hearing   | Neck pain | MDD           | Anxiety   | Falls     | Diabetes  | Oth MSK     | Osteo   |
| Western Europe            | (1·25)    | (1·11)    | (1.34)    | (1·21)    | (1.10)        | (1·20)    | (1.06)    | (0·92)    | (1.26)      | (0.9)   |
|                           |           | 1 /       |           |           | Falls         | MDD       |           | Diabetes  | Oth MSK     | Eden    |
| Andorra                   | Back pain | Migraine  | Neck pain | Hearing   |               |           | Anxiety   |           |             |         |
|                           | (1·72)    | (1.14)    | (1·22)    | (1.10)    | (0.99)        | (1.02)    | (1.16)    | (0.76)    | (1.21)      | (1.28   |
| Austria                   | Back pain | Migraine  | Neck pain | Falls     | Hearing       | Anxiety   | MDD       | Edentul   | Diabetes    | Oth N   |
|                           | (1.12)    | (1.22)    | (1.10)    | (1.18)    | (1.16)        | (1.17)    | (0.81)    | (1.51)    | (0.74)      | (1.15   |
| Belgium                   | Back pain | Migraine  | Neck pain | Hearing   | MDD           | Falls     | Anxiety   | Diabetes  | Edentul     | Oth N   |
|                           | (1.22)    | (1.11)    | (1.14)    | (1.22)    | (1.21)        | (1.19)    | (1.10)    | (0.82)    | (1.37)      | (1.10   |
| Cyprus                    | Back pain | Migraine  | Neck pain | Anxiety   | Hearing       | Diabetes  | Falls     | MDD       | Oth MSK     | Acn     |
| 21                        | (1.16)    | (1.20)    | (1.18)    | (1.19)    | (0.99)        | (1.03)    | (0.89)    | (0.82)    | (1.11)      | (1.0    |
| Denmark                   | Back pain | Migraine  | Neck pain | Falls     | Anxiety       | MDD       | Hearing   | Oth MSK   | Diabetes    | Osteo   |
| Seman                     | (1.85)    | (1.06)    | (1.21)    | (0.94)    | (1.14)        | (0.77)    | (0.76)    | (1.39)    | (0.79)      | (0.9    |
| Finland                   | Back pain | Migraine  | Neck pain | Falls     | MDD           | Diabetes  | Hearing   | Anxiety   | Edentul     | Isch St |
| Timana                    | (1.18)    | (1.09)    | (1.39)    | (1.33)    | (1.30)        | (1.13)    | (0.96)    | (0.84)    | (1.40)      | (1.2    |
| France                    | Back pain | Migraine  | MDD       | Hearing   | Falls         | Anxiety   | Neck pain | Oth MSK   | Diabetes    | Oth Ca  |
| Trance                    | (1.17)    | (1.10)    | (1.29)    | (1.28)    | (1.18)        | (1.25)    | (0.96)    | (1.22)    | (0.71)      | (1.9)   |
| Cormany                   | Back pain | Hearing   | Migraine  | Neck pain | Anxiety       | Falls     | MDD       | Diabetes  | Oth MSK     | Osteoa  |
| Germany                   | (1.39)    | (1.62)    | (1.04)    | (1.32)    | (1.27)        | (1.08)    | (1.04)    | (1.15)    | (1.23)      | (1.0    |
| 6                         | Back pain | Migraine  | Hearing   | Neck pain | MDD           | Anxiety   | Falls     | COPD      | Edentul     | Oth M   |
| Greece                    | (1.25)    | (1.12)    | (1.51)    | (1.43)    | (1.21)        | (1.20)    | (1.01)    | (2.89)    | (1.59)      | (1.0    |
|                           | Back pain | Migraine  | Neck pain | Anxiety   | Hearing       | Falls     | MDD       | Oth MSK   | Asthma      | Derma   |
| Iceland                   | (1.13)    | (1.10)    | (1.07)    | (1.13)    | (0.92)        | (0.79)    | (0.82)    | (1.12)    | (1.26)      | (1.5    |
|                           | Back pain | Migraine  | Neck pain | MDD       | Anxiety       | Falls     | Hearing   | Asthma    | Diabetes    | Oth M   |
| Ireland                   | (0.98)    | (1.12)    | (1.12)    | (1.11)    | (1.22)        | (0.97)    | (0.88)    | (1.59)    | (0.75)      | (1.12   |
|                           | Back pain | Migraine  | Neck pain | MDD       | Hearing       | Diabetes  | Anxiety   | Falls     | Oth MSK     | Acn     |
| Israel                    | (1·11)    | (1·07)    | (1·09)    | (0.95)    | (0·90)        | (0.88)    | (0.81)    | (0.88)    | (0.92)      | (1.0)   |
|                           | Back pain | Migraine  | Hearing   | Neck pain | Falls         | Anxiety   | MDD       | Diabetes  | Oth MSK     | Alzheir |
| Italy                     | (1·25)    | (1.22)    | (1.57)    | (1·37)    |               | (1.21)    | (1.01)    | (1.07)    | (1·36)      | (2.49   |
|                           |           |           |           |           | (1·14)        | Falls     |           |           | Asthma      | Oth Ca  |
| Luxembourg                | Back pain | Migraine  | Neck pain | Anxiety   | MDD<br>(0.05) |           | Hearing   | Diabetes  |             |         |
|                           | (1·08)    | (1.23)    | (1·13)    | (1.15)    | (0.95)        | (0.86)    | (0.90)    | (0.84)    | (1·54)      | (1.8)   |
| Malta                     | Back pain | Migraine  | Neck pain | Hearing   | Falls         | Anxiety   | MDD       | Diabetes  | Oth MSK     | Asthi   |
|                           | (1·27)    | (1.15)    | (1·30)    | (1.21)    | (1.11)        | (1.17)    | (0.83)    | (0.99)    | (1.15)      | (1.29   |
| Netherlands               | Back pain | Migraine  | Neck pain | Anxiety   | Hearing       | MDD       | Diabetes  | Falls     | Edentul     | Oth N   |
|                           | (1.21)    | (1.14)    | (1.36)    | (1.49)    | (1.07)        | (1.02)    | (1.07)    | (0.76)    | (1.66)      | (1.4    |
| Norway                    | Back pain | Migraine  | Neck pain | Anxiety   | MDD           | Falls     | Hearing   | Diabetes  | Oth MSK     | Asthi   |
| · ···· <b>/</b>           | (0.92)    | (0.99)    | (1.21)    | (1.35)    | (1.01)        | (0.94)    | (0.83)    | (0.92)    | (1.00)      | (1.14   |
| Portugal                  | Back pain | Migraine  | MDD       | Neck pain | Hearing       | Anxiety   | Diabetes  | Falls     | Oth MSK     | Asthi   |
| ·                         | (1.43)    | (1.19)    | (1.40)    | (1.50)    | (1.44)        | (1.20)    | (1.22)    | (1.11)    | (1.22)      | (1.4    |
| Spain                     | Back pain | Migraine  | Hearing   | Neck pain | MDD           | Anxiety   | Falls     | Diabetes  | Oth MSK     | Osteoa  |
| эраш                      | (1.06)    | (1.21)    | (1.39)    | (1.15)    | (1.04)        | (1.21)    | (1.04)    | (0.86)    | (1.18)      | (1.0    |
| Swadon                    | Back pain | Neck pain | MDD       | Migraine  | Diabetes      | Hearing   | Falls     | Anxiety   | Dermatitis  | Oth M   |
| Sweden                    | (1.23)    | (1.79)    | (1.39)    | (0.91)    | (1.29)        | (1.04)    | (1.09)    | (1.12)    | (1.80)      | (1.18   |
| 6 % 1 1                   | Back pain | Migraine  | Neck pain | Hearing   | Falls         | Anxiety   | MDD       | Oth MSK   | Edentul     | Diabet  |
| Switzerland               | (1.32)    | (1.14)    | (1.23)    | (1.05)    | (1.04)        | (1.16)    | (0.98)    | (1.29)    | (1.40)      | (0.6    |

(Figure 7 continues on next page)

|  | 1                   | 2                      | 3                   | 4                   | 5                     | 6                     | 7                   | 8                   | 9                     | 10                 |
|--|---------------------|------------------------|---------------------|---------------------|-----------------------|-----------------------|---------------------|---------------------|-----------------------|--------------------|
| UK   | Back pain           | Migraine               | Hearing             | MDD                 | Neck pain             | Falls                 | Anxiety             | Oth MSK             | Asthma                | Diabetes           |
|  | (1.36)              | (1.05)                 | (1.21)              | (1.13)              | (1.06)                | (1.00)                | (1.05)              | (1.40)              | (1.47)                | (0.74)             |
| England  | Back pain           | Migraine               | Hearing             | MDD                 | Neck pain             | Falls                 | Anxiety             | Oth MSK             | Asthma                | Diabetes           |
| _  | (1·41)              | (1.03)                 | (1·24)              | (1.12)              | (1.00)                | (0.99)<br>Hearing     | (1.03)              | (1.41)              | (1·44)                | (0·74)<br>Diabetes |
| Northern Ireland   | Back pain<br>(1.08) | Migraine<br>(1·12)     | Neck pain<br>(1·19) | Anxiety<br>(1.35)   | MDD<br>(1·12)         | (1.06)                | Falls<br>(0.95)     | Asthma<br>(1.55)    | Oth MSK<br>(1.22)     | (0.73)             |
|  | Back pain           | Migraine               | Neck pain           | MDD                 | Falls                 | Hearing               | Anxiety             | Oth MSK             | Asthma                | Diabetes           |
| Scotland   | (1.16)              | (1.18)                 | (1.50)              | (1.19)              | (1.17)                | (1.02)                | (1.12)              | (1.35)              | (1.65)                | (0.75)             |
|  | Back pain           | Migraine               | Neck pain           | MDD                 | Hearing               | Falls                 | Anxiety             | Oth MSK             | Asthma                | Diabetes           |
| Wales  | (1.15)              | (1.11)                 | (1.47)              | (1.11)              | (1.03)                | (1.09)                | (1.08)              | (1.36)              | (1.55)                | (0.82)             |
| Southern Latin America   | Back pain           | Migraine               | Oth MSK             | Anxiety             | MDD                   | Hearing               | Neck pain           | Diabetes            | Acne                  | Asthma             |
| 300 them Eutin America   | (1.26)              | (0.98)                 | (2.05)              | (1.38)              | (0.98)                | (0.95)                | (0.91)              | (0.88)              | (1.13)                | (1.20)             |
| Argentina  | Back pain           | Migraine               | Oth MSK             | Anxiety             | MDD                   | Hearing               | Neck pain           | Diabetes            | Acne                  | Asthma             |
| _  | (1·22)              | (0.97)                 | (1·97)              | (1.37)              | (0·93)                | (0.93)                | (0·90)              | (0.93)              | (1.15)                | (1·18)<br>Asthma   |
| Chile  | Back pain<br>(1·34) | Migraine<br>(0.98)     | Oth MSK<br>(2·26)   | Anxiety<br>(1.39)   | MDD<br>(1·12)         | Hearing<br>(0.96)     | Neck pain<br>(0.93) | Diabetes<br>(0.77)  | Acne<br>(1·12)        | (1·22)             |
|  | Back pain           | Migraine               | Oth MSK             | Anxiety             | Hearing               | MDD                   | Neck pain           | Diabetes            | Asthma                | Acne               |
| Uruguay  | (1.24)              | (0.99)                 | (1.95)              | (1.40)              | (1.19)                | (0.96)                | (1.03)              | (0.82)              | (1.28)                | (1.06)             |
| Control Contro | Back pain           | Falls                  | Migraine            | Hearing             | MDD                   | Neck pain             | Isch stroke         | Diabetes            | Osteoarth             | Alcohol            |
| Central Europe, eastern Europe, and central Asia   | (1.21)              | (1.99)                 | (1.06)              | (1.34)              | (0.97)                | (0.90)                | (2.09)              | (0.89)              | (1.36)                | (2.13)             |
| Eastern Europe   | Back pain           | Falls                  | Migraine            | Hearing             | MDD                   | Isch stroke           | Alcohol             | Neck pain           | Osteoarth             | Diabetes           |
| Lastern Lorope   | (1.23)              | (1.89)                 | (1.10)              | (1.41)              | (1.17)                | (2.57)                | (2.99)              | (0.93)              | (1.47)                | (0.90)             |
| Belarus  | Back pain           | Falls                  | Migraine            | Hearing             | MDD                   | Neck pain             | Alcohol             | Isch stroke         | Osteoarth             | Diabetes           |
|  | (1.34)              | (2.37)                 | (1.15)              | (1.43)              | (1.28)                | (0.95)                | (2.73)              | (2.25)              | (1.48)                | (0.82)             |
| Estonia  | Back pain           | Falls                  | Migraine            | Hearing             | MDD                   | Diabetes              | Neck pain           | Isch stroke         | Osteoarth             | Alcohol            |
|  | (1.26)<br>Back pain | (1·80)<br><b>Falls</b> | (1·10)<br>Migraine  | (1·54)<br>Hearing   | (1.26)<br>Isch stroke | (1·16)<br>MDD         | (0.90)<br>Diabetes  | (1.88)<br>Neck pain | (1·47)<br>Osteoarth   | (2·62)<br>Alcohol  |
| Latvia   | (1·36)              | (1.98)                 | (1·12)              | (1.63)              | (2·93)                | (1.09)                | (1·17)              | (0.95)              | (1.60)                | (2.36)             |
|  | Back pain           | Falls                  | Hearing             | Migraine            | MDD                   | Isch stroke           | Neck pain           | Osteoarth           | Alcohol               | Diabetes           |
| Lithuania  | (1.32)              | (2.18)                 | (1.56)              | (1.06)              | (1.41)                | (2.24)                | (0.92)              | (1.50)              | (2.36)                | (0.81)             |
| A distribution   | Back pain           | Migraine               | Hearing             | Falls               | MDD                   | Neck pain             | Alcohol             | Diabetes            | Osteoarth             | Anxiety            |
| Moldova  | (1.66)              | (1.26)                 | (1.44)              | (2.28)              | (1.04)                | (1.08)                | (2.47)              | (1.02)              | (1.64)                | (0.70)             |
| Russia   | Back pain           | Falls                  | Migraine            | Hearing             | MDD                   | Isch stroke           | Alcohol             | Neck pain           | Osteoarth             | Diabetes           |
| Nussia   | (1.12)              | (1.87)                 | (1.07)              | (1.36)              | (1.10)                | (2.67)                | (3.11)              | (0.92)              | (1.46)                | (0.92)             |
| Ukraine  | Back pain           | Migraine               | Falls               | Hearing             | MDD                   | Neck pain             | Isch stroke         | Alcohol             | Osteoarth             | Diabetes           |
|  | (1.61)              | (1.18)                 | (2.06)              | (1.62)              | (1.38)                | (1.02)                | (2.75)              | (2.78)              | (1.59)                | (0.88)             |
| Central Europe   | Back pain<br>(1.36) | Falls<br>(2·43)        | Migraine<br>(1·07)  | Hearing<br>(1.46)   | Neck pain<br>(0.93)   | Diabetes<br>(1.05)    | MDD<br>(0.78)       | Osteoarth<br>(1.43) | Isch stroke<br>(1.72) | Anxiety<br>(0.80)  |
|  | Back pain           | Migraine               | Falls               | Hearing             | Neck pain             | Anxiety               | MDD                 | Osteoarth           | Refraction            | Diabetes           |
| Albania  | (1.70)              | (1.11)                 | (2.44)              | (1.47)              | (1.00)                | (0.83)                | (0.64)              | (1.42)              | (1.34)                | (0.62)             |
| Bosnia and   | Back pain           | Falls                  | Migraine            | Hearing             | Diabetes              | Neck pain             | Isch stroke         | Osteoarth           | MDD                   | Anxiety            |
| Herzegovina  | (1.66)              | (2.78)                 | (1.14)              | (1.72)              | (1.51)                | (1.13)                | (2.90)              | (1.72)              | (0.75)                | (0.84)             |
| Bulgaria   | Back pain           | Falls                  | Hearing             | Migraine            | Neck pain             | Diabetes              | Isch stroke         | MDD                 | Osteoarth             | Anxiety            |
| Bulgaria   | (1.36)              | (2.31)                 | (1.64)              | (1.07)              | (0.99)                | (1.20)                | (2.32)              | (0.85)              | (1.57)                | (0.83)             |
| Croatia  | Back pain           | Falls                  | Hearing             | Migraine            | MDD                   | Neck pain             | Diabetes            | Osteoarth           | Isch stroke           | Anxiety            |
|  | (1·43)              | (2·33)<br><b>Falls</b> | (1.58)              | (1·06)              | (0.99)                | (0.95)                | (1·11)<br>MDD       | (1·50)              | (1.85)<br>Isch stroke | (0·81)             |
| Czech Republic   | Back pain<br>(1.38) | (2·72)                 | Migraine<br>(1·05)  | Hearing<br>(1·39)   | Diabetes<br>(1.41)    | Neck pain<br>(0.90)   | (0.89)              | Osteoarth<br>(1.36) | (1·47)                | Anxiety<br>(0.79)  |
|  | Back pain           | Falls                  | Migraine            | Hearing             | Diabetes              | MDD                   | Neck pain           | Isch stroke         | Osteoarth             | Anxiety            |
| Hungary  | (1.50)              | (2.69)                 | (1.08)              | (1.49)              | (1.21)                | (0.97)                | (0.95)              | (1.98)              | (1.49)                | (0.81)             |
| Masadania  | Back pain           | Falls                  | Migraine            | Hearing             | Diabetes              | Neck pain             | MDD                 | Anxiety             | Isch stroke           | Osteoarth          |
| Macedonia  | (1.27)              | (2.09)                 | (1.10)              | (1.34)              | (1.32)                | (0.94)                | (0.70)              | (0.81)              | (2.01)                | (1.38)             |
| Montenegro   | Back pain           | Falls                  | Migraine            | Hearing             | Diabetes              | Neck pain             | MDD                 | Osteoarth           | Anxiety               | IHD                |
|  | (1.34)              | (2.00)                 | (1.06)              | (1.37)              | (1.11)                | (0.90)                | (0.79)              | (1.35)              | (0.79)                | (1.92)             |
| Poland   | Back pain           | Falls                  | Migraine            | Hearing             | Neck pain             | Diabetes              | Refraction          | Osteoarth           | Anxiety               | MDD                |
|  | (1·23)              | (2·36)                 | (1.08)              | (1·39)              | (0.89)<br>Neck pain   | (0.96)<br>Isch stroke | (2·55)<br>Osteoarth | (1·34)              | (0.80)<br>Anviotu     | (0.66)             |
| Romania  | Back pain<br>(1·41) | Falls<br>(2·49)        | Migraine<br>(1·07)  | Hearing<br>(1.53)   | (0.96)                | (2.08)                | (1.53)              | MDD<br>(0.79)       | Anxiety<br>(0.79)     | Iron<br>(3·14)     |
|  | Back pain           | Falls                  | Migraine            | Hearing             | Diabetes              | Neck pain             | MDD                 | Isch stroke         | Osteoarth             | Anxiety            |
| Serbia   | (1.61)              | (2.53)                 | (1.09)              | (1.66)              | (1.44)                | (1.04)                | (0.88)              | (2.78)              | (1.77)                | (0.82)             |
| Clavakia   | Back pain           | Falls                  | Migraine            | Hearing             | Neck pain             | MDD                   | Diabetes            | Osteoarth           | Anxiety               | Isch stroke        |
| Slovakia   | (1.37)              | (2.20)                 | (1.08)              | (1.24)              | (0.87)                | (0.73)                | (0.86)              | (1.25)              | (0.80)                | (1.36)             |
| Slovenia   | Back pain           | Falls                  | Migraine            | Hearing             | MDD                   | Neck pain             | Diabetes            | Osteoarth           | Anxiety               | Edentul            |
| 3.0.0  | (1.44)              | (3.36)                 | (1.05)              | (1.39)              | (1.02)                | (0.92)                | (1.01)              | (1.43)              | (0.79)                | (1.60)             |
| Central Asia   | Back pain           | Migraine               | Iron                | Hearing             | Falls                 | MDD                   | Neck pain           | Anxiety             | Diabetes              | Refraction         |
|  | (0.95)              | (0.98)<br>Migraine     | (3.02)              | (0.97)              | (1·43)                | (0.76)                | (0.79)              | (0.59)              | (0.62)                | (1·21)             |
| Armenia  | Back pain<br>(1·20) | Migraine<br>(1.04)     | Hearing<br>(1.20)   | Falls<br>(1.52)     | Neck pain             | Diabetes<br>(1·11)    | MDD<br>(0.78)       | Osteoarth<br>(1.42) | Refraction (1.62)     | Anxiety<br>(0.63)  |
|  | Back pain           | (1.04)<br>Migraine     | (1·39)<br>Hearing   | (1·53)<br>Falls     | (0.96)<br>Iron        | Neck pain             | MDD                 | (1·42)<br>Diabetes  | Alcohol               | Anxiety            |
| Azerbaijan   | (0·97)              | (1.01)                 | (1.00)              | (1.27)              | (2.35)                | (0·84)                | (0.62)              | (0.81)              | (1.67)                | (0·60)             |
| Azerbaijan   | ( ),                |                        |                     |                     |                       | MDD                   | Diabetes            |                     |                       | Refraction         |
| -  | Back pain           | Migraine               | Hearing             | Falls               | Neck pain             | עטאו                  | Diabetes            | HOH                 | Osteoarth             |                    |
| Georgia  | Back pain<br>(1·18) | Migraine<br>(1·01)     | Hearing<br>(1·55)   | <b>Falls</b> (1·67) | Neck pain<br>(1.01)   | (0·81)                | (0.96)              | 1ron<br>(1·93)      | (1·46)                | (1.73)             |
| -  |                     |                        | _                   |                     |                       |                       |                     |                     |                       |                    |

|                                  | 1                       | 2                       | 3                       | 4                   | 5                    | 6                   | 7                   | 8                     | 9                     | 10                     |
|----------------------------------|-------------------------|-------------------------|-------------------------|---------------------|----------------------|---------------------|---------------------|-----------------------|-----------------------|------------------------|
| Kyrgyzstan                       | Back pain<br>(1.11)     | lron<br>(2.00)          | Migraine<br>(1.04)      | Hearing             | MDD<br>(0.82)        | <b>Falls</b> (1.76) | Neck pain<br>(0.86) | Alcohol<br>(1.66)     | <b>Anxiety</b> (0.61) | Refraction<br>(1.05)   |
| AAi                              | Back pain               | Migraine                | Falls                   | (0.97)<br>Iron      | MDD                  | Hearing             | Alcohol             | Neck pain             | Anxiety               | Refraction             |
| Mongolia                         | (0.98)                  | (1.02)                  | (2.13)                  | (2.00)              | (1.00)               | (0.88)              | (2.26)              | (0.82)                | (0.59)                | (1.04)                 |
| Tajikistan                       | Back pain<br>(1.11)     | Migraine<br>(1.07)      | (1.06)                  | Hearing<br>(0.89)   | <b>Falls</b> (2.07)  | MDD<br>(0.60)       | Neck pain<br>(0.85) | <b>Anxiety</b> (0.63) | <b>Acne</b> (0.87)    | Refraction<br>(0.95)   |
| Toulous aniste a                 | Back pain               | Migraine                | Falls                   | Hearing             | MDD                  | Iron                | Neck pain           | Anxiety               | Diabetes              | Acne                   |
| Turkmenistan                     | (0.81)                  | (0.97)                  | (1.10)                  | (0.80)              | (0.67)               | (1.95)              | (0.70)              | (0.58)                | (0.55)                | (0.79)                 |
| Uzbekistan                       | <b>Back pain</b> (0.96) | (3.49)                  | Migraine<br>(1.00)      | Hearing<br>(0.92)   | Falls<br>(1.49)      | MDD<br>(0.72)       | Neck pain<br>(0.78) | Anxiety<br>(0.60)     | Diabetes<br>(0.63)    | Refraction<br>(1.10)   |
| Late Associated Calling          | Back pain               | Migraine                | Diabetes                | Hearing             | MDD                  | Anxiety             | Oth MSK             | Neck pain             | Falls                 | Iron                   |
| Latin America and Caribbean      | (0.81)                  | (1.00)                  | (1.29)                  | (1.02)              | (0.92)               | (1.03)              | (1.15)              | (0.89)                | (0.94)                | (1.09)                 |
| Central Latin America            | Migraine<br>(0.97)      | Diabetes<br>(1.71)      | Back pain<br>(0.60)     | Hearing<br>(0.97)   | MDD<br>(0.79)        | Oth MSK<br>(1.05)   | Neck pain<br>(0.84) | Anxiety<br>(0.68)     | Acne<br>(0.86)        | Refraction<br>(1.13)   |
|                                  | Migraine                | Back pain               | Hearing                 | Oth MSK             | Diabetes             | Neck pain           | MDD                 | Asthma                | Anxiety               | Refraction             |
| Colombia                         | (1.04)                  | (0.74)                  | (1.06)                  | (1.14)              | (1.02)               | (0.92)              | (0.68)              | (1.25)                | (0.62)                | (1.28)                 |
| Costa Rica                       | Migraine<br>(1.02)      | Back pain<br>(0.64)     | Hearing<br>(1.17)       | MDD<br>(0.05)       | Diabetes<br>(1.16)   | Oth MSK<br>(1.22)   | Neck pain           | Anxiety<br>(0.70)     | Asthma                | Osteoarth              |
| -1-1                             | Migraine                | Back pain               | Diabetes                | (0.95)<br>Hearing   | MDD                  | Neck pain           | (0.93)<br>Oth MSK   | Anxiety               | (1.30)<br>Asthma      | (1.11)<br>Refraction   |
| El Salvador                      | (1.05)                  | (0.73)                  | (1.45)                  | (1.14)              | (1.00)               | (0.93)              | (0.89)              | (0.72)                | (1.44)                | (1.27)                 |
| Guatemala                        | Migraine                | Back pain               | Diabetes                | MDD                 | Hearing              | Oth MSK             | Anxiety             | Neck pain             | Acne                  | Alcohol                |
|                                  | (1.03)<br>Migraine      | (0.83)<br>Back pain     | (1.40)<br>Hearing       | (1.00)<br>Diabetes  | (0.90)<br><b>MDD</b> | (0.77)<br>Oth MSK   | (0.72)<br>Neck pain | (0.85)<br>Anxiety     | (1.01)<br>Asthma      | (1.68)<br>Acne         |
| Honduras                         | (1.06)                  | (0.76)                  | (0.93)                  | (1.15)              | (0.83)               | (1.01)              | (0.90)              | (0.73)                | (1.42)                | (0.98)                 |
| Mexico                           | Diabetes                | Migraine                | Back pain               | Hearing             | MDD                  | Oth MSK             | Neck pain           | Anxiety               | Acne                  | Refraction             |
|                                  | (2.20)<br>Migraine      | (0.94)<br>Back pain     | (0.54)<br>MDD           | (0.95)<br>Hearing   | (0.77)<br>Diabetes   | (1.09)<br>Oth MSK   | (0.81)<br>Neck pain | (0.69)<br>Anxiety     | (0.86)<br>Refraction  | (1.13)<br>Acne         |
| Nicaragua                        | (1.08)                  | (0.75)                  | (0.92)                  | (0.98)              | (1.16)               | (0.93)              | (0.94)              | (0.74)                | (1.05)                | (0.91)                 |
| Panama                           | Migraine                | Back pain               | Diabetes                | Hearing             | MDD                  | Neck pain           | Oth MSK             | Anxiety               | Asthma                | Refraction             |
|                                  | (0.95)<br>Migraine      | (0.56)<br>Diabetes      | (1.29)<br>Back pain     | (1.00)<br>MDD       | (0.79)<br>Hearing    | (0.80)<br>Oth MSK   | (1.05)<br>Neck pain | (0.66)<br>Anxiety     | (1.22)<br>Acne        | (1.30)<br>Diarrhea     |
| Venezuela                        | (0.95)                  | (1.38)                  | (0.49)                  | (0.85)              | (0.92)               | (1.07)              | (0.78)              | (0.67)                | (0.84)                | (2.32)                 |
| Andean Latin America             | Back pain               | Migraine                | Hearing                 | Anxiety             | MDD                  | Neck pain           | Diabetes            | Iron                  | Dermatitis            | Oth MSK                |
|                                  | (0.95)<br>Back pain     | (0.96)<br>Migraine      | (1.04)<br>Iron          | (0.98)<br>Hearing   | (0.73)<br>MDD        | (0.85)<br>Anxiety   | (0.86)<br>Diabetes  | (1.06)<br>Neck pain   | (1.57)<br>Dermatitis  | (0.72)<br>Asthma       |
| Bolivia                          | (1.05)                  | (0.95)                  | (1.49)                  | (1.03)              | (0.93)               | (0.99)              | (0.99)              | (0.86)                | (1.72)                | (1.38)                 |
| Ecuador                          | Back pain               | Migraine                | MDD                     | Hearing             | Anxiety              | Diabetes            | Neck pain           | Oth MSK               | Dermatitis            | Falls                  |
|                                  | (0.91)                  | (0.91)                  | (0.89)                  | (0.96)              | (0.98)<br>Iron       | (0.96)              | (0.84)<br>MDD       | (0.76)<br>Diabetes    | (1.41)<br>Dermatitis  | (0.95)<br>Asthma       |
| Peru                             | Back pain<br>(0.94)     | Migraine<br>(0.99)      | Hearing<br>(1.07)       | (0.98)              | (1.30)               | Neck pain<br>(0.86) | (0.59)              | (0.77)                | (1.59)                | (1.27)                 |
| Caribbean                        | Migraine                | Back pain               | Diabetes                | MDD                 | Hearing              | Iron                | Oth MSK             | Anxiety               | Neck pain             | Asthma                 |
| Cuilbacuil                       | (1.00)                  | (0.68)                  | (1.50)                  | (1.10)              | (1.17)               | (1.93)              | (1.29)              | (0.99)                | (0.93)                | (1.59)                 |
| Antigua and Barbuda              | Migraine<br>(1.00)      | Diabetes<br>(1.72)      | Back pain<br>(0.56)     | (3.37)              | Oth MSK<br>(1.53)    | Hearing<br>(0.96)   | MDD<br>(0.84)       | Anxiety<br>(1.00)     | Neck pain<br>(0.84)   | Asthma<br>(1.43)       |
| The Bahamas                      | Migraine                | Diabetes                | Back pain               | Oth MSK             | Hearing              | MDD                 | Anxiety             | Neck pain             | Iron                  | Asthma                 |
| The bahamas                      | (0.99)                  | (1.70)                  | (0.57)                  | (1.90)              | (0.99)               | (0.86)              | (0.98)              | (0.84)                | (2.24)                | (1.37)                 |
| Barbados                         | Diabetes<br>(2.43)      | Migraine<br>(0.99)      | Back pain<br>(0.63)     | Hearing<br>(1.38)   | Oth MSK<br>(2.12)    | MDD<br>(0.99)       | Neck pain<br>(0.96) | (0.99)                | Osteoarth<br>(1.44)   | (2.42)                 |
| Belize                           | Migraine                | Iron                    | Diabetes                | Back pain           | Oth MSK              | MDD                 | Anxiety             | Asthma                | Hearing               | Neck pain              |
| Delize                           | (1.00)                  | (1.36)                  | (1.34)                  | (0.64)              | (1.14)               | (0.90)              | (1.00)              | (1.94)                | (0.79)                | (0.79)                 |
| Bermuda                          | Migraine<br>(0.96)      | <b>Back pain</b> (0.50) | Oth MSK<br>(1.75)       | Diabetes<br>(1.27)  | MDD<br>(0.92)        | Hearing<br>(0.89)   | (0.96)              | Neck pain<br>(0.76)   | Asthma<br>(1.44)      | <b>Iron</b> (2.55)     |
| Cuba                             | Migraine                | MDD                     | Hearing                 | Back pain           | Diabetes             | Oth MSK             | Neck pain           | Anxiety               | Falls                 | Iron                   |
| Cuba                             | (1.02)                  | (1.37)                  | (1.46)                  | (0.60)              | (1.38)               | (1.61)              | (1.04)              | (1.00)                | (1.10)                | (2.21)                 |
| Dominica                         | Diabetes<br>(1.96)      | Migraine<br>(0.99)      | <b>Back pain</b> (0.62) | Hearing<br>(1.11)   | Oth MSK<br>(1.47)    | MDD<br>(0.88)       | (0.98)              | Neck pain<br>(0.87)   | <b>Asthma</b> (1.53)  | Osteoarth<br>(1.07)    |
| Dominican Republic               | Migraine                | Back pain               | MDD                     | Hearing             | Anxiety              | Oth MSK             | Diabetes            | Neck pain             | Asthma                | Iron                   |
| Dominican Republic               | (0.98)                  | (0.69)                  | (0.91)                  | (0.98)              | (0.98)               | (1.10)              | (0.93)              | (0.82)                | (1.43)                | (1.06)                 |
| Grenada                          | Diabetes<br>(1.89)      | Migraine<br>(0.99)      | Oth MSK<br>(1.78)       | Back pain<br>(0.62) | MDD<br>(0.92)        | Hearing<br>(1.00)   | (0.99)              | <b>Asthma</b> (1.82)  | Neck pain<br>(0.81)   | Iron<br>(1.25)         |
| Guyana                           | MDD                     | Diabetes                | Migraine                | Iron                | Back pain            | Hearing             | Anxiety             | Oth MSK               | Asthma                | Neck pain              |
| Guyana                           | (1.64)                  | (1.99)                  | (1.02)                  | (1.75)              | (0.68)               | (0.95)              | (1.02)              | (1.08)                | (1.84)                | (0.92)                 |
| Haiti                            | (1.13)                  | Migraine<br>(1.16)      | Back pain<br>(0.88)     | MDD<br>(1.08)       | Hearing<br>(1.01)    | Oth MSK<br>(1.25)   | Diabetes<br>(1.46)  | <b>Asthma</b> (2.24)  | <b>Anxiety</b> (1.15) | Neck pain<br>(1.11)    |
| lamaica                          | Diabetes                | Migraine                | Back pain               | Oth MSK             | Hearing              | Iron                | MDD                 | Anxiety               | Neck pain             | Asthma                 |
| Jamaica                          | (2.25)                  | (0.99)                  | (0.67)                  | (1.55)              | (1.15)               | (1.99)              | (0.86)              | (0.98)                | (0.87)                | (1.62)                 |
| Puerto Rico                      | Diabetes                | Migraine<br>(0.07)      | Back pain<br>(0.52)     | Hearing             | MDD<br>(1.04)        | Oth MSK             | Neck pain           | Anxiety<br>(0.07)     | Osteoarth<br>(1.26)   | <b>Falls</b><br>(0.67) |
|                                  | (2.30)<br>Migraine      | (0.97)<br>Diabetes      | (0.52)<br>Back pain     | (1.17)<br>Hearing   | (1.04)<br>Oth MSK    | (1.72)<br>MDD       | (0.81)<br>Anxiety   | (0.97)<br>Neck pain   | (1.26)<br>Iron        | (0.67)<br>Asthma       |
| Saint Lucia                      | (1.04)                  | (1.83)                  | (0.69)                  | (1.18)              | (1.54)               | (1.02)              | (1.03)              | (0.94)                | (1.62)                | (1.58)                 |
| Saint Vincent and the Grenadines | Diabetes                | Migraine                | Back pain               | MDD<br>(1.02)       | Hearing              | Oth MSK             | Anxiety             | (1,41)                | Neck pain             | Asthma                 |
|                                  | (2.40)<br>MDD           | (1.04)<br>Diabetes      | (0.71)<br>Migraine      | (1.02)<br>Back pain | (1.11)<br>Oth MSK    | (1.31)<br>Hearing   | (1.02)<br>Anxiety   | (1.41)<br>Iron        | (0.96)<br>Neck pain   | (1.68)<br>Asthma       |
| Suriname                         | (1.55)                  | (1.89)                  | (1.00)                  | (0.64)              | (1.39)               | (1.01)              | (0.99)              | (1.57)                | (0.89)                | (1.70)                 |
|                                  | (2.93)                  | (2.09)                  | (2.00)                  | (0.04)              | (4.99)               | (2.01)              | (0.55)              | (4.5/)                | (0.09)                | (2.7.5)                |

|  | 1                       | 2                   | 3                   | 4                     | 5                    | 6                   | 7                        | 8                     | 9                      | 10                    |
|--|-------------------------|---------------------|---------------------|-----------------------|----------------------|---------------------|--------------------------|-----------------------|------------------------|-----------------------|
| Trinidad and Tobago                    | <b>Diabetes</b> (3.63)  | Migraine<br>(1·03)  | Back pain<br>(0.61) | MDD<br>(1·24)         | Oth MSK<br>(1·94)    | Hearing<br>(1·09)   | Anxiety<br>(1.01)        | Neck pain<br>(0.92)   | Asthma<br>(1·46)       | <b>Iron</b><br>(1⋅85) |
| Ve. 1 1 1                              | Diabetes                | Back pain           | Migraine            | Hearing               | Oth MSK              | MDD                 | Neck pain                | Anxiety               | Osteoarth              | Asthma                |
| Virgin Islands                         | (2.24)                  | (0.56)              | (0.94)              | (1.29)                | (2.00)               | (1.06)              | (0.88)                   | (0.95)                | (1.44)                 | (1.34)                |
| Tropical Latin America                 | Back pain<br>(1.06)     | Migraine<br>(1.05)  | Anxiety<br>(1.48)   | MDD<br>(1·09)         | Oth MSK<br>(1·35)    | Hearing<br>(1·04)   | Neck pain<br>(0.96)      | lron<br>(1⋅57)        | Falls<br>(1·22)        | Diabetes<br>(0.87)    |
| Brazil                                 | Back pain               | Migraine            | Anxiety             | MDD                   | Oth MSK              | Hearing             | Neck pain                | Iron                  | Falls                  | Diabetes              |
| DIAZII                                 | (1·05)                  | (1.04)              | (1.47)              | (1·09)                | (1·37)               | (1.04)              | (0.96)                   | (1.60)                | (1·21)                 | (0.86)                |
| Paraguay                               | Back pain<br>(0.96)     | Migraine<br>(1.01)  | Anxiety<br>(1.44)   | Diabetes<br>(1·20)    | MDD<br>(0.88)        | Hearing<br>(0.91)   | Iron<br>(1·41)           | Oth MSK<br>(0.94)     | Neck pain<br>(0.79)    | Asthma<br>(1·41)      |
| Southeast Asia, east Asia, and Oceania | Back pain               | Neck pain           | Hearing             | Migraine              | Diabetes             | MDD                 | Oth MSK                  | Anxiety               | Schiz                  | Isch stroke           |
|  | (0.71)<br>Neck pain     | (1·28)<br>Back pain | (1·19)<br>Hearing   | (0.69)<br>Migraine    | (1·13)<br>MDD        | (0.78)<br>Diabetes  | (1·11)<br>Oth MSK        | (0.78)<br>Isch stroke | (1·62)<br><b>Schiz</b> | (2.08)<br>Osteoarth   |
| East Asia                              | (1·50)                  | (0·61)              | (1.21)              | (0·64)                | (0.89)               | (1.12)              | (1.08)                   | (2.57)                | (1.89)                 | (1.46)                |
| China                                  | Neck pain               | Back pain           | Hearing             | MDD                   | Migraine             | Diabetes            | Isch stroke              | Oth MSK               | Schiz                  | Osteoarth             |
|  | (1.52)<br>Hearing       | (0.62)<br>Back pain | (1·20)<br>Neck pain | (0.90)<br><b>Iron</b> | (0.64)<br>Migraine   | (1·11)<br>Oth MSK   | (2.65)<br>Diabetes       | (1·06)<br><b>MDD</b>  | (1.90)<br>Anxiety      | (1·48)<br>Schiz       |
| North Korea                            | (1.61)                  | (1.05)              | (2.04)              | (0.81)                | (0.79)               | (1.07)              | (1.20)                   | (0.80)                | (0.93)                 | (1.91)                |
| Taiwan (Province of China)             | Diabetes<br>(1.90)      | Back pain<br>(0.65) | Hearing<br>(1·34)   | Neck pain<br>(1·22)   | Migraine<br>(0.67)   | Oth MSK<br>(1.60)   | Osteoarth<br>(1·30)      | Anxiety<br>(0.83)     | Schiz<br>(1·87)        | <b>MDD</b><br>(0.67)  |
|  | Back pain               | Migraine            | Hearing             | Diabetes              | Oth MSK              | Anxiety             | Neck pain                | Iron                  | COPD                   | MDD                   |
| Southeast Asia                         | (1.00)                  | (0.82)              | (1.18)              | (1.15)                | (1.15)               | (0.83)              | (0.84)                   | (1.15)                | (1.68)                 | (0.57)                |
| Cambodia                               | Back pain<br>(1.44)     | Iron<br>(1·28)      | Migraine<br>(0.92)  | Hearing<br>(1·14)     | Anxiety<br>(0.92)    | Oth MSK<br>(0.91)   | MDD<br>(0.72)            | Diabetes<br>(0.90)    | Acne<br>(1.08)         | Neck pain<br>(0.93)   |
| la de menio                            | Back pain               | Migraine            | Hearing             | Iron                  | Diabetes             | Oth MSK             | Anxiety                  | Neck pain             | COPD                   | Acne                  |
| Indonesia                              | (0.98)                  | (0.81)              | (1.06)              | (1.57)                | (1.15)               | (1.01)              | (0.84)                   | (0.84)                | (1.50)                 | (0.98)                |
| Laos                                   | Back pain<br>(1·12)     | Iron<br>(0⋅97)      | Migraine<br>(0.84)  | Hearing<br>(1.03)     | Anxiety<br>(0.98)    | Oth MSK<br>(0.92)   | Diabetes<br>(0.99)       | Acne<br>(1·14)        | <b>MDD</b><br>(0.58)   | Neck pain<br>(0.80)   |
| Malaysia                               | Back pain               | Diabetes            | Migraine            | MDD                   | Anxiety              | Oth MSK             | Neck pain                | Acne                  | Hearing                | Iron                  |
| Maiaysia                               | (0.69)                  | (1.39)              | (0.75)              | (0.82)                | (0.90)               | (1.09)              | (0.67)                   | (1.10)                | (0.61)                 | (1.79)                |
| Maldives                               | (2·90)                  | Back pain<br>(0.83) | Migraine<br>(0.81)  | Hearing<br>(1.01)     | Oth MSK<br>(1.06)    | Anxiety<br>(0.83)   | MDD<br>(0.70)            | Diabetes<br>(0.84)    | Neck pain<br>(0.72)    | Acne<br>(1·05)        |
| Mauritius                              | Diabetes                | Back pain           | Iron                | Hearing               | Migraine             | Oth MSK             | MDD                      | Neck pain             | Anxiety                | COPD                  |
| Muontios                               | (2.46) Back pain        | (0.92)<br>Hearing   | (3.78)<br>Migraine  | (1·33)<br>Iron        | (0.80)<br>Oth MSK    | (1.47)<br>Diabetes  | (0.89)<br>Anxiety        | (0.84)                | (0.86)<br><b>COPD</b>  | (2·37)<br>Acne        |
| Myanmar                                | (1·09)                  | (1.63)              | (0.89)              | (1.06)                | (1·08)               | (1.05)              | (0·91)                   | Neck pain<br>(0.94)   | (1.56)                 | (1·02)                |
| Philippines                            | Back pain               | Migraine            | Diabetes            | Hearing               | Oth MSK              | Anxiety             | COPD                     | Acne                  | Neck pain              | Asthma                |
|  | (1.00)<br>Back pain     | (0.78)<br>Hearing   | (1.29)<br>Diabetes  | (1.03)<br>Migraine    | (1·09)<br><b>MDD</b> | (0.82)<br>Anxiety   | (1.68)<br>Neck pain      | (1.06)<br>Oth MSK     | (0.74)<br>COPD         | (1·36)<br>Iron        |
| Sri Lanka                              | (0.97)                  | (1.52)              | (1.78)              | (0.80)                | (0.80)               | (0.86)              | (0.86)                   | (0.98)                | (1.90)                 | (1.28)                |
| Seychelles                             | <b>Back pain</b> (0.86) | Migraine<br>(0.78)  | Hearing<br>(1·17)   | Diabetes<br>(1.33)    | Oth MSK<br>(1·17)    | Anxiety<br>(0.83)   | Neck pain<br>(0.81)      | COPD<br>(2·10)        | <b>MDD</b><br>(0.58)   | Osteoarth<br>(1·22)   |
|  | Back pain               | Oth MSK             | Hearing             | Migraine              | Neck pain            | COPD                | Diabetes                 | MDD                   | Anxiety                | Osteoarth             |
| Thailand                               | (1.03)                  | (2.19)              | (1.61)              | (0.86)                | (0.96)               | (2.58)              | (1.05)                   | (0.76)                | (0.90)                 | (1.30)                |
| Timor-Leste                            | Back pain<br>(0.96)     | Iron<br>(0.84)      | Migraine<br>(0.78)  | Hearing<br>(1.07)     | MDD<br>(0.72)        | <b>LF</b> (5934·58) | <b>Anxiety</b><br>(0.83) | Acne<br>(1·13)        | Conflict<br>(106.53)   | Refraction<br>(1.07)  |
| Vietnam                                | Back pain               | Migraine            | Hearing             | Oth MSK               | Diabetes             | Neck pain           | COPD                     | MDD                   | Anxiety                | Acne                  |
| Vietnam                                | (1.13)                  | (0.88)              | (1.24)              | (1.12)                | (0.98)               | (0.93)              | (1.74)                   | (0.65)                | (0.69)                 | (0.90)                |
| Oceania                                | Diabetes<br>(2·44)      | Back pain<br>(1·12) | Iron<br>(1·01)      | Hearing<br>(1·12)     | Migraine<br>(0.79)   | Asthma<br>(2·13)    | Oth MSK<br>(1.01)        | Hookworm<br>(5·31)    | MDD<br>(0.77)          | Anxiety<br>(0.89)     |
| American Samoa                         | Diabetes                | Back pain           | Iron                | Migraine              | Oth MSK              | Asthma              | Hearing                  | Neck pain             | Anxiety                | Osteoarth             |
|  | (2.89)<br>Diabetes      | (0.65)<br>Back pain | (2·44)<br>Iron      | (0.63)<br>Migraine    | (1·10)<br>Hearing    | (1.60)<br>Oth MSK   | (0.76)<br><b>MDD</b>     | (0.75)<br>Asthma      | (0.74)<br>Anxiety      | (1·21)<br>Acne        |
| Federated States of Micronesia         | (2.49)                  | (0·85)              | (1.49)              | (0·70)                | (1.02)               | (0.95)              | (0.73)                   | (1.83)                | (0.83)                 | (1.13)                |
| Fiji                                   | Diabetes                | Back pain           | Migraine            | Hearing               | Iron                 | Neck pain           | Oth MSK                  | Asthma                | MDD                    | Anxiety               |
|  | (4·40)<br>Diabetes      | (0.74)<br>Back pain | (0.68)<br>Hearing   | (1.03)<br>Migraine    | (2·22)<br>MDD        | (0.87)<br>Oth MSK   | (1·12)<br>Neck pain      | (1.68)<br>Iron        | (0·71)<br>Asthma       | (0.80)<br><b>COPD</b> |
| Guam                                   | (2.43)                  | (0.63)              | (0.97)              | (0.63)                | (0.81)               | (1.39)              | (0.80)                   | (3.16)                | (1.47)                 | (2.47)                |
| Kiribati                               | Diabetes<br>(3.99)      | Iron<br>(1⋅01)      | Back pain<br>(1.08) | Hearing<br>(1·17)     | Migraine<br>(0.84)   | Asthma<br>(2·16)    | Oth MSK<br>(1.03)        | MDD<br>(0.78)         | Anxiety<br>(0.94)      | Neck pain<br>(1.22)   |
|  | Diabetes                | Iron                | Back pain           | Migraine              | Hearing              | Oth MSK             | Asthma                   | MDD                   | Anxiety                | Neck pain             |
| Marshall Islands                       | (4.32)                  | (1.54)              | (0.87)              | (0.70)                | (0.95)               | (0.98)              | (1.82)                   | (0.68)                | (0.81)                 | (0.90)                |
| Northern Mariana Islands               | Diabetes<br>(1.62)      | Back pain<br>(0.59) | Migraine<br>(0.70)  | Iron<br>(2·98)        | Oth MSK<br>(1·13)    | Neck pain<br>(0.68) | <b>MDD</b><br>(0.63)     | <b>Asthma</b> (1⋅39)  | Anxiety<br>(0.74)      | Hearing<br>(0.60)     |
| Papua Nou Cuines                       | Iron                    | Back pain           | Diabetes            | Hearing               | Migraine             | Hookworm            | Asthma                   | Oth MSK               | MDD                    | Anxiety               |
| Papua New Guinea                       | (0.82)                  | (1.14)              | (2.17)              | (1.09)                | (0.82)               | (4·10)              | (2.11)                   | (1.10)                | (0.77)                 | (0.93)                |
| Samoa                                  | Diabetes<br>(2·41)      | Back pain<br>(0.95) | Hearing<br>(1·13)   | Migraine<br>(0.68)    | Iron<br>(0.85)       | Oth MSK<br>(0.88)   | Anxiety<br>(0.82)        | Asthma<br>(1·71)      | Neck pain<br>(0.96)    | <b>MDD</b><br>(0.65)  |
| Solomon Islands                        | Iron                    | Diabetes            | Back pain           | Hearing               | Migraine             | Oth MSK             | Asthma                   | MDD                   | Anxiety                | Neck pain             |
| SOIOTHOTT ISIAITUS                     | (0·97)                  | (2.62)              | (1.03)              | (1·07)                | (0.78)               | (1·09)              | (2·00)                   | (0·74)                | (0·90)                 | (1·08)                |
| Tonga                                  | Diabetes (2.74)         | Back pain<br>(0.93) | Iron<br>(1·46)      | Hearing<br>(1·13)     | Migraine<br>(0.68)   | Asthma<br>(2·21)    | Oth MSK<br>(0.91)        | Anxiety<br>(0.82)     | Neck pain<br>(0.92)    | <b>MDD</b><br>(0.59)  |
| Vanuatu                                | Iron                    | Diabetes            | Back pain           | Hearing               | Migraine             | Oth MSK             | Asthma                   | MDD                   | Anxiety                | Neck pain             |
| varioaco                               | (1.41)                  | (2.19)              | (1.06)              | (1.12)                | (0.77)               | (1.05)              | (1.99)                   | (0.73)                | (0.87)                 | (1.09)                |

|                              | 1               | 2                   | 3                  | 4             | 5                 | 6                 | 7                   | 8              | 9                 | 10              |
|------------------------------|-----------------|---------------------|--------------------|---------------|-------------------|-------------------|---------------------|----------------|-------------------|-----------------|
| North Africa and Middle East | Back pain       | Migraine            | MDD                | Diabetes      | Anxiety           | Iron              | Oth MSK             | Neck pain      | Hearing           | Opioid          |
| North Africa and Middle East | (1 04)          | (1.15)              | (1.26)             | (1.46)        | (1.19)            | (1.66)            | (1.21)              | (1.10)         | (0.89)            | (2.12)          |
| North Africa and Middle East | Back pain       | Migraine            | MDD                | Diabetes      | Anxiety           | Iron              | Oth MSK             | Neck pain      | Hearing           | Opioid          |
|                              | (1.04)          | (1.15)              | (1.26)             | (1.46)        | (1.19)            | (1.66)            | (1.21)              | (1.10)         | (0.89)            | (2.12)          |
| Afghanistan                  | Migraine        | Back pain           | Conflict           | MDD           | Cut leish         | Anxiety           | Diabetes            | lron           | Hearing           | Opioid          |
| 3                            | (1.29)          | (1.05)              | (49.98)            | (1.24)        | (2640.81)         | (1.46)            | (2.21)              | (0.35)         | (0.81)            | (3.52)          |
| Algeria                      | Back pain       | Migraine            | Diabetes           | MDD           | Oth MSK           | Anxiety           | Neck pain           | Hearing        | Iron<br>(1.21)    | Opioid          |
|                              | (1·04) Diabetes | (1·18)<br>Back pain | (1.63)<br>Migraine | (1·13)<br>MDD | (1·39)<br>Oth MSK | (1.20)<br>Anxiety | (1·18)<br>Neck pain | (0.96)<br>Iron | (1·31)<br>Opioids | (1.89<br>Hearin |
| Bahrain                      | (2·38)          | (0.89)              | (1·19)             | (1.34)        | (1·57)            | (1.16)            | (1·02)              | (2.00)         | (2·45)            | (0.66           |
|                              | Back pain       | Migraine            | Diabetes           | MDD           | Oth MSK           | Anxiety           | Neck pain           | Hearing        | Iron              | Asthn           |
| Egypt                        | (1·06)          | (1·16)              | (1.75)             | (0.97)        | (1.24)            | (1.10)            | (1·13)              | (0.89)         | (1.04)            | (1.45           |
|                              | Back pain       | MDD                 | Migraine           | Anxiety       | Diabetes          | Oth MSK           | Neck pain           | Opioids        | Hearing           | Osteoa          |
| Iran                         | (0.90)          | (1.78)              | (1.15)             | (1.46)        | (1.54)            | (1.62)            | (1·04)              | (3.13)         | (0.82)            | (0.98           |
|                              | Migraine        | Back pain           | Iron               | Diabetes      | MDD               | Conflict          | Opioids             | Anxiety        | Neck pain         | Hearin          |
| Iraq                         | (1.17)          | (1.06)              | (0.82)             | (1.89)        | (1.11)            | (132.40)          | (3.74)              | (1.20)         | (1.19)            | (0.74           |
|                              | Migraine        | Back pain           | Diabetes           | MDD           | Anxiety           | Oth MSK           | Neck pain           | Iron           | Hearing           | Opioi           |
| Jordan                       | (1.09)          | (0.82)              | (1.46)             | (1.03)        | (1.14)            | (1.23)            | (0.93)              | (1.35)         | (0.73)            | (2.05           |
|                              | Migraine        | Back pain           | MDD                | Diabetes      | Anxiety           | Neck pain         | Oth MSK             | Opioids        | Asthma            | Heari           |
| Kuwait                       | (1.20)          | (0.73)              | (1.16)             | (1.27)        | (1.18)            | (0.92)            | (1.50)              | (2.41)         | (1.08)            | (0.51           |
|                              | Migraine        | Back pain           | MDD                | Anxiety       | Conflict          | Diabetes          | Neck pain           | Hearing        | Asthma            | Opioi           |
| Lebanon                      | (1.15)          | (0.74)              | (1.19)             | (1.31)        | (3529-68)         | (1.32)            | (1.02)              | (0.98)         | (1.37)            | (2.09           |
|                              | Back pain       | Migraine            | MDD                | Diabetes      | Anxiety           | Neck pain         | Oth MSK             | Hearing        | Opioids           | Asthr           |
| Libya                        | (0.81)          | (1.13)              | (1.17)             | (1.46)        | (1.17)            | (0.95)            | (1.36)              | (0.74)         | (2.11)            | (1.05           |
|                              | Back pain       | MDD                 | Migraine           | Diabetes      | Anxiety           | Oth MSK           | Neck pain           | Hearing        | Iron              | Opioi           |
| Morocco                      | (1.44)          | (2.14)              | (1.32)             | (1.85)        | (1.32)            | (1.34)            | (1.45)              | (1.12)         | (0.97)            | (1.89           |
| B.L. vi                      | Migraine        | MDD                 | Back pain          | Anxiety       | Diabetes          | Oth MSK           | Iron                | Hearing        | Neck pain         | Opioi           |
| Palestine                    | (1.19)          | (1.46)              | (1.04)             | (1.26)        | (1.40)            | (1.00)            | (0.43)              | (0.76)         | (1.20)            | (2.34           |
| 0                            | Back pain       | Migraine            | Diabetes           | MDD           | Anxiety           | Oth MSK           | Neck pain           | Opioids        | Iron              | Acn             |
| Oman                         | (0.88)          | (1.15)              | (1.75)             | (1.12)        | (1.13)            | (1.34)            | (0.94)              | (2.50)         | (1.17)            | (0.79           |
| 0.1                          | Back pain       | Migraine            | Diabetes           | MDD           | Anxiety           | Oth MSK           | Opioids             | Neck pain      | Acne              | Heari           |
| Qatar                        | (0.82)          | (1.18)              | (1.82)             | (1.25)        | (1.14)            | (1.46)            | (2.97)              | (0.88)         | (0.86)            | (0.4)           |
| Saudi Arabia                 | Back pain       | Migraine            | MDD                | Anxiety       | Neck pain         | Diabetes          | Oth MSK             | Iron           | Hearing           | Opioi           |
| Saudi Arabia                 | (0.80)          | (1.20)              | (1.04)             | (1.12)        | (0.94)            | (1.09)            | (1.39)              | (3.04)         | (0.63)            | (1.9            |
| 6.1                          | Iron            | Back pain           | Migraine           | MDD           | Anxiety           | Oth MSK           | Neck pain           | Hearing        | Diabetes          | Asthr           |
| Sudan                        | (2.05)          | (1.28)              | (1.25)             | (1.24)        | (1.32)            | (1.09)            | (1.23)              | (0.83)         | (1.00)            | (1.68           |
| Comin                        | Migraine        | Back pain           | MDD                | Anxiety       | Neck pain         | Iron              | Conflict            | Hearing        | Diabetes          | Oth M           |
| Syria                        | (1.15)          | (0.97)              | (1.08)             | (1.22)        | (1.05)            | (1.13)            | (374.03)            | (0.83)         | (0.97)            | (0.83           |
| <b>+</b> ···                 | Back pain       | Migraine            | Diabetes           | MDD           | Oth MSK           | Neck pain         | Anxiety             | Hearing        | Opioids           | Osteoa          |
| Tunisia                      | (1.13)          | (1.22)              | (1.78)             | (1.32)        | (1.64)            | (1.35)            | (1.25)              | (1.15)         | (1.95)            | (1.26           |
| Toulous                      | Back pain       | Migraine            | Diabetes           | MDD           | Oth MSK           | Neck pain         | Hearing             | Anxiety        | Osteoarth         | Iror            |
| Turkey                       | (1.06)          | (1.12)              | (1.46)             | (1.08)        | (1.66)            | (1.14)            | (1.02)              | (1.02)         | (1.23)            | (1.66           |
| United Arab Emirates         | Back pain       | Migraine            | Diabetes           | Oth MSK       | MDD               | Anxiety           | Opioids             | Neck pain      | Hearing           | Falls           |
| United Arab Emirates         | (0.91)          | (1.14)              | (1.73)             | (1.56)        | (0.94)            | (1.06)            | (3.11)              | (0.95)         | (0.57)            | (0.6)           |
| Vaman                        | Iron            | Migraine            | Back pain          | Hearing       | MDD               | Anxiety           | Oth MSK             | Neck pain      | Diabetes          | Acn             |
| Yemen                        | (2.73)          | (1.23)              | (1.10)             | (1.39)        | (1.27)            | (1.31)            | (1.09)              | (1.21)         | (0.94)            | (1.0)           |
| South Asia                   | Iron            | Migraine            | Back pain          | Oth MSK       | Hearing           | MDD               | COPD                | Diabetes       | Anxiety           | Refrac          |
| 300th Asia                   | (2.49)          | (1.25)              | (0.92)             | (1.56)        | (1.19)            | (1.05)            | (2-22)              | (1.06)         | (0.88)            | (1.16           |
| South Asia                   | Iron            | Migraine            | Back pain          | Oth MSK       | Hearing           | MDD               | COPD                | Diabetes       | Anxiety           | Refrac          |
| 300th Asia                   | (2.49)          | (1.25)              | (0.92)             | (1.56)        | (1.19)            | (1.05)            | (2-22)              | (1.06)         | (0.88)            | (1.16           |
| Bangladesh                   | Back pain       | Migraine            | Oth MSK            | MDD           | Hearing           | Iron              | Anxiety             | Diabetes       | Neck pain         | Oth co          |
| Dangiaucoli                  | (1.35)          | (1.41)              | (1.80)             | (1.34)        | (1.36)            | (0.72)            | (1.09)              | (1.03)         | (0.82)            | (2.8            |
| Bhutan                       | Iron            | Migraine            | Back pain          | Oth MSK       | Hearing           | MDD               | Diarrhoea           | Diabetes       | Anxiety           | COP             |
| Silotaii                     | (2.89)          | (1.27)              | (1.10)             | (1.41)        | (1.08)            | (0.94)            | (2.88)              | (1.06)         | (0.93)            | (1.37           |
| India                        | Iron            | Migraine            | Oth MSK            | Back pain     | Hearing           | COPD              | MDD                 | Diabetes       | Anxiety           | Refrac          |
| mua                          | (3.00)          | (1.24)              | (1.60)             | (0.85)        | (1.21)            | (2.58)            | (1.05)              | (1.03)         | (0.84)            | (1.28           |
| Nepal                        | Migraine        | Back pain           | Iron               | Oth MSK       | MDD               | Hearing           | Anxiety             | COPD           | Diabetes          | Acn             |
| Тери                         | (1.50)          | (1.40)              | (0.73)             | (1.58)        | (1.04)            | (1.03)            | (1.03)              | (1.69)         | (1.08)            | (1.01           |
| Pakistan                     | Iron            | Migraine            | Back pain          | Diabetes      | Hearing           | Oth MSK           | MDD                 | Anxiety        | COPD              | Acn             |
| - ansam                      | (1.48)          | (1.23)              | (0.93)             | (1.37)        | (1.00)            | (1.16)            | (0.87)              | (0.95)         | (1.24)            | (0.9)           |
| Sub-Saharan Africa           | Iron            | Back pain           | Migraine           | MDD           | Hearing           | Anxiety           | Oth HIV             | Acne           | Asthma            | Derma           |
|                              | (1.02)          | (1.04)              | (0.83)             | (1.06)        | (0.93)            | (0.86)            | (13.09)             | (1.07)         | (1.34)            | (1.28           |
| Southern sub-Saharan Africa  | Oth HIV         | Back pain           | Migraine           | MDD           | Hearing           | Diabetes          | Anxiety             | Iron           | Acne              | Asthi           |
|                              | (121-26)        | (0.76)              | (0.75)             | (1.03)        | (1.09)            | (1.09)            | (0.85)              | (1.37)         | (1.04)            | (1.31           |
| Botswana                     | Oth HIV         | Back pain           | MDD                | Migraine      | Hearing           | Diabetes          | Iron                | Anxiety        | Asthma            | Acn             |
|                              | (132-24)        | (0.72)              | (1.09)             | (0.74)        | (0.88)            | (1.00)            | (1.52)              | (0.82)         | (1.32)            | (1.05           |
| Lesotho                      | Oth HIV         | MDD                 | Back pain          | Migraine      | Iron              | Hearing           | Diabetes            | Anxiety        | Asthma            | Acn             |
| 22301.0                      | (110.19)        | (1.76)              | (1.00)             | (0.81)        | (0.90)            | (1.01)            | (1.07)              | (0.90)         | (1.61)            | (1.14           |
| Namibia                      | Oth HIV         | Back pain           | Migraine           | MDD           | Hearing           | Iron              | Anxiety             | Asthma         | Acne              | Derma           |
| . 101111010                  | (86.13)         | (0.80)              | (0.76)             | (0.92)        | (0.91)            | (1.00)            | (0.84)              | (1.50)         | (1.08)            | (1.63           |
| South Africa                 | Oth HIV         | Back pain           | Hearing            | MDD           | Migraine          | Diabetes          | Anxiety             | Iron           | Asthma            | Neck p          |
| 30011711100                  | (131.75)        | (0.72)              | (1.22)             | (1.09)        | (0.75)            | (1.24)            | (0.88)              | (1.46)         | (1.27)            | (0.65           |
| Swaziland                    | Oth HIV         | MDD                 | Back pain          | Migraine      | Diabetes          | Hearing           | Iron                | Asthma         | Anxiety           | Acno            |
| Straniand                    | (128.55)        | (1.12)              | (0.73)             | (0.74)        | (1.22)            | (0.89)            | (0.90)              | (1.93)         | (0.83)            | (1.14           |

(Figure 7 continues on next page)

|                            | 1                   | 2                   | 3                    | 4                  | 5                    | 6                         | 7                     | 8                     | 9                     | 10                     |
|----------------------------|---------------------|---------------------|----------------------|--------------------|----------------------|---------------------------|-----------------------|-----------------------|-----------------------|------------------------|
| Zimbabwe                   | Oth HIV             | Back pain           | Iron                 | Migraine           | MDD<br>(0.72)        | Anxiety                   | Hearing               | Dermatitis<br>(1.80)  | Acne                  | Asthm                  |
|                            | (49·19)<br>Iron     | (0.91)              | (0.77)               | (0.82)<br>MDD      | (0.72)<br>Hearing    | (0.85)<br>Anxiety         | (0.70)<br>Malaria     | (1·80)<br>Acne        | (1·13)<br>Neck pain   | (1·33)<br>Asthm        |
| Western sub-Saharan Africa | (1.28)              | Back pain<br>(1·13) | Migraine<br>(0.89)   | (1.00)             | (0.82)               | (0.81)                    | (16·86)               | (1·05)                | (0.85)                | (1.16)                 |
|                            | Iron                | Back pain           | Migraine             | MDD                | Hearing              | Anxiety                   | Malaria               | Schisto               | Acne                  | Neck pa                |
| Benin                      | (1.06)              | (1.12)              | (0.94)               | (0.98)             | (0.82)               | (0.86)                    | (3.22)                | (98.77)               | (0.99)                | (0.96                  |
| Burkina Faso               | Iron                | Back pain           | Migraine             | Malaria            | MDD                  | Hearing                   | Anxiety               | Acne                  | Asthma                | Dermati                |
| DOINII a i aso             | (1.32)              | (0.99)              | (0.93)               | (1.60)             | (0.92)               | (0.79)                    | (0.88)                | (0.98)                | (1.08)                | (0.95)                 |
| Cameroon                   | Iron                | Back pain           | Migraine             | MDD                | Oncho                | Oth HIV                   | Hearing               | Anxiety               | Acne                  | Malari                 |
| cameroon                   | (0.87)              | (1.06)              | (0.88)               | (1.03)             | (206.36)             | (15.68)                   | (0.76)                | (0.80)                | (1.07)                | (21.13                 |
| Cape Verde                 | Iron                | Back pain           | MDD                  | Migraine           | Hearing              | Anxiety                   | Neck pain             | Acne                  | Opioids               | Diabet                 |
| •                          | (1.71)              | (1.06)              | (1·25)               | (0.89)<br>MDD      | (0.89)               | (0.76)                    | (0.84)<br>Diarrhoea   | (1·03)                | (1.69)                | (0.62<br>Schist        |
| Chad                       | Iron<br>(1·27)      | Back pain<br>(1.09) | Migraine<br>(0.89)   | (0·99)             | Hearing<br>(0.76)    | Anxiety<br>(0.85)         | (1·03)                | Acne<br>(1.02)        | Dermatitis<br>(1.00)  | (42.2)                 |
|                            | Iron                | Back pain           | Migraine             | MDD                | Hearing              | Anxiety                   | Oth HIV               | Schisto               | Acne                  | Asthn                  |
| Côte d'Ivoire              | (1.21)              | (1.17)              | (0.92)               | (0.88)             | (0.81)               | (0.83)                    | (9.78)                | (203.91)              | (1.06)                | (1.23                  |
| TI 6 1:                    | Iron                | Back pain           | MDD                  | Migraine           | Schisto              | Hearing                   | Anxiety               | Acne                  | Dermatitis            | Neck p                 |
| The Gambia                 | (1.42)              | (0.99)              | (1.12)               | (0.90)             | (116.98)             | (0.74)                    | (0.83)                | (1.06)                | (1.10)                | (0.86                  |
| Ghana                      | Iron                | Back pain           | Migraine             | MDD                | Hearing              | Anxiety                   | Malaria               | Neck pain             | Acne                  | Diabet                 |
| Gilalia                    | (1.51)              | (0.97)              | (0.89)               | (0.93)             | (0.80)               | (0.78)                    | (75·34)               | (0.84)                | (0.93)                | (0.64                  |
| Guinea                     | Iron                | Back pain           | Migraine             | MDD                | Hearing              | Malaria                   | Anxiety               | Acne                  | Schisto               | Asthn                  |
| Gomea                      | (0.86)              | (1.13)              | (0.95)               | (0.96)             | (0.86)               | (2.21)                    | (0.88)                | (1.01)                | (60-46)               | (1.15                  |
| Guinea-Bissau              | Iron                | Back pain           | Migraine             | MDD                | Hearing              | Anxiety                   | Oth HIV               | Acne                  | Neck pain             | LF                     |
|                            | (1.19)              | (1.15)              | (0.96)               | (1.01)             | (0.86)               | (0.87)                    | (6.31)                | (0.99)                | (1.01)                | (11.6                  |
| Liberia                    | Oncho               | Iron                | Back pain            | Migraine           | MDD                  | Hearing                   | Anxiety               | Acne                  | Schisto               | Diarrh                 |
|                            | (105·74)<br>Iron    | (0.70)<br>Back pain | (1.08)<br>Migraine   | (0.95)<br>Malaria  | (1·10)<br>Hearing    | (0.85)<br><b>MDD</b>      | (0.87)<br>Anxiety     | (1·03)<br><b>Acne</b> | (68⋅82)<br><b>LF</b>  | (0.92<br><b>Neck p</b> |
| Mali                       | (1.42)              | (0.83)              | (0.90)               | (1·37)             | (0.78)               | (0.66)                    | (0·87)                | (0·97)                | (4·51)                | (0.93                  |
|                            | Iron                | Back pain           | Migraine             | MDD                | Hearing              | Anxiety                   | Acne                  | Asthma                | Neck pain             | Refract                |
| Mauritania                 | (1.43)              | (1·24)              | (0·92)               | (0.81)             | (0.82)               | (0.81)                    | (1.15)                | (1.39)                | (0·88)                | (0.99                  |
|                            | Iron                | Back pain           | Migraine             | MDD                | Hearing              | Malaria                   | Anxiety               | Acne                  | Diarrhoea             | Derma                  |
| Niger                      | (0.83)              | (0.92)              | (0.89)               | (0.78)             | (0.82)               | (0.57)                    | (0.89)                | (0.95)                | (0.81)                | (0.91                  |
| Nimoria                    | Iron                | Back pain           | Migraine             | MDD                | Hearing              | Anxiety                   | Acne                  | Malaria               | Asthma                | Neck p                 |
| Nigeria                    | (1.40)              | (1.14)              | (0.85)               | (1.06)             | (0.84)               | (0.77)                    | (1.08)                | (50.95)               | (1.29)                | (0.79                  |
| São Tomé and Príncipe      | Iron                | Back pain           | Migraine             | MDD                | Hearing              | Anxiety                   | LF                    | Acne                  | Epilepsy              | Neck p                 |
| Sao Tome and Timelpe       | (0.88)              | (1.00)              | (0.90)               | (0.82)             | (0.80)               | (0.81)                    | (338.74)              | (1.07)                | (1.50)                | (0.84                  |
| Senegal                    | Iron                | Back pain           | Migraine             | MDD                | Hearing              | Anxiety                   | Acne                  | Neck pain             | Dermatitis            | Epilep                 |
|                            | (1.21)              | (1.02)              | (0.94)               | (0.87)             | (0.81)               | (0.86)                    | (1.03)                | (0.93)                | (1.08)                | (1.41                  |
| Sierra Leone               | Iron                | Back pain           | Migraine             | MDD                | Malaria              | Oncho                     | Anxiety               | Hearing               | Acne                  | Neck p                 |
|                            | (1·00)<br>Iron      | (1·10)              | (0.95)               | (1·00)<br>MDD      | (4·04)               | (38·86)<br><b>Malaria</b> | (0·87)                | (0.66)                | (1·02)                | (0.95<br>Asthn         |
| Togo                       | (0.91)              | Back pain<br>(1·14) | Migraine<br>(0.95)   | (1.02)             | Hearing<br>(0.80)    | (9·35)                    | <b>Anxiety</b> (0.85) | Acne<br>(1.05)        | Neck pain<br>(0.93)   | (1.15                  |
|                            | Iron                | Back pain           | MDD                  | Migraine           | Hearing              | Anxiety                   | Acne                  | Oth HIV               | Asthma                | Dermat                 |
| Eastern sub-Saharan Africa | (0.69)              | (0.94)              | (1.06)               | (0.79)             | (0.93)               | (0.93)                    | (1.11)                | (8.86)                | (1.33)                | (1.28                  |
| D. It                      | Back pain           | MDD                 | Migraine             | Hearing            | Iron                 | Anxiety                   | Dermatitis            | Asthma                | Diarrhoea             | Acn                    |
| Burundi                    | (0.88)              | (0.95)              | (0.81)               | (0.93)             | (0.29)               | (0.95)                    | (1.19)                | (1.17)                | (0.95)                | (0.96                  |
| Comoros                    | Back pain           | Iron                | Migraine             | Hearing            | MDD                  | Anxiety                   | Asthma                | Acne                  | Dermatitis            | Diarrh                 |
| Comoros                    | (1.04)              | (0.78)              | (0.83)               | (0.95)             | (0.90)               | (0.93)                    | (1.71)                | (1.11)                | (1.44)                | (1.05                  |
| Djibouti                   | Iron                | Back pain           | MDD                  | Migraine           | Hearing              | Anxiety                   | Diabetes              | Acne                  | Dermatitis            | Asthr                  |
| DJ1500ti                   | (0.88)              | (0.99)              | (1.07)               | (0.84)             | (1.04)               | (0.92)                    | (0.95)                | (1.02)                | (1.35)                | (1.25                  |
| Eritrea                    | Iron                | Back pain           | MDD                  | Migraine           | Hearing              | Anxiety                   | Acne                  | Dermatitis            | Asthma                | Diarrh                 |
|                            | (0.85)              | (0.79)              | (1.05)               | (0.82)             | (0.88)               | (0.94)                    | (1.07)                | (1.41)                | (1.29)                | (0.90                  |
| Ethiopia                   | Back pain           | (0.47)              | MDD<br>(1.08)        | Migraine<br>(0.80) | Hearing              | Anxiety                   | Acne                  | Dermatitis            | Asthma                | Diarrh                 |
|                            | (0.94)<br>Back pain | (0·47)<br>Iron      | (1.08)<br>Hearing    | Migraine           | (0.99)<br><b>MDD</b> | (1·01)<br>Oth HIV         | (1·10)<br>Anxiety     | (1·14)<br>Acne        | (1.04)<br>Dermatitis  | (0.82<br>Diarrh        |
| Kenya                      | (0·95)              | (0.79)              | (1·07)               | (0.75)             | (0·90)               | (24.61)                   | (0·84)                | (1·24)                | (1·53)                | (1.24                  |
|                            | Back pain           | Iron                | Hearing              | MDD                | Migraine             | Anxiety                   | Asthma                | Acne                  | Dermatitis            | PEN                    |
| Madagascar                 | (1.05)              | (0.61)              | (1.16)               | (1.05)             | (0.83)               | (0.95)                    | (1.57)                | (1.08)                | (1.35)                | (2.90                  |
|                            | Iron                | Oth HIV             | Back pain            | Migraine           | Hearing              | MDD                       | Anxiety               | Dermatitis            | Acne                  | Asthr                  |
| Malawi                     | (0.84)              | (18-39)             | (0.93)               | (0.78)             | (0.92)               | (0.84)                    | (0.92)                | (1.37)                | (1.06)                | (1.24                  |
| Mozambique                 | Iron                | Oth HIV             | Back pain            | MDD                | Migraine             | Hearing                   | Anxiety               | Asthma                | Acne                  | Malar                  |
| Mozambique                 | (0.98)              | (12-47)             | (0.92)               | (1.02)             | (0.79)               | (0.96)                    | (0.95)                | (1.32)                | (1.04)                | (1.35                  |
| Rwanda                     | Back pain           | MDD                 | Migraine             | Hearing            | Conflict             | Asthma                    | Anxiety               | Iron                  | Acne                  | Alcoh                  |
|                            | (1.00)              | (1.12)              | (0.83)               | (0.92)             | (52.75)              | (1.80)                    | (0.94)                | (0.29)                | (1.07)                | (1.76                  |
| Somalia                    | Iron                | Back pain           | MDD                  | Migraine           | Hearing              | Anxiety                   | Acne                  | Dermatitis            | Asthma                | Diarrh                 |
|                            | (0.73)              | (0.83)              | (1·02)               | (0·83)             | (0.97)               | (1·01)                    | (1·08)                | (1·17)                | (1·18)                | (0.83                  |
| South Sudan                | Iron                | Oncho               | Back pain            | MDD                | Migraine             | Hearing                   | Diarrhoea             | lodine                | Anxiety               | Dermat                 |
|                            | (0·74)              | (8.92)              | (0.78)<br><b>MDD</b> | (0.90)             | (0.79)               | (0.94)<br>Asthma          | (1·18)                | (1·51)<br>Oth HIV     | (0.96)<br><b>Acne</b> | (1·07                  |
| Tanzania                   | (0.91)              | Back pain<br>(0.84) | (0.98)               | Migraine<br>(0.74) | Hearing<br>(0.79)    | (1.76)                    | Anxiety<br>(0.88)     | (12·46)               | (1·15)                | Dermat<br>(1·17        |
|                            | (0.91)              | MDD                 | Back pain            | Migraine           | Oth HIV              | Anxiety                   | Acne                  | Hearing               | Asthma                | Dermat                 |
| Uganda                     | (0.76)              | (1.37)              | (0.84)               | (0.75)             | (11.50)              | (0·85)                    | (1.10)                | (0.63)                | (1·35)                | (1.26                  |
|                            | Oth HIV             | Iron                | Back pain            | Migraine           | MDD                  | Hearing                   | Anxiety               | Acne                  | Dermatitis            | Diarrh                 |
| Zambia                     | (35.96)             | (0.81)              | (0.82)               | (0.80)             | (0.92)               | (0.82)                    | (0.85)                | (1.11)                | (1.55)                | (1.00                  |

(Figure 7 continues on next page)

|                            | 1            | 2           | 3           | 4           | 5           | 6           | 7           | 8           | 9          | 10        |
|----------------------------|--------------|-------------|-------------|-------------|-------------|-------------|-------------|-------------|------------|-----------|
| Central sub-Saharan Africa | Iron         | Back pain   | MDD         | Hearing     | Oncho       | Migraine    | Asthma      | Anxiety     | Dermatitis | Acne      |
| Central Sub-Sanaran Arrica | (0.91)       | (1.07)      | (1.19)      | (1.14)      | (136.38)    | (0.82)      | (1.62)      | (0.86)      | (1.41)     | (0.97)    |
| A I-                       | Iron         | Back pain   | MDD         | Migraine    | Hearing     | Anxiety     | Asthma      | Dermatitis  | Acne       | Diarrhoea |
| Angola                     | (0.88)       | (1.01)      | (1.18)      | (0.79)      | (1.00)      | (0.83)      | (1.58)      | (1.49)      | (1.01)     | (1.10)    |
| Central African Republic   | Iron         | Back pain   | MDD         | Hearing     | Migraine    | Oncho       | Oth HIV     | Anxiety     | Asthma     | Malaria   |
| Central African Republic   | (0.88)       | (1.23)      | (1.36)      | (1.30)      | (0.92)      | (38-24)     | (7.03)      | (0.96)      | (1.40)     | (1.72)    |
| C (D ill-)                 | Iron         | Back pain   | MDD         | Migraine    | Hearing     | Anxiety     | Acne        | Diabetes    | Oth HIV    | Dermatiti |
| Congo (Brazzaville)        | (1.56)       | (1.03)      | (1.18)      | (0.76)      | (1.06)      | (0.79)      | (1.00)      | (0.74)      | (16.82)    | (1.47)    |
| DR Congo                   | Iron         | Oncho       | Back pain   | MDD         | Hearing     | Migraine    | Asthma      | Anxiety     | Malaria    | Dermatiti |
| Dk Collgo                  | (0.75)       | (51.64)     | (1.02)      | (1.15)      | (1.18)      | (0.85)      | (1.52)      | (0.91)      | (1.52)     | (1.22)    |
| Equatorial Guinea          | Back pain    | MDD         | Oth HIV     | Migraine    | Iron        | Hearing     | Diabetes    | Anxiety     | Malaria    | Asthma    |
| Equatorial Guirlea         | (0.89)       | (1.22)      | (50-69)     | (0.70)      | (1.46)      | (0.85)      | (0.89)      | (0.74)      | (1974-61)  | (1.31)    |
| Gabon                      | Iron         | Back pain   | MDD         | Migraine    | Hearing     | Diabetes    | Anxiety     | Asthma      | Acne       | Oth HIV   |
| Gabon                      | (2.59)       | (0.95)      | (1.23)      | (0.73)      | (1.03)      | (0.94)      | (0.76)      | (1.51)      | (0.98)     | (22.77)   |
|                            |              |             |             |             |             |             |             |             |            |           |
|                            |              |             |             |             |             |             |             |             |            |           |
| Colour                     | key [0-0-50) | [0.50-0.67) | [0.67-0.77) | [0.77-0.91) | [0.91-1.10) | [1.10-1.30) | [1.30-1.50) | [1.50-2.00) | 2.00+      |           |

Figure 7: Leading ten causes of YLDs with ratio of observed YLDs to YLDs expected on the basis of SDI in 2016, by location

Values shown in Drackets represent the ratio of observed YLDs to predicted YLDs on the basis of SDI, rounded to two digits. Acne=Acne vulgaris. Alcohol=Alcohol use disorders. Alzheimer's=Alzheimer's disease and other dementias. Anxiety=Anxiety disorders. Asthma=Asthma. Back pain=Low back pain. COPD=Chronic obstructive pulmonary disease. Conflict=Conflict and terrorism. Cut Leish=Cutaneous and mucocutaneous leishmaniasis. Dermatitis=Dermatitis. Diabetes=Diabetes mellitus. Diarrhoea=Diarrhoeal diseases. Edentul=Edentulism and severe tooth loss. Epilepsy=Epilepsy. Falls=Falls. Hearing=Age-related and other hearing loss. Hookworm=Hookworm disease. IHD=Ischaemic heart disease. Iodine=Iodine deficiency. Iron=Iron-deficiency anaemia. Isch Stroke=Ischaemic stroke. LF=Lymphatic filariasis. MDD=Major depressive disorder. Malaria=Malaria. Migraine=Migraine. Neck Pain=Neck pain. Oncho=Onchocerciasis. Opioids=Opioid use disorders. Osteoarth=Osteoarthritis. Oth Cardio=Other cardiovascular and circulatory diseases. Oth Cong=Other congenital anomalies. Oth HIV=HIV/AIDS resulting in other diseases. Oth MSK=Other musculoskeletal disorders. PEM=Protein-energy malnutrition. Refraction=Refraction and accommodation disorders. SDI=Socio-demographic Index. Schisto=Schistosomiasis. Schiz=Schizophrenia. YLD=Years lived with disability.

YLDs from iron-deficiency anaemia were found in Burundi, Ethiopia, and Rwanda. The long-term consequences of injuries sustained during the 1994 genocide in Rwanda still ranked among the top ten causes of YLDs in 2016.

#### Discussion

## Summary of main findings

The largest Level 2 disease groups contributing to nonfatal burden in 2016 were mental and substance use disorders (18·7%, 95% UI  $15\cdot9-21\cdot0$ ), other NCDs (18·6%,  $15\cdot6-22\cdot5$ ), and musculoskeletal disorders (17·1%,  $15\cdot3-18\cdot9$ ), together covering more than half of global YLDs. Despite mostly stagnant age-standardised rates, the number of YLDs from NCDs grew rapidly in all the SDI quintiles, due to population growth and ageing. Across all causes of YLDs, age-standardised rates of YLDs decreased between 1990 and 2016 by  $2\cdot7\%$  (95% UI  $2\cdot3-3\cdot1$ ) in contrast to the  $39\cdot1\%$  ( $37\cdot8-40\cdot2$ ) decrease in YLL rates over the same time period. Thus, the relative contribution of YLD to the overall burden of disease in DALYs increased from  $21\cdot7\%$  ( $17\cdot2-26\cdot6$ ) in 1990 to  $33\cdot5\%$  ( $27\cdot4-39\cdot7$ ) in 2016.

Age-standardised YLD rates for all conditions combined were  $10\cdot4\%$  ( $9\cdot0$ – $11\cdot8$ ) higher in women compared to men. Iron-deficiency anaemia, migraine, Alzheimer's disease and other dementias, major depressive disorder, anxiety, and all musculoskeletal disorders apart from gout were the main conditions contributing to higher YLD rates in women. Men had higher age-standardised rates of substance use disorders, diabetes, cardiovascular diseases, cancers, and all injuries apart from sexual violence.

Globally, we found much less geographical variation in disability than has been documented for premature mortality. In 2016, there was a less than two-fold difference in age-standardised YLD rates for all causes between the location with the lowest (China, 9201 YLDs per 100000, 95% UI 6862-11943 per 100000) and highest rates (Yemen, 14774 YLDs per 100000, 11018-19228 per 100000). By contrast, there was a greater than tenfold range in age-standardised rates of YLLs between countries in GBD 2016.18 Two other countries with mainly Chinese populations, Singapore and Taiwan (Province of China), were ranked second and fourth lowest in terms of age-standardised YLD rates, respectively. The low YLD rates in China were largely determined by much lower prevalence of headaches, musculoskeletal disorders (in particular low back pain), major depressive disorder, iron-deficiency anaemia, falls, and anxiety. Low rates of reporting chronic pain and low prevalence of depressive disorder and anxiety in China and among Chinese immigrants elsewhere have frequently been reported, but these findings may partly be explained by standard diagnostic tools inadequately detecting cases in the Chinese and cultural differences in the perception and communication of pain.25-29

Trends across the causes of YLD were also different. For example, age-standardised YLD rates for NCDs were stagnant between 1990 and 2016 and showed little variation by SDI quintile; YLD rates for communicable, maternal, neonatal, and nutritional diseases were highest at lower SDI quintiles but with a steady drop; and injury YLD rates showed modest declines since 1990. Over the same period, age-standardised YLL rates of communicable, maternal, neonatal, and nutritional diseases rapidly declined, particularly in lower SDI quintiles. The decline in YLL rates from NCDs was

slower than the decline in communicable, maternal, neonatal, and nutritional diseases but still substantial. The main causes of YLLs and YLDs were also notably different. Of the top 30 causes of YLLs, only seven appeared in the top 30 causes of YLDs (diabetes, falls, COPD, ischaemic stroke, neonatal preterm birth complication, diarrhoeal diseases, and ischaemic heart disease). At Level 4, 17 of the top 30 causes of YLDs were diseases for which we estimated no YLLs as they are not considered underlying causes of death.

# Cross-cutting themes

The availability and quality of epidemiological data the GBD Study draws upon to make non-fatal estimates vary enormously among diseases and by location. A multitude of study methods and preferred case definitions pose challenges to making comparable estimates. A large part of the effort in the GBD study in making non-fatal estimates is to identify and correct for known sources of measurement error. The main classes of data sources each have their own limitations. Surveys can be biased by low response rates or by exclusion of individuals who do not reside in a traditional household, and may be limited in the capacity to properly identify cases within the limited diagnostic means available during a survey. Administrative data on health service encounters include only those seeking and receiving health care and are likely biased toward more severe disease, but may offer more accurate diagnostic variables than available in surveys. With the development of electronic medical records and advancements in linkage between data sources, non-fatal population health assessments can benefit tremendously if survey and administrative records can be linked. This would help to overcome many of the limitations of individual data sources: administrative records can provide rich diagnostic information, while surveys can provide better information on cases that are not in contact with health services, exposure to risk factors, and health status measures that can provide information on severity. The challenges in low-income and middle-income countries will be to fund the data systems and infrastructure and development of technical expertise, and to provide access to generic rather than proprietary software to manage electronic medical record data and produce the linkages while preserving confidentiality.

In the GBD 2016 companion paper on causes of death<sup>18</sup> we reported a faster decline in age-standardised YLL rates for the top ten causes of YLL (ischaemic heart disease, cerebrovascular disease, lower respiratory infections, diarrhoeal diseases, road injuries, neonatal preterm birth complications, malaria, COPD, HIV/AIDS, and neonatal encephalopathy) than for the rest of causes, globally and in each of the SDI quintiles. We hypothesised that a greater investment in large causes has led to greater improvements. We did not observe an equivalent rapid decline in the age-standardised YLD rates for these top ten causes of

YLLs. YLD rates for ischaemic heart disease, stroke, LRI, COPD, and road injuries increased by less than 10% over the last ten years. YLDs for diarrhoeal diseases declined by less than 10%. The only top ten YLL causes with a greater decline in YLD rates were HIV/AIDS and malaria, though at a lesser pace than the change in YLL rates. Antiretroviral treatment greatly reduces the death rate in persons living with HIV but also improves the immune status of survivors. Thus, while there was a small increase in prevalence, the age-standardised YLD rate dropped by almost a fifth since 2006 as a larger proportion of cases were estimated to be in higher CD4 categories, for which we apply a lower disability weight. YLD rates from preterm birth complications and neonatal encephalopathy increased, while YLL rates dropped by almost a quarter. Improved survival through neonatal intensive care interventions predisposes survivors to the risk of longterm disabling outcomes. In terms of how we measure the burden of disease in DALYs, this means that large gains by prevention of YLLs can be accompanied by a smaller amount of health loss in terms of YLDs in new survivors. Similarly, health interventions that address mortality by reducing the case fatality among causes of disease or injury may in turn lead to an increase in non-fatal outcomes. For example, reducing cardiovascular risks in people with diabetes will increase the prevalence of those with sequelae such as neuropathy or vision loss. Similarly, preventing death from a myocardial infarction by revascularisation improves survival and thus exposes more people to heart failure as a complication.

The MDGs focused health policy on predominant infectious, neonatal, and maternal causes of death. The health-related SDGs have expanded into a number of noncommunicable diseases and injuries. However, the focus remains on reducing mortality rather than the main causes of disability. The only goals that correspond with non-fatal outcomes are those related to substance use (goal 3.5) and physical and sexual violence (goals 5.2, 11.7, 16.1, and 16.2). Furthermore, the targets formulated on incidence of HIV, tuberculosis, malaria, and hepatitis were included because of the large number of deaths associated with these infectious diseases rather than presumably out of concern for their non-fatal outcomes.1 Diabetes and opioid use disorder are the only causes in the top 20 of agestandardised YLD rates at Level 4, globally, that are mentioned in the SDGs. The diabetes target, however, is formulated as an indicator of mortality only. The mental, musculoskeletal, sense organ, and neurological disorders that contribute to more than half of all YLDs are not considered. While this may partially be a bias toward assessing global health in terms of mortality, it may also reflect a perception that there is inadequate knowledge to address these major causes of disability. Indeed, the much smaller gap in YLD rates compared to the large differences in YLL rates between high-SDI and low-SDI countries suggests that the capacity to intervene in non-fatal outcomes is more limited.

Several threats exist that could lead to reversals in global health gains, such as widespread antimicrobial resistance, 30,31 conflict, 32 climate change, 33,34 and obesity. 35 Of these, obesity has the more immediately apparent health consequences and has a large effect on non-fatal outcomes such as diabetes, low back pain, and osteoarthritis. The increase in diabetes incidence due to obesity and the improved survival in people with diabetes, largely through prevention of deaths from cardiovascular complications, both contribute to increases in prevalence and a need for intensive long-term management to prevent fatal and disabling complications. Recent conflicts such as those in Libya, South Sudan, Syria, and Yemen are major health threats not only in terms of casualties but also because they lead to long-term physical and mental consequences directly related to the violence as well as the broader health consequences of disrupted health services and declining economic status.36

# Important changes in GBD 2016 compared with GBD 2015

The intensive collaborations with countries for which we present subnational estimates and the expanding network of GBD collaborators have contributed to a 36·2% increase in data sources for non-fatal outcome estimates compared to GBD 2015, as well as greater scrutiny of our methods and results. In particular, the close collaboration with the Indian Council for Medical Research and the Public Health Foundation of India, and 14 disease expert groups convened by these partners, has greatly enhanced the quality of the estimates for India. There was a 49·9% increase in non-fatal data sources in India, and disease experts provided access to state-level data for causes, while in GBD 2015 we had only access to national aggregates.

Increasingly, the GBD Study is making use of administrative data based on health care encounters. Public access to these data sources at the level of detail required for GBD analyses remains limited, and enormous scope remains to expand access to these valuable sources of health information in many more countries. By estimating total admission rates from both administrative and survey sources, we were able to increase the number of countries with available inpatient data from 26 in 2015 to 41 in 2016. To predict the level of disease under any type of care for other countries with inpatient data available, we applied the ratio of people with a diagnosis during inpatient and outpatient episodes to that of inpatient diagnoses only in US medical claims data. In our analyses for most conditions, the administrative data sources were adjusted to the level of a reference case set for the disease of interest. Thus, we make use of the detailed information on age and sex in these data sources while adjusting for a potential systematic bias compared to data sources with measurements according to the reference case. For instance, our reference case for diabetes prevalence was the proportion of a population with fasting plasma glucose greater than 7 mmol/L or on diabetes treatment in a representative survey. The adjustment of administrative data reflects the proportion of people with diabetes who may be unaware of their condition or who for other reasons have not contacted health services in the year of interest.

To estimate indicators of sexual violence for the SDGs. we added sexual violence as a subcause of interpersonal violence in the GBD hierarchy. The focus of the effort in GBD 2016 has been to estimate the prevalence of people who report sexual violence by intimate partners and other perpetrators in the last 12 months. For non-fatal outcomes, we quantified the immediate concurrent physical injuries and the more immediate mental health consequences. We realise this is a limited scope for estimating all relevant health loss from sexual violence. In future iterations of GBD we intend to include sexual violence as a risk factor for longer-term outcomes such as major depressive disorder, anxiety disorder, and substance use disorders. Going forward, we aim to become more comprehensive in our estimation of violence to include the wider health consequences of physical violence to children and adults as well as bullying.

Although efforts were undertaken to update data for all causes of YLDs in GBD 2016, a number of sources of new data were especially influential in improving estimates for selected causes. A large number of rapid-assessment vision loss surveys<sup>37</sup> contributed to an increase in the number of sources to measure vision loss and its underlying causes from 397 in 2015 to 768 in 2016, with data available in 75 low-SDI and middle-SDI countries. Likewise, the Global Atlas for Helminth Infections Project provided a large amount of new data for schistosomiasis and lymphatic filariasis.<sup>38</sup>

A new approach to fitting ensembles of distributions improved the estimation of anaemia by better representing the tail end of the distributions of haemoglobin that most concerns our estimation of disability than can be derived from a single parametric distribution. This is important because for many surveys for which we rely on academic papers and survey reports we only have data for means and standard deviations.

The change in modelling strategy for tuberculosis was substantial. The new estimates of the prevalence of latent tuberculosis infection is of policy interest, as there are intervention strategies that target treatment of latent tuberculosis in high-risk individuals.39 It allowed us to model active disease among those with latent infection to improve the search for a consistent fit between cause of death rates, prevalence surveys, and notification of incident disease, the three main sources of epidemiological data on tuberculosis. Next, we estimated the association between SDI and the ratio of mortality to incidence, assuming this measure of case fatality is dependent on development as a proxy for quality of case finding and management. This provided greater alignment of mortality and non-fatal estimates of tuberculosis than we have been able to achieve in past GBD studies.

A substantial new effort on the severity of stroke was the analysis of 18 studies providing Rankin score data on the severity of disability in stroke survivors. Thus, we were able to make estimates by age, sex, year, and location to capture greater nuances in outcomes – for example, reflecting differences in access to rehabilitative services.

# Disease-specific considerations

The GBD study is the only source of comprehensive quantification of the disabling outcomes of diseases and injuries. For a number of diseases there are efforts to estimate global disease prevalence or incidence. Where appropriate, in the following sections on major sources of YLDs, comparisons with other global estimates are made; further detail can also be found in the supplementary methods (appendix 1, p 30).

#### Mental and substance use disorders

GBD 2016 confirms that mental and substance use disorders, led by depressive disorders, are a major cause of non-fatal burden. With age-standardised prevalence and YLD rates for mental and substance use disorders showing less than 10% change between 1990 and 2016, apart from bulimia YLD rates which increased by almost 20%, our findings show no sizeable improvement in population mental health over time at the global level. Interventions can decrease the severity or increase remission for certain disorders and can be effectively administered in low-income, middle-income, and highincome settings.40 However, these have yet to be brought up to scale in most countries. Because there are no data measuring the severity of mental disorders in a consistent manner, we have been unable to capture treatment effects that alter severity of disease. By imposing severity distributions from two high-income countries only, we are probably underestimating the burden of mental disorders in countries with less access to quality care.

#### Musculoskeletal disorders

Low back pain and neck pain are the two largest causes of musculoskeletal disability; their measurement is fully dependent on self-report measures. In GBD, we adjust for variations in recall period, anatomical location, minimum duration of episodes, and whether activity-limiting or not. Although less than 40% of low back pain can be attributed to occupational risks or increased BMI, there are no risks in GBD that are linked to neck pain. The lack of predictive covariates raises concern that we might be assigning measurement error as spatial variation and that the two to two-and-a-half-times difference in age-standardised prevalence between locations is overestimating true differences in disease occurrence of these two conditions.

#### Diabetes

Several factors have contributed to the increase in the prevalence of diabetes. Ageing of populations along with greater exposure to lifestyle-related risk factors, most importantly high BMI, has increased the incidence of diabetes in almost all countries.<sup>41</sup> At the same time, improvements in treatment of diabetes have increased the life expectancy among people with diabetes. The large increase in prevalence imposes a substantial economic burden on health-care systems. In the USA, diabetes was responsible for the largest health-care spending and the greatest increase over the past two decades among 155 health conditions.<sup>42</sup> This highlights the importance of development and implementation of more effective population-level strategies to prevent diabetes.

#### Dementia

Age-standardised prevalence of dementia varied four-times between countries. Dementia surveys generally have a two-step approach to identifying cases, with an initial screening phase followed by more intensive diagnostic procedures in those who screened positive. We scrutinised all sources of dementia and identified a wide range of screening and diagnostic tools, varying thresholds on these methods, and diagnoses made according to different classification systems. This made it impossible to identify a reference study method or case definition. Thus, it is likely that we are overestimating the variation in prevalence.

#### Headaches

We changed our strategy to include medication overuse headache as a sequela of migraine and tension-type headache. This led to an increase in their prevalence and YLD estimates, particularly for migraine as more than two-thirds of medication overuse headache occurs in people with migraine as the primary headache. Thus, migraine has become the second largest cause of disability in 2016. As limited surveys are available that report on the frequency and duration of headache episodes, we have not been able to quantify any effect of treatment.

#### Malaria

Globally, malaria case incidence trends estimated in GBD 2016 followed a very similar pattern to GBD 2015, where there was a gradual rise in cases until 2005 followed by a steady decline. For all years, however, the updated estimates are approximately one-quarter lower than those from GBD 2015, reflecting mainly lower estimates outside Africa and in particular for India. Outside Africa, and for lower-burden countries within Africa, 2016 estimates were produced using a spatiotemporal geostatistical model. Globally, this improved approach led to a reduction in estimated cases of around 75 million (about 26% reduction) of which most (roughly 60 million fewer cases) were in India, with other notable reductions in Myanmar (roughly 11 million fewer), Indonesia (roughly 3 million fewer), and Pakistan (roughly 1 million fewer). In high-burden countries in sub-Saharan Africa, where the methodology remained similar to GBD 2015, changes were relatively modest and reflected the inclusion of newly available cross-sectional parasite rate surveys or updates to data on malaria intervention coverage in recent years.

### **Tuberculosis**

For the first time, we have estimated the prevalence of latent tuberculosis infection. Globally, this disease affects 1.91 billion people (95% UI 1.79 billion to 2.03 billion) who are at risk of developing active disease when the immune system weakens through old age, HIV infection, diabetes, malnutrition, or excessive alcohol use. Globally, we estimate there were 10.4 million (9.37 million to 11.7 million) incident cases of tuberculosis in 2016, which is the same as the 10.4 million cases estimated by WHO for 2015. 43 The separate estimation of 331000 cases (95% UI 293 000-373 000) of multidrug-resistant and 19800 incident cases (17300-22600) of extensively drug-resistant tuberculosis with or without HIV infections has great policy relevance, as the resources required for treatment of resistant cases are many times greater given that treatment needs to be applied for a longer period and with more expensive drugs. Drug resistance also requires more expensive detection and monitoring methods.44

## **HIV/AIDS**

A major change in methods for estimating burden of HIV/ AIDS for GBD 2016 was the distribution of antiretroviral therapy coverage by age, sex, and CD4 count. We used two AIDS Indicator Surveys45,46 to predict the age-sex-CD4 distribution of antiretroviral therapy coverage. This shifted the coverage distribution to groups with higher CD4 counts and gave a better fit to the data. UNAIDS produces periodic updates to global, regional, and national estimates of HIV/AIDS incidence and prevalence. In their latest assessment there were 36.7 million (30.8 million to 42.9 million) people living with HIV/AIDS in 2016, compared with 36.4 million (34.2 million to 39.1 million) estimated by GBD 2016. Comparisons of prevalence estimates at the country level in 2005 (the estimated peak of the HIV/AIDS epidemic globally) and 2016 show a high level of concordance between GBD 2016 and UNAIDS, with an average intra-class correlation coefficient of 0.992. For estimates of annual new infections, UNAIDS and GBD follow similar patterns, with UNAIDS having slightly lower estimates for years between 1996 and 2002. The estimates are similar between the two for most of the 2000s, with UNAIDS estimates showing a slightly faster rate of decline in annual new infections from 2008 to 2016 at the global level. GBD 2016 estimates about 1.9 million new infections globally in 2016, while UNAIDS estimates about 1.8 million for the same year.47

## Cancer

Country-specific cancer statistics are published by the International Agency for Research on Cancer for their GLOBOCAN project.<sup>48</sup> Their most recent estimate of

incidence for all cancers combined is  $14 \cdot 1$  million cases in 2012, compared with GBD estimates of  $14 \cdot 8$  million cases in 2016 and  $17 \cdot 2$  million cases in 2016. The appendix provides a comparison of incidence by cancer type between GBD and GLOBOCAN (appendix 1, p 255).

## Zika virus disease

The large outbreak of Zika virus disease in Latin America in 2016 led WHO to declare it a public health emergency of international concern.<sup>49</sup> There were 7-6 million new infections in 2016, 7-4 million of which occurred in Latin America and the Caribbean. Most of the health loss associated with Zika virus disease was from non-fatal outcomes, including fever and malaise during acute infection and congenital anomalies and Guillain-Barré syndrome as longer-term consequences.

### Guinea worm

Guinea worm disease was included as a cause of non-fatal health loss because eradication of the disease is achievable in the near future. Falthough not having received much attention in general global health policy debates, a remarkable reduction from an estimated 3.5 million cases in the mid-1980s to just 15 cases in 2016 has been achieved. Guinea worm eradication interventions include the distribution of filter cloths and pipe filters for drinking water, treatment of water sources with larvacide, case detection, containment to prevent further transmission, and health education. Falthough the distribution of filter cloths and pipe filters for drinking water, treatment of water sources with larvacide, case detection, containment to prevent further transmission, and health education.

## Limitations

The annual updates of GBD allow incremental improvements to methods. However, several measurement challenges in non-fatal estimation remain. The foremost concern is how best to disentangle measurement error from true variation in disease occurrence. We correct for known bias from nonreference methods or case definitions, but often have to rely on sparse information to make those adjustments. Lack of consensus among researchers on how to measure a disease can make it difficult to define a manageable set of alternative methods for which we can make adjustments. An extreme example is dementia: among 234 data sources we identified 228 different methods of screening, diagnostic tools, and diagnostic criteria. When possible, we use predictive covariates in our non-fatal models. For diseases with a lot of information on what drives differences in disease, covariates help to estimate true variation and minimise residual measurement error. However, many of the leading causes of YLDs lack strong predictors as indicated by our risk assessment, which assigned less than 20% of YLDs from mental, musculoskeletal, sense organ, and neurological disorders to the 79 risks evaluated in the GBD study.<sup>51</sup>

Second, many non-fatal models continue to rely on sparse data in some regions or super-regions despite the steady increase in data sources. With the addition of some new data sources, this can lead to large variation with previous GBD estimates. Alcohol dependence is a good example. Our estimate of the global prevalence of alcohol dependence increased by 70% after adding nine new data sources for Brazil, 12 for India, seven for sub-Saharan Africa, and four in eastern and central Europe. Until there is better coverage of data, non-fatal disease models will continue to be prone to estimates varying between GBD iterations.

Third, the adjustments to our hospital admission data for multiple admissions and secondary diagnosis fields reflect all health-care episodes rather than inpatient episodes only. Adjustments derived from a large, though non-representative, source of medical claims data in the USA are assumed to be generalisable. The generalisability of claims data, the validity of assuming diagnoses based on primary diagnosis alone or all diagnostic fields, and the validity of trends in claims data have been challenged. 52-56 Also, there may be considerable intercountry variation in how diseases are treated between inpatient and outpatient settings. Our models attempt to adjust for such potential biases by using a covariate on claims and hospital admission data to correct for systematic error, although in a relatively crude manner, this assumes no geographical variation in the error. Gaining access to claims data from other countries, particularly in lowincome and middle-income countries, is a crucial endeavour for future GBD iterations.

Fourth, our estimates of severity distributions for most diseases are based on sparse studies from the literature for diseases with a more established consensus on a measure of severity, or our analyses of three high-income surveys which combine diagnostic information with a general health status measure, the Short Form-12 (SF-12). 40,57,58 Disease-specific researchers can provide better data with more routine use of a single established measure of severity in surveys and patient populations. Another potential improvement can be expected from countries that are able to link survey data with a general health assessment instrument like SF-12 and administrative diagnostic information. The latter approach has the advantage that it would allow adjustments for comorbidity, which can affect measures aiming to capture the severity of a single disease.

Fifth, apart from COPD, stroke, and epilepsy, where we have epidemiological data to estimate the geographical variation in the distribution of sequelae, for most diseases we are unable to capture differences in severity that occur due to treatment. As almost all our data sources on severity are from high-income countries, this would underestimate YLDs in low-income and middle-income countries with poorer access to and quality of treatment. If greater geographical information on severity of disease becomes available, we can incorporate a more explicit gradient based on our health-system access and quality index.<sup>58</sup>

Sixth, we have not yet been able to incorporate dependent comorbidity into our simulation methods. We aim

for this to take place in GBD 2017 and will require substantial developmental work to make the computational code more efficient.

Seventh, most of the uncertainty in our YLD estimates comes from the disability weights. We have not conducted any new surveys since GBD 2013. With further data collection, we may be able to reduce some of the uncertainty by increasing the volume of data and by removing some of the ambiguities in lay descriptions, but large uncertainty is inherent to health state valuations that rely on perceptions by respondents of brief descriptions of complex health problems.

Eighth, the separate estimation of non-fatal models in DisMod-MR 2.1 for 1990, 1995, 2000, 2006, 2010, and 2016 implies uncertainty of estimates over time is independent. Also, compositional bias can lead to spurious time trends being estimated. DisMod-AT will allow for the more appealing simultaneous estimation over age and time and thus resolve the current limitations. However, as it is a more complex modelling tool, extensive testing and understanding what sensible settings are will need to take place before we can replace the current DisMod-MR approach.

Ninth, scrutiny of the multitude of results generated by GBD is a challenge. Increasingly, we generate visualisation tools to query results and intermediate steps in our analyses to better vet our results. We share our data and modelling tools with our expanding network of over 2500 collaborators who frequently query data sources and our measurements for particular diseases or locations. Also, by publishing all code and describing the methods used disease-by-disease we encourage scrutiny of every aspect of the GBD study.

Tenth, as our GBD collaborators have raised, the argument of including Guinea worm disease to document pending eradication can be used to justify the inclusion of poliomyelitis in the next round of GBD. There are also a number of large residual categories, particularly other musculoskeletal disorders and other cardiovascular disease, where we could make more detailed estimates in future rounds of GBD.

Eleventh, despite adding estimates of the prevalence of several asymptomatic states of disease that are precursors of disease that can be targeted with preventive interventions (such as latent tuberculosis infection, chronic hepatitis, or stage III chronic kidney disease without anaemia), we are not comprehensive in doing so. As diagnostic capacity increases, more asymptomatic precursor states can be identified and, in GBD, we will aim to include these if they can be measured at the population level and become relevant to policy.

## **Future directions**

We have introduced a quality grading system for cause of death sources for GBD 2016. We want to introduce a similar grading system of non-fatal data sources for GBD 2017. Important elements to capture in a grading system

of non-fatal data sources will include the proportion of data sources using the reference method and case definition for a cause, the proportion of data sources representative of a location, and the amount of detail in reporting of age groups, sex, locations, and time periods covered. Unlike the location-specific grading of cause of death data sources, a grading system of non-fatal data sources will need to be location-specific and cause-specific, making it a much larger endeavour that will likely take several years to complete.

A prototype of a new version of a new analytical tool, DisMod-AT, is currently being tested. It has the advantage over DisMod-MR 2.1 in that it solves for the differential equations that govern the relationship between incidence, prevalence, remission, and mortality simultaneously over age and time. This is of great relevance for causes that vary substantially over time, and overcomes the assumption of a steady disease state that underlies previous versions of DisMod. We expect for GBD 2017 to run both the current tool and DisMod-AT in parallel for a number of time-sensitive causes with a view of DisMod-AT becoming the tool of choice from GBD 2018 onward.

We plan to reinstate a web survey facility that will allow derivation of disability weights for new health states; examination of the effect of changes in the wording of lay descriptions of health states on valuations provided by respondents; and creation of health states for combined impairments for which we currently estimate disability weights multiplicatively.

# Conclusion

Diverging trends in YLLs and YLDs raise the importance of non-fatal health outcomes as contributing to the burden of disease. Even if changes in trends for many causes are not large, more attention should be paid to assessing the burden of non-fatal health outcomes, as populations age and countries progress through the epidemiological transition, causing growing numbers of people to be in need of chronic care. More research is needed to identify risks of major disabling diseases, better methods of intervening by prevention, and treatment or improving severity of disability. As countries progress through the epidemiological transition, more attention should be paid to assessing the burden of nonfatal health outcomes, particularly in light of growing numbers of people in need of chronic care as populations age. More research is needed to identify risks of major disabling diseases, better methods of intervening by prevention, and treatment or improving severity of disability.

## GBD 2016 Disease and Injury Incidence and Prevalence Collaborators

Theo Vos, Amanuel Alemu Abajobir, Cristiana Abbafati, Kaja M Abbas, Kalkidan Hassen Abate, Foad Abd-Allah, Abdishakur M Abdulle, Teshome Abuka Abebo, Semaw Ferede Abera, Victor Aboyans, Laith J Abu-Raddad, Ilana N Ackerman, Abdu Abdullahi Adamu, Olatunji Adetokunboh, Mohsen Afarideh, Ashkan Afshin, Sanjay Kumar Agarwal, Rakesh Aggarwal, Anurag Agrawal, Sutapa Agrawal, Aliasghar Ahmad Kiadaliri, Hamid Ahmadieh, Muktar Beshir Ahmed,

Sneha Aiyar, Rufus Olusola Akinyemi, Nadia Akseer, Faris Hasan Al Lami, Fares Alahdab, Zivad Al-Alv, Khurshid Alam, Noore Alam, Tahiya Alam, Deena Alasfoor, Kefyalew Addis Alene, Raghib Ali, Reza Alizadeh-Navaei, Ala'a Alkerwi, François Alla, Peter Allebeck, Christine Allen, Fatma Al-Maskari, Rajaa Al-Raddadi, Ubai Alsharif, Shirina Alsowaidi, Khalid A Altirkawi, Azmeraw T Amare, Erfan Amini, Walid Ammar, Yaw Ampem Amoako, Hjalte H Andersen, Carl Abelardo T Antonio, Palwasha Anwari, Johan Ärnlöv, Al Artaman, Krishna Kumar Aryal, Hamid Asayesh, Solomon W Asgedom, Reza Assadi, Tesfay Mehari Atey, Niguse Tadele Atnafu, Sachin R Atre, Leticia Avila-Burgos, Euripide Frinel G Arthur Avokpaho, Ashish Awasthi, Beatriz Paulina Ayala Quintanilla, Huda Omer Ba Saleem, Umar Bacha, Alaa Badawi, Kalpana Balakrishnan, Amitava Banerjee, Marlena S Bannick, Aleksandra Barac, Ryan M Barber, Suzanne L Barker-Collo, Till Bärnighausen, Simon Barquera, Lars Barregard, Lope H Barrero, Sanjay Basu, Bob Battista, Katherine E Battle, Bernhard T Baune, Shahrzad Bazargan-Hejazi, Justin Beardsley, Neeraj Bedi, Ettore Beghi, Yannick Béjot, Bayu Begashaw Bekele, Michelle L Bell, Derrick A Bennett, Isabela M Bensenor, Jennifer Benson, Adugnaw Berhane, Derbew Fikadu Berhe, Eduardo Bernabé, Balem Demtsu Betsu, Mircea Beuran, Addisu Shunu Beyene, Neeraj Bhala, Anil Bhansali, Samir Bhatt, Zulfigar A Bhutta, Sibhatu Biadgilign, Kelly Bienhoff, Boris Bikbov, Charles Birungi, Stan Biryukov, Donal Bisanzio, Habtamu Mellie Bizuayehu, Dube Jara Boneya, Soufiane Boufous, Rupert R A Bourne, Alexandra Brazinova, Traolach S Brugha, Rachelle Buchbinder, Lemma Negesa Bulto Bulto, Blair R Bumgarner, Zahid A Butt, Lucero Cahuana-Hurtado, Ewan Cameron, Mate Car, Hélène Carabin, Jonathan R Carapetis, Rosario Cárdenas, David O Carpenter, Juan Jesus Carrero, Austin Carter, Felix Carvalho, Daniel C Casey, Valeria Caso, Carlos A Castañeda-Orjuela, Chris D Castle, Ferrán Catalá-López, Hsing-Yi Chang, Jung-Chen Chang, Fiona J Charlson, Honglei Chen, Mirriam Chibalabala, Chioma Ezinne Chibueze, Vesper Hichilombwe Chisumpa, Abdulaal A Chitheer. Devasahayam Jesudas Christopher, Liliana G Ciobanu, Massimo Cirillo, Danny Colombara, Cyrus Cooper, Paolo Angelo Cortesi, Michael H Criqui, John A Crump, Abel Fekadu Dadi, Koustuv Dalal, Lalit Dandona, Rakhi Dandona, José das Neves, Dragos V Davitoiu, Barbora de Courten, Diego De Leo, Louisa Degenhardt, Selina Deiparine, Robert P Dellavalle, Kebede Deribe, Don C Des Jarlais, Subhojit Dey, Samath D Dharmaratne, Preet Kaur Dhillon, Daniel Dicker, Eric L Ding, Shirin Djalalinia, Huyen Phuc Do, E Ray Dorsey, Kadine Priscila Bender dos Santos, Dirk Douwes-Schultz, Kerrie E Doyle, Tim R Driscoll, Manisha Dubey, Bruce Bartholow Duncan, Ziad Ziad El-Khatib, Jerisha Ellerstrand, Ahmadali Enayati, Aman Yesuf Endries, Sergey Petrovich Ermakov, Holly E Erskine, Babak Eshrati, Sharareh Eskandarieh, Alireza Esteghamati, Kara Estep, Fanuel Belayneh Bekele Fanuel, Carla Sofia e Sa Farinha, André Faro, Farshad Farzadfar, Mir Sohail Fazeli, Valery L Feigin, Seyed-Mohammad Fereshtehnejad, João C Fernandes, Alize J Ferrari, Tesfaye Regassa Feyissa, Irina Filip, Florian Fischer, Christina Fitzmaurice, Abraham D Flaxman, Luisa Sorio Flor, Nataliya Foigt, Kyle J Foreman, Richard C Franklin, Nancy Fullman, Thomas Fürst, Joao M Furtado, Neal D Futran, Emmanuela Gakidou, Morsaleh Ganji, Alberto L Garcia-Basteiro, Teshome Gebre, Tsegave Tewelde Gebrehiwot, Avele Geleto. Bikila Lencha Gemechu, Hailay Abrha Gesesew, Peter W Gething, Alireza Ghajar, Katherine B Gibney, Paramjit Singh Gill, Richard F Gillum, Ibrahim Abdelmageem Mohamed Ginawi, Ababi Zergay Giref, Melkamu Dedefo Gishu, Giorgia Giussani, William W Godwin, Audra L Gold, Ellen M Goldberg, Philimon N Gona, Amador Goodridge, Sameer Vali Gopalani, Atsushi Goto, Alessandra Carvalho Goulart, Max Griswold, Harish Chander Gugnani, Rahul Gupta, Rajeev Gupta, Tanush Gupta, Vipin Gupta, Nima Hafezi-Nejad, Alemayehu Desalegne Hailu, Gessessew Bugssa Hailu, Randah Ribhi Hamadeh, Samer Hamidi, Alexis J Handal, Graeme J Hankey, Yuantao Hao, Hilda L Harb, Habtamu Abera Hareri, Josep Maria Haro, James Harvey, Mohammad Sadegh Hassanvand, Rasmus Havmoeller, Caitlin Hawley, Roderick J Hay, Simon I Hay, Nathaniel J Henry, Ileana Beatriz Heredia-Pi, Pouria Heydarpour, Hans W Hoek, Howard J Hoffman, Nobuyuki Horita, H Dean Hosgood, Sorin Hostiuc, Peter J Hotez, Damian G Hoy, Aung Soe Htet, Guoqing Hu,

Amani Nidhal Aichour, Ibtihel Aichour, Miloud Taki Eddine Aichour,

Hsiang Huang, Chantal Huynh, Kim Moesgaard Iburg, Ehimario Uche Igumbor, Chad Ikeda, Caleb Mackay Salpeter Irvine, Kathryn H Jacobsen, Nader Jahanmehr, Mihajlo B Jakovljevic, Simerjot K Jassal, Mehdi Javanbakht, Sudha P Jayaraman, Panniyammakal Jeemon, Paul N Jensen, Vivekanand Jha, Guohong Jiang, Denny John, Catherine O Johnson, Sarah Charlotte Johnson, Jost B Jonas, Mikk Jürisson, Zubair Kabir, Rajendra Kadel, Amaha Kahsay, Ritul Kamal, Haidong Kan, Nadim E Karam, André Karch, Corine Kakizi Karema, Amir Kasaeian, Getachew Mullu Kassa, Nigussie Assefa Kassaw, Nicholas I Kassebaum, Anshul Kastor, Sriniyasa Vittal Katikireddi, Anil Kaul, Norito Kawakami, Peter Njenga Keiyoro, Andre Pascal Kengne, Andre Keren, Yousef Saleh Khader, Ibrahim A Khalil, Ejaz Ahmad Khan, Young-Ho Khang, Ardeshir Khosravi, Jagdish Khubchandani, Christian Kieling, Daniel Kim, Pauline Kim, Yun Jin Kim, Ruth W Kimokoti, Yohannes Kinfu, Adnan Kisa, Katarzyna A Kissimova-Skarbek, Mika Kivimaki, Ann Kristin Knudsen, Yoshihiro Kokubo, Dhaval Kolte, Jacek A Kopec, Soewarta Kosen, Parvaiz A Koul, Ai Koyanagi, Michael Kravchenko, Sanjay Krishnaswami, Kristopher J Krohn, Barthelemy Kuate Defo, Burcu Kucuk Bicer, G Anil Kumar, Pushpendra Kumar, Sanjiv Kumar, Hmwe H Kyu, Dharmesh Kumar Lal, Ratilal Lalloo, Nkurunziza Lambert, Qing Lan, Anders Larsson, Pablo M Lavados, Janet J. Leasher, Jong-Tae Lee, Paul H Lee, James Leigh, Cheru Tesema Leshargie, Janni Leung, Ricky Leung, Miriam Levi, Yichong Li, Yongmei Li, Darya Li Kappe, Xiaofeng Liang, Misgan Legesse Liben, Stephen S Lim, Shai Linn, Angela Liu, Patrick Y Liu, Shiwei Liu, Yang Liu, Rakesh Lodha, Giancarlo Logroscino, Stephanie J London, Katharine J Looker, Alan D Lopez, Stefan Lorkowski, Paulo A Lotufo, Nicola Low, Rafael Lozano, Timothy C D Lucas, Erlyn Rachelle King Macarayan, Hassan Magdy Abd El Razek, Mohammed Magdy Abd El Razek, Mahdi Mahdavi, Marek Majdan, Reza Majdzadeh, Azeem Majeed, Reza Malekzadeh, Rajesh Malhotra, Deborah Carvalho Malta, Abdullah A Mamun, Helena Manguerra, Treh Manhertz, Ana Mantilla, Lorenzo G Mantovani, Chabila C Mapoma, Laurie B Marczak, Jose Martinez-Raga, Francisco Rogerlândio Martins-Melo, Ira Martopullo, Winfried März, Manu Rai Mathur, Mohsen Mazidi, Colm McAlinden. Madeline McGaughey, John J McGrath, Martin McKee, Claire McNellan, Suresh Mehata, Man Mohan Mehndiratta, Tefera Chane Mekonnen, Peter Memiah, Ziad A Memish, Walter Mendoza, Mubarek Abera Mengistie, Desalegn Tadese Mengistu, George A Mensah, Atte Meretoja, Tuomo J Meretoja, Haftay Berhane Mezgebe, Renata Micha, Anoushka Millear, Ted R Miller, Edward J Mills, Mojde Mirarefin, Erkin M Mirrakhimov, Awoke Misganaw, Shiva Raj Mishra, Philip B Mitchell, Karzan Abdulmuhsin Mohammad, Alireza Mohammadi, Kedir Endris Mohammed, Shafiu Mohammed, Sanjay K Mohanty, Ali H Mokdad, Sarah K Mollenkopf, Lorenzo Monasta, Julio Montañez Hernandez, Marcella Montico, Maziar Moradi-Lakeh, Paula Moraga, Rintaro Mori, Chloe Morozoff, Shane D Morrison, Mark Moses, Cliff Mountjoy-Venning, Kalayu Birhane Mruts, Ulrich O Mueller, Kate Muller, Michele E Murdoch, Gudlavalleti Venkata Satyanarayana Murthy, Kamarul Imran Musa, Jean B Nachega, Gabriele Nagel, Mohsen Naghavi, Aliya Naheed, Kovin S Naidoo, Luigi Naldi, Vinay Nangia, Gopalakrishnan Natarajan, Dumessa Edessa Negasa, Ionut Negoi, Ruxandra Irina Negoi, Charles R Newton, Josephine Wanjiku Ngunjiri, Cuong Tat Nguyen, Grant Nguyen, Minh Nguyen, Quyen Le Nguyen, Trang Huyen Nguyen, Emma Nichols, Dina Nur Anggraini Ningrum, Sandra Nolte, Vuong Minh Nong, Bo Norrving, Jean Jacques N Noubiap, Martin J O'Donnell, Felix Akpojene Ogbo, In-Hwan Oh, Anselm Okoro, Olanrewaju Oladimeji, Andrew Toyin Olagunju, Tinuke Oluwasefunmi Olagunju, Helen E Olsen, Bolajoko Olubukunola Olusanya, Jacob Olusegun Olusanya, Kanyin Ong, John Nelson Opio, Eyal Oren, Alberto Ortiz, Aaron Osgood-Zimmerman, Majdi Osman, Mayowa O Owolabi, Mahesh PA, Rosana E Pacella, Adrian Pana, Basant Kumar Panda, Christina Papachristou, Eun-Kee Park, Charles D Parry, Mahboubeh Parsaeian, Scott B Patten, George C Patton, Katherine Paulson, Neil Pearce, David M Pereira, Norberto Perico, Konrad Pesudovs, Carrie Beth Peterson, Max Petzold, Michael Robert Phillips, David M Pigott, Julian David Pillay, Christine Pinho, Dietrich Plass, Martin A Pletcher, Svetlana Popova, Richie G Poulton, Farshad Pourmalek, Dorairaj Prabhakaran,

Narayan Prasad, Noela M Prasad, Carrie Purcell, Mostafa Qorbani, Reginald Quansah, Rynaz H S Rabiee, Amir Radfar, Anwar Rafay, Kazem Rahimi, Afarin Rahimi-Movaghar, Vafa Rahimi-Movaghar, Mahfuzar Rahman, Mohammad Hifz Ur Rahman, Rajesh Kumar Rai, Sasa Rajsic, Usha Ram, Chhabi Lal Ranabhat, Zane Rankin, Paturi Vishnupriya Rao, Puja C Rao, Salman Rawaf, Sarah E Ray. Robert C Reiner, Nikolas Reinig, Marissa B Reitsma, Giuseppe Remuzzi, Andre M N Renzaho, Serge Resnikoff, Satar Rezaei, Antonio L Ribeiro, Luca Ronfani, Gholamreza Roshandel, Gregory A Roth, Ambuj Roy, Enrico Rubagotti, George Mugambage Ruhago, Soheil Saadat, Nafis Sadat, Mahdi Safdarian, Sare Safi, Saeid Safiri, Rajesh Sagar, Ramesh Sahathevan, Joseph Salama, Joshua A Salomon, Sundeep Santosh Salvi, Abdallah M Samy, Juan R Sanabria, Damian Santomauro, Itamar S Santos, João Vasco Santos, Milena M Santric Milicevic, Benn Sartorius, Maheswar Satpathy, Monika Sawhney, Sonia Saxena, Maria Inês Schmidt, Ione J C Schneider, Ben Schöttker, David C Schwebel, Falk Schwendicke, Soraya Seedat, Sadaf G Sepanlou, Edson E Servan-Mori, Tesfaye Setegn, Katya Anne Shackelford, Amira Shaheen, Masood Ali Shaikh, Mansour Shamsipour, Sheikh Mohammed Shariful Islam, Jayendra Sharma, Rajesh Sharma, Jun She, Peilin Shi, Chloe Shields, Mika Shigematsu, Yukito Shinohara, Rahman Shiri, Reza Shirkoohi, Shreya Shirude, Kawkab Shishani, Mark G Shrime, Abla Mehio Sibai, Inga Dora Sigfusdottir, Diego Augusto Santos Silva, João Pedro Silva, Dayane Gabriele Alves Silveira, Jasvinder A Singh, Narinder Pal Singh, Dhirendra Narain Sinha, Eirini Skiadaresi, Vegard Skirbekk, Erica Leigh Slepak, Amber Sligar, David L Smith, Mari Smith, Badr H A Sobaih, Eugene Sobngwi, Reed J D Sorensen, Tatiane Cristina Moraes Sousa, Luciano A Sposato, Chandrashekhar T Sreeramareddy, Vinay Srinivasan, Jeffrey D Stanaway, Vasiliki Stathopoulou, Nicholas Steel, Dan I Stein, Murray B Stein, Caitlyn Steiner, Timothy J Steiner, Sabine Steinke, Mark Andrew Stokes, Lars Jacob Stovner, Bryan Strub, Michelle Subart, Muawiyyah Babale Sufiyan, Rizwan Suliankatchi Abdulkader, Bruno F Sunguya, Patrick I Sur, Soumya Swaminathan, Bryan L Sykes, Dillon O Sylte, Rafael Tabarés-Seisdedos, Getachew Redae Taffere, Jukka S Takala, Nikhil Tandon, Mohammad Tavakkoli, Nuno Taveira, Hugh R Taylor, Arash Tehrani-Banihashemi, Tesfalidet Tekelab, Girma Temam Shifa, Abdullah Sulieman Terkawi, Dawit Jember Tesfaye, Belay Tesssema, Ornwipa Thamsuwan, Katie E Thomas, Amanda G Thrift, Tenaw Yimer Tiruye, Ruoyan Tobe-Gai, Mette C Tollanes, Marcello Tonelli, Roman Topor-Madry, Miguel Tortajada, Mathilde Touvier, Bach Xuan Tran, Suryakant Tripathi, Christopher Troeger, Thomas Truelsen, Derrick Tsoi, Kald Beshir Tuem, Emin Murat Tuzcu, Stefanos Tyrovolas, Kingsley N Ukwaja, Eduardo A Undurraga, Chigozie Jesse Uneke, Rachel Updike, Olalekan A Uthman, Benjamin S Chudi Uzochukwu, Job F M van Boven, Santosh Varughese, Tommi Vasankari, S Venkatesh, Narayanaswamy Venketasubramanian, Ramesh Vidavalur, Francesco S Violante, Sergey K Vladimirov, Vasiliy Victorovich Vlassov, Stein Emil Vollset, Fiseha Wadilo, Tolassa Wakayo, Yuan-Pang Wang, Marcia Weaver, Scott Weichenthal, Elisabete Weiderpass, Robert G Weintraub, Andrea Werdecker, Ronny Westerman, Harvey A Whiteford, Tissa Wijeratne, Charles Shey Wiysonge, Charles D A Wolfe, Rachel Woodbrook, Anthony D Woolf, Abdulhalik Workicho, Sarah Wulf Hanson, Denis Xavier, Gelin Xu, Simon Yadgir, Mohsen Yaghoubi, Bereket Yakob, Lijing L Yan, Yuichiro Yano, Pengpeng Ye, Hassen Hamid Yimam, Paul Yip, Naohiro Yonemoto, Seok-Jun Yoon, Marcel Yotebieng, Mustafa Z Younis, Zoubida Zaidi, Maysaa El Sayed Zaki, Elias Asfaw Zegeye, Zerihun Menlkalew Zenebe, Xueying Zhang, Maigeng Zhou, Ben Zipkin, Sanjay Zodpey, Liesl Joanna Zuhlke, Christopher J L Murray

## Affiliations

Institute for Health Metrics and Evaluation (Prof T Vos PhD, A Afshin MD, S Aiyar, T Alam MPH, C Allen BA, M S Bannick BS, R M Barber BS, J Benson BA, K Bienhoff MA, S Biryukov BS, B R Bumgarner MBA, A Carter BS, D C Casey MPH, C D Castle BA, F J Charlson PhD, D Colombara PhD, Prof L Dandona MD, Prof R Dandona PhD, Prof L Degenhardt PhD, S Deiparine, D Dicker BS, D Douwes-Schultz BS, H E Erskine PhD, K Estep MPA, A J Ferrari PhD, C Fitzmaurice MD, A D Flaxman PhD, K J Foreman PhD, N Fullman MPH, Prof E Gakidou PhD, W W Godwin BS, A L Gold MSC,

E M Goldberg BS, M Griswold MA, J Harvey BS, C Hawley MS, Prof S I Hay DSc, N J Henry BS/BA, C Huynh BA, C Ikeda BS, C M S Irvine BA, C O Johnson PhD, S C Johnson MSc, N J Kassebaum MD, I A Khalil MD, P Kim BA, K J Krohn BA, H H Kyu PhD, D Li Kappe MBA, Prof S S Lim PhD, A Liu BS, P Y Liu MPH, R Lozano MD, H Manguerra BS, T Manhertz BA, L B Marczak PhD, I Martopullo MPH, M McGaughey BA, C McNellan BA, A Millear BA, M Mirarefin MPH, A Misganaw PhD, Prof A H Mokdad PhD, S Mollenkopf MPH, C Morozoff MPH, M Moses MHS, C Mountjoy-Venning BA, K Muller MPH, M Naghavi PhD, G Nguyen MPH, M Nguyen BS, E Nichols BA, H E Olsen MA, K Ong PhD, A Osgood-Zimmerman MS, K Paulson BS, D M Pigott DPhil, C Pinho BA, M A Pletcher BS, C Purcell BS, Z Rankin MPH, P C Rao MPH, S E Ray BS, R C Reiner PhD, N Reinig BS, M B Reitsma BS, G A Roth MD, N Sadat MA, J Salama MSc, D Santomauro PhD, K A Shackelford BA, C Shields BS, S Shirude MPH, E L Slepak MLIS, A Sligar MPH, Prof D L Smith PhD, M Smith MPA, R J D Sorensen MPH, V Srinivasan BA, J D Stanaway PhD, C Steiner MPH, B Strub BS, M Subart BA, P J Sur BA, D O Sylte BA, O Thamsuwan PhD, K E Thomas PhD, C Troeger MPH, D Tsoi BS, R Updike AB, Prof S E Vollset DrPH, M Weaver PhD, Prof H A Whiteford PhD, R Woodbrook MLIS, S Wulf Hanson MPH, S Yadgir BS, Prof M Zhou PhD, B Zipkin BS, Prof C J L Murray DPhil), Division of Hematology, Department of Medicine (C Fitzmaurice MD), Center for Health Trends and Forecasts, Institute for Health Metrics and Evaluation (Prof M B Jakovljevic PhD), University of Washington, Seattle, WA, USA (N D Futran MD, P N Jensen PhD, J Leung PhD, S D Morrison MD); School of Public Health (A A Abajobir MPH, F J Charlson PhD, J Ellerstrand MD, H E Erskine PhD, A J Ferrari PhD, J Leung PhD, A Mantilla MHEcon, D Santomauro PhD, Prof H A Whiteford PhD), School of Dentistry (Prof R Lalloo PhD), Queensland Brain Institute (Prof J J McGrath PhD), University of Queensland, Brisbane, QLD, Australia (S R Mishra MPH); La Sapienza University, Rome, Italy (C Abbafati PhD); Virginia Tech, Blacksburg, VA, USA (Prof K M Abbas PhD); Department of Neurology, Cairo University, Cairo, Egypt (Prof F Abd-Allah MD); New York University Abu Dhabi, Abu Dhabi, United Arab Emirates (A M Abdulle PhD); Hawassa University College of Medicine and Health Sciences, Hawassa, Ethiopia (T A Abebo MPH, D J Tesfaye MPH); School of Public Health, College of Health Sciences (S F Abera MSc), School of Pharmacy (D F Berhe MS), College of Health Sciences (D T Mengistu MS, K E Mohammed MPH), School of Public Health (G R Taffere PhD), Mekelle University, Mekelle, Ethiopia (S W Asgedom MS, T M Atey MS, B D Betsu MS, G B Hailu MSc, A Kahsay MPH, H B Mezgebe MS, K B Tuem MS, Z M Zenebe MS); Food Security and Institute for Biological Chemistry and Nutrition, University of Hohenheim, Stuttgart, Germany (S F Abera MSc); Dupuytren University Hospital, Limoges, France (Prof V Aboyans PhD); Infectious Disease Epidemiology Group, Weill Cornell Medical College in Qatar, Doha, Qatar (L J Abu-Raddad PhD); Department of Epidemiology and Preventive Medicine, School of Public Health and Preventive Medicine (I N Ackerman PhD, Prof R Buchbinder PhD), Department of Medicine, School of Clinical Sciences at Monash Health (Prof A G Thrift PhD). Monash University, Melbourne, VIC, Australia (Prof B de Courten PhD); Center for Infectious Diseases Research, Kano, Nigeria (A A Adamu MS); Department of Psychiatry (Prof C D Parry PhD). Stellenbosch University. Cape Town, South Africa (O Adetokunboh MD, Prof J B Nachega PhD, Prof S Seedat PhD, Prof C S Wiysonge PhD); All India Institute of Medical Sciences, New Delhi, India (Prof S K Agarwal MD, R Lodha MD, Prof R Malhotra MS, A Roy DM, R Sagar MD, Prof N Tandon PhD); Sanjay Gandhi Postgraduate Institute of Medical Sciences, Lucknow, India (Prof R Aggarwal MD); CSIR - Institute of Genomics and Integrative Biology, Delhi, India (A Agrawal PhD); Department of Internal Medicine, Baylor College of Medicine, Houston, TX, USA (A Agrawal PhD); Indian Institute of Public Health (S Dey PhD, Prof G V S Murthy MD), Centre for Control of Chronic Conditions (P Jeemon PhD), Public Health Foundation of India, Gurugram, India (S Agrawal PhD, Prof L Dandona MD, Prof R Dandona PhD, P K Dhillon PhD, G A Kumar PhD, D K Lal MD, M R Mathur PhD, Prof S Zodpey PhD); Department of Clinical Sciences Lund, Orthopedics, Clinical Epidemiology Unit (A Ahmad Kiadaliri PhD), Skane University Hospital, Department of Clinical Sciences Lund, Neurology (Prof B Norrving PhD), Lund University, Lund, Sweden;

Ophthalmic Research Center (H Ahmadieh MD), School of Public Health (N Jahanmehr PhD), Ophthalmic Epidemiology Research Center (S Safi MS), Shahid Beheshti University of Medical Sciences, Tehran, Iran; Department of Ophthalmology, Labbafinejad Medical Center, Tehran, Iran (H Ahmadieh MD); Department of Epidemiology, College of Health Sciences (M B Ahmed MPH), Jimma University, Jimma, Ethiopia (TT Gebrehiwot MPH, HA Gesesew MPH, MA Mengistie MS, T Wakayo MS, A Workicho MPH); University Ferhat Abbas of Setif, Setif, Algeria (A N Aichour BS); National Institute of Nursing Education, Setif, Algeria (I Aichour MS); High National School of Veterinary Medicine, Algiers, Algeria (M T Aichour MD); University of Ibadan, Ibadan, Nigeria (R O Akinyemi PhD); Newcastle University, Newcastle upon Tyne, UK (R O Akinyemi PhD); Centre for Global Child Health, The Hospital for Sick Children, Toronto, ON, Canada (N Akseer MSc, Z A Bhutta PhD); Dalla Lana School of Public Health (N Akseer MSc), Department of Nutritional Sciences, Faculty of Medicine (A Badawi PhD), Centre for Addiction and Mental Health (S Popova PhD), University of Toronto, Toronto, ON, Canada; Baghdad College of Medicine, Baghdad, Iraq (F H Al Lami PhD); Mayo Clinic Foundation for Medical Education and Research, Rochester, MN, USA (F Alahdab MD); Syrian American Medical Society, Washington, DC, USA (F Alahdab MD); Washington University in St Louis, St Louis, MO, USA (Z Al-Aly MD); Murdoch Childrens Research Institute (K Alam PhD), Melbourne School of Population and Global Health (Prof A D Lopez PhD), Department of Medicine (A Meretoja PhD), Murdoch Childrens Research Institute, Department of Paediatrics (Prof G C Patton MD), The University of Melbourne, Melbourne, VIC, Australia (K Alam PhD, Prof H R Taylor AC, R G Weintraub MBBS, Prof T Wijeratne MD); Sydney School of Public Health (Prof T R Driscoll PhD), The University of Sydney, Sydney, NSW, Australia (K Alam PhD, J Leigh PhD); Department of Health, Queensland, Brisbane, QLD, Australia (N Alam MAppEpid); Ministry of Health, Al Khuwair, Oman (D Alasfoor MSc); Department of Epidemiology and Biostatistics, Institute of Public Health (K A Alene MPH), College of Medical and Health Sciences (B B Bekele PhD), University of Gondar, Gondar, Ethiopia (Prof A F Dadi MPH, B Tesssema PhD); Department of Global Health, Research School of Population Health (K A Alene MPH), Australian National University, Canberra, ACT, Australia (Prof K E Doyle PhD); Malaria Atlas Project (K E Battle DPhil), Oxford Big Data Institute, Li Ka Shing Centre for Health Information and Discovery (E Cameron PhD, Prof S I Hay DSc, T C D Lucas PhD), Nuffield Department of Population Health (D A Bennett PhD), Nuffield Department of Medicine (D Bisanzio PhD), NIHR Musculoskeletal Biomedical Research Centre (Prof C Cooper FMedSci), Department of Zoology (P W Gething PhD), University of Oxford, Oxford, UK (R Ali MSc, Prof V Jha DM, K Rahimi DM); Gastrointestinal Cancer Research Center, Mazandaran University of Medical Sciences, Sari, Iran (R Alizadeh-Navaei PhD); Luxembourg Institute of Health, Strassen, Luxembourg (A Alkerwi PhD); School of Public Health, University of Lorraine, Nancy, France (Prof F Alla PhD); College of Medicine and Health Sciences, United Arab Emirates University, Al Ain, United Arab Emirates (Prof F Al-Maskari PhD, S Alsowaidi MD); Joint Program of Family and Community Medicine, Jeddah, Saudi Arabia (R Al-Raddadi PhD); Department of Psychosomatic Medicine, Center for Internal Medicine and Dermatology (S Nolte PhD), Charité Universitätsmedizin, Berlin, Germany (U Alsharif MPH); King Saud University, Riyadh, Saudi Arabia (K A Altirkawi MD, B H A Sobaih MD); School of Medicine (AT Amare MPH, Prof BT Baune PhD, LG Ciobanu MS), Discipline of Psychiatry (A T Olagunju MS), University of Adelaide, Adelaide, SA, Australia; College of Medicine and Health Sciences (A T Amare MPH), Bahir Dar University, Bahir Dar, Ethiopia (T Setegn MPH); Uro-Oncology Research Center (E Amini MD), Non-Communicable Diseases Research Center (E Amini MD, F Farzadfar MD, A Khosravi PhD, M Parsaeian PhD), Endocrinology and Metabolism Research Center (M Afarideh MD, A Kasaeian PhD, Prof A Esteghamati MD, N Hafezi-Nejad MD), Department of Internal Medicine (A Ghajar MD), Center for Air Pollution Research, Institute for Environmental Research (M S Hassanvand PhD), Multiple Sclerosis Research Center, Neuroscience Institute (P Heydarpour MD), Hematology-Oncology and Stem Cell Transplantation Research Center (A Kasaeian PhD), Institute of Health Policy and Management (M Mahdavi PhD), Knowledge Utilization Research Center (Prof R Majdzadeh PhD), Digestive Diseases Research

Institute (Prof R Malekzadeh MD, G Roshandel PhD, S G Sepanlou PhD), Department of Epidemiology and Biostatistics, School of Public Health (M Parsaeian PhD), Iranian National Center for Addiction Studies (INCAS) (A Rahimi-Movaghar MD), Sina Trauma and Surgery Research Center (Prof V Rahimi-Movaghar MD, S Saadat PhD, M Safdarian MD), Institute for Environmental Research (M Shamsipour PhD), Cancer Research Center (Prof R Shirkoohi PhD), Tehran University of Medical Sciences, Tehran, Iran (M Ganji MD); Ministry of Public Health, Beirut, Lebanon (W Ammar PhD, H L Harb MPH); Department of Medicine, Komfo Anokye Teaching Hospital, Kumasi, Ghana (Y A Amoako MD); Center for Sensory-Motor Interaction, Department of Health Science and Technology, Faculty of Medicine (H H Andersen MSc), Aalborg University, Aalborg Esst, Denmark (C B Peterson PhD); Department of Health Policy and Administration, College of Public Health, University of the Philippines Manila, Manila, Philippines (C A T Antonio MD); Self-employed, Kabul, Afghanistan (P Anwari MS); Department of Neurobiology, Care Sciences and Society Division of Family Medicine and Primary Care (Prof J Ärnlöv PhD, S Fereshtehnejad PhD), Department of Medical Epidemiology and Biostatistics (Prof J J Carrero PhD, E Weiderpass PhD), Department of Public Health Sciences (Prof P Allebeck PhD, Z Z El-Khatib PhD, R H S Rabiee MPH), Karolinska Institutet, Stockholm, Sweden (R Havmoeller PhD); School of Health and Social Studies, Dalarna University, Falun, Sweden (Prof J Ärnlöv PhD); University of Manitoba, Winnipeg, MB, Canada (A Artaman PhD); Nepal Health Research Council, Kathmandu, Nepal (K K Aryal MPH); University of Oslo, Oslo, Norway (K K Aryal MPH, A S Htet MPhil); Department of Medical Emergency, School of Paramedic, Qom University of Medical Sciences, Qom, Iran (H Asayesh MS); Mashhad University of Medical Sciences, Mashhad, Iran (R Assadi PhD); Mizan Tepi University, Mizan Teferi, Ethiopia (N T Atnafu MS, H H Yimam MPH); Centre for Clinical Global Health Education (CCGHE) (S R Atre PhD), Johns Hopkins University, Baltimore, MD, USA (B X Tran PhD); Dr D Y Patil Vidyapeeth Pune, Pune, India (S R Atre PhD); National Institute of Public Health, Cuernavaca, Mexico (L Avila-Burgos PhD, S Barquera PhD, L Cahuana-Hurtado PhD, I B Heredia-Pi PhD, R Lozano MD, J Montañez Hernandez MSc, Prof E E Servan-Mori MSc); Institut de Recherche Clinique du Bénin (IRCB), Cotonou, Benin (E F G A Avokpaho MPH); Laboratoire d'Etudes et de Recherche-Action en Santé (LERAS Afrique), Parakou, Benin (E F G A Avokpaho MPH); Indian Institute of Public Health, Gandhinagar, India (A Awasthi PhD); The Judith Lumley Centre for Mother, Infant and Family Health Research, La Trobe University, Melbourne, VIC, Australia (B P Ayala Quintanilla PhD); Peruvian National Institute of Health, Lima, Peru (B P Ayala Quintanilla PhD); Faculty of Medicine and Health Sciences, Aden University, Aden, Yemen (Prof H O Ba Saleem PhD); School of Health Sciences, University of Management and Technology, Lahore Pakistan (U Bacha PhD); Public Health Agency of Canada, Toronto, ON, Canada (A Badawi PhD); Department of Environmental Health Engineering, Sri Ramachandra University, Chennai, India (K Balakrishnan PhD); Farr Institute of Health Informatics Research (A Banerjee DPhil), Department of Epidemiology and Public Health (Prof M Kivimaki PhD), University College London, London, UK (C Birungi MS, M R Mathur PhD); Faculty of Medicine (A Barac PhD), Institute of Social Medicine and Centre School of Public Health and Health Management, Faculty of Medicine (M M Santric Milicevic PhD), University of Belgrade, Belgrade, Serbia; School of Psychology, University of Auckland, Auckland, New Zealand (S L Barker-Collo PhD); Department of Global Health and Population, Harvard T H Chan School of Public Health (Prof T Bärnighausen MD, E L Ding ScD, J A Salomon PhD), Ariadne Labs (E R K Macarayan PhD), Harvard University, Boston, MA, USA; Africa Health Research Institute, Mtubatuba, South Africa (Prof T Bärnighausen MD): Institute of Public Health, Heidelberg University, Heidelberg, Germany (Prof T Bärnighausen MD, S Mohammed PhD); Department of Occupational and Environmental Medicine, Sahlgrenska Academy, University of Gothenburg, Gothenburg, Sweden (Prof L Barregard MD); Department of Industrial Engineering, School of Engineering, Pontificia Universidad Javeriana, Bogota, Colombia (L H Barrero ScD); Stanford University, Stanford, CA, USA (S Basu PhD); Doctor Evidence, Santa Monica, CA, USA (B Battista MA, M S Fazeli MD); College of Medicine, Charles R Drew University of Medicine and Science, Los Angeles, CA, USA (Prof S Bazargan-Hejazi PhD); David Geffen

School of Medicine, University of California at Los Angeles, Los Angeles, CA, USA (Prof S Bazargan-Hejazi PhD); Oxford University, Ho Chi Minh City, Vietnam (J Beardsley MBCHB); College of Public Health and Tropical Medicine, Jazan, Saudi Arabia (N Bedi MD); IRCCS - Istituto di Ricerche Farmacologiche Mario Negri, Milan, Italy (E Beghi MD, G Giussani BiolD); University Hospital and Medical School of Dijon, University of Burgundy, Dijon, France (Prof Y Béjot PhD); Mizan Tepi University, Mizan Aman, Ethiopia (B B Bekele PhD); Yale University, New Haven, CT, USA (Prof M L Bell PhD); Center for Clinical and Epidemiological Research Center, Hospital Universitario (A C Goulart PhD), Internal Medicine Department (Prof I S Santos PhD), University of São Paulo, São Paulo, Brazil (I M Bensenor PhD, Prof P A Lotufo DrPh); College of Health Sciences (A Berhane PhD), Public Health Department, College of Health (K B Mruts MPH), Debre Berhan University, Debre Berhan, Ethiopia; University Medical Center Groningen (D F Berhe MS), Department of Psychiatry, University Medical Center Groningen (Prof H W Hoek MD), University of Groningen, Groningen, Netherlands (J F M van Boven PhD); Division of Health and Social Care Research (Prof C D Wolfe MD), King's College London, London, UK (E Bernabé PhD, Prof R J Hay DM); Carol Davila University of Medicine and Pharmacy, Bucharest, Romania (Prof M Beuran PhD, D V Davitoiu PhD, S Hostiuc PhD, I Negoi PhD, R I Negoi PhD); Emergency Hospital of Bucharest, Bucharest, Romania (Prof M Beuran PhD, I Negoi PhD); College of Health and Medical Sciences (A S Beyene MPH), Haramaya University, Harar, Ethiopia (L N B Bulto MS, A Geleto MPH, M D Gishu MS, D E Negasa MS); Queen Elizabeth Hospital Birmingham, Birmingham, UK (N Bhala DPhil); University of Otago Medical School, Wellington, New Zealand (N Bhala DPhil); Postgraduate Institute of Medical Education and Research, Chandigarh, India (A Bhansali DM); Department of Infectious Disease Epidemiology (S Bhatt DPhil, T Fürst PhD), Department of Primary Care & Public Health (Prof A Majeed MD), Division of Brain Sciences (Prof T J Steiner PhD), Imperial College London, London, UK (M Car PhD, Prof S Rawaf MD, S Saxena MD); Centre of Excellence in Women and Child Health, Aga Khan University, Karachi, Pakistan (Z A Bhutta PhD); Independent Public Health Consultants, Addis Ababa, Ethiopia (S Biadgilign MPH); IRCCS - Istituto di Ricerche Farmacologiche Mario Negri, Bergamo, Italy (B Bikboy MD, N Perico MD, Prof G Remuzzi MD); Department of Public Health (D J Boneya MPH), Debre Markos University, Debre Markos, Ethiopia (H M Bizuayehu MPH, G M Kassa MS, C T Leshargie MPH, T Y Tiruye MPH); Transport and Road Safety (TARS) Research (S Boufous PhD), National Drug and Alcohol Research Centre (Prof L Degenhardt PhD), Brien Holden Vision Institute and School of Optometry and Vision Science (Prof S Resnikoff MD), University of New South Wales, Kensington, NSW, Australia (Prof P B Mitchell MD); Vision & Eye Research Unit, Anglia Ruskin University, Cambridge, UK (Prof R R A Bourne MD); Faculty of Health Sciences and Social Work, Department of Public Health, Faculty of Medicine, Comenius University, Bratislava, Slovakia (A Brazinova MD); University of Leicester, Leicester, UK (Prof T S Brugha MD); Monash Department of Clinical Epidemiology, Cabrini Institute, Melbourne, VIC, Australia (Prof R Buchbinder PhD); Al Shifa Trust Eye Hospital, Rawalpindi, Pakistan (Z A Butt PhD); Ministry of Health of the Republic of Croatia, Zagreb, Croatia (M Car PhD); Department of Biostatistics and Epidemiology, University of Oklahoma Health Sciences Center, Oklahoma City, OK, USA (H Carabin PhD); Telethon Kids Institute, Princess Margaret Hospital for Children, The University of Western Australia, Subiaco, WA, Australia (Prof J R Carapetis PhD); Metropolitan Autonomous University, Mexico City, Mexico (R Cárdenas ScD); University at Albany, Rensselaer, NY, USA (Prof D O Carpenter MD); Faculty of Pharmacy (Prof F Carvalho PhD), i3S - Instituto de Investigação e Inovação em Saúde and INEB - Instituto de Engenharia Biomédica (J das Neves PhD), Faculty of Medicine (J V Santos MD), UCIBIO@ REQUIMTE, Toxicology Group, Faculty of Pharmacy (J P Silva PhD), University of Porto, Porto, Portugal; Stroke Unit, University of Perugia, Perugia, Italy (V Caso MD); Colombian National Health Observatory, Instituto Nacional de Salud, Bogota, Colombia (C A Castañeda-Orjuela MSc); Epidemiology and Public Health Evaluation Group, Public Health Department, Universidad Nacional de Colombia, Bogota, Colombia (C A Castañeda-Orjuela MSc); Department of Medicine, University of Valencia, INCLIVA Health Research Institute and CIBERSAM, Valencia, Spain (F Catalá-López PhD,

Prof R Tabarés-Seisdedos PhD); Clinical Epidemiology Program, Ottawa Hospital Research Institute, Ottawa, ON, Canada (F Catalá-López PhD); National Health Research Institutes, Zgunan Town, Taiwan (H Chang DrPH); National Yang-Ming University, Taipei, Taiwan (H Chang DrPH); School of Nursing, College of Medicine, National Taiwan University, Taipei, Taiwan (Prof J Chang PhD); The Park Centre for Mental Health (Prof J J McGrath PhD), Queensland Centre for Mental Health Research, Brisbane, QLD, Australia (F J Charlson PhD, H E Erskine PhD, A J Ferrari PhD, D Santomauro PhD, Prof H A Whiteford PhD); Michigan State University, East Lansing, MI, USA (H Chen PhD); Crowd Watch Africa, Lusaka, Zambia (M Chibalabala BS); National Center for Child Health and Development, Setagaya ku, Japan (C E Chibueze PhD); University of Zambia, Lusaka, Zambia (V H Chisumpa MPhil, C C Mapoma PhD); University of Witwatersrand, Johannesburg, South Africa (V H Chisumpa MPhil); Ministry of Health, Baghdad, Iraq (A A Chitheer MD); Christian Medical College, Vellore, India (Prof D J Christopher MD, Prof S Varughese DM); University of Salerno, Baronissi, Italy (Prof M Cirillo MD); MRC Lifecourse Epidemiology Unit, University of Southampton, Southampton, UK (Prof C Cooper FMedSci); NIHR Biomedical Research Centre, University of Southampton and University Hospital Southampton NHS Foundation Trust, Southampton, UK (Prof C Cooper FMedSci); Research Centre on Public Health (CESP), University of Milan-Bicocca, Monza, Italy (P A Cortesi PhD); VA San Diego (S K Jassal MD), University of California, San Diego, La Jolla, CA, USA (M H Criqui MD, M B Stein MD); Centre for International Health, Dunedin School of Medicine (Prof J A Crump MD), University of Otago, Dunedin, New Zealand (Prof R G Poulton PhD); Flinders University, Adelaide, SA, Australia (Prof A F Dadi MPH, H A Gesesew MPH, Prof K Pesudovs PhD); Centre for Injury Prevention and Safety Promotion, School of Health and Medical Sciences, Orebro University, Orebro, Sweden (Prof K Dalal PhD); Griffith University, Brisbane, QLD, Australia (Prof D De Leo DSc); University of Colorado School of Medicine and the Colorado School of Public Health, Aurora, CO, USA (R P Dellavalle MD); Brighton and Sussex Medical School, Brighton, UK (K Deribe MPH); School of Public Health (K Deribe MPH, A D Hailu MPH), Addis Ababa University, Addis Ababa, Ethiopia (A Z Giref PhD, H A Hareri MS, N A Kassaw MPH, G Temam Shifa MPH); Mount Sinai Beth Israel, New York, NY, USA (Prof D C Des Jarlais PhD); Icahn School of Medicine at Mount Sinai, New York, NY, USA (Prof D C Des Jarlais PhD); Department of Community Medicine, Faculty of Medicine, University of Peradeniya, Peradeniya, Sri Lanka (S D Dharmaratne MD); Undersecretary for Research & Technology, Ministry of Health & Medical Education, Tehran, Iran (S Djalalinia PhD); Institute for Global Health Innovations, Duy Tan University, Da Nang, Vietnam (H P Do MSc, C T Nguyen MSc, Q L Nguyen MD, T H Nguyen MSc, V M Nong MSc); University of Rochester Medical Center, Rochester, NY, USA (E R Dorsey MD); Universidade do Estado de Santa Catarina, Florianópolis, Brazil (Prof K P B dos Santos MA); RMIT University, Bundoora, VIC, Australia (Prof K E Doyle PhD); International Institute for Population Sciences, Mumbai, India (M Dubey MPhil, A Kastor MPhil, P Kumar MPhil, Prof S K Mohanty PhD, B K Panda MPhil, M H U Rahman MPhil, Prof U Ram PhD); Federal University of Rio Grande do Sul, Porto Alegre, Brazil (B B Duncan PhD, C Kieling MD, Prof M I Schmidt MD); University of North Carolina Chapel Hill, NC, USA (B B Duncan PhD); Department of Global Health and Social Medicine, Harvard Medical School, Kigali, Rwanda (Z Z El-Khatib PhD); School of Public Health and Health Sciences Research Center, Sari, Iran (Prof A Enayati PhD); Arba Minch University, Arba Minch, Ethiopia (A Y Endries MPH, G Temam Shifa MPH); The Institute of Social and Economic Studies of Population, Russian Academy of Sciences, Moscow, Russia (Prof S P Ermakov DSc); Federal Research Institute for Health Organization and Informatics, Ministry of Health of the Russian Federation, Moscow, Russia (Prof S P Ermakov DSc); Ministry of Health and Medical Education, Tehran, Iran (B Eshrati PhD); Arak University of Medical Sciences, Arak, Iran (B Eshrati PhD); Multiple Sclerosis Research Center, Tehran, Iran (S Eskandarieh PhD); Hawassa University, Hawassa, Ethiopia (F B B Fanuel MPH); Wolaita Sodo University, Wolaita Sodo, Ethiopia (F B B Fanuel MPH, F Wadilo MS); DGS Directorate General of Health, Lisboa, Portugal (C S E S Farinha MSc); Universidade Aberta, Lisboa, Portugal

(Prof A Faro PhD); National Institute for Stroke and Applied Neurosciences, Auckland University of Technology, Auckland, New Zealand (V L Feigin PhD); CBQF - Center for Biotechnology and Fine Chemistry - Associate Laboratory, Faculty of Biotechnology, Catholic University of Portugal, Porto, Portugal (J C Fernandes PhD); Wollega University, Nekemte, Ethiopia (T R Feyissa MPH, T Tekelab MS); Kaiser Permanente, Fontana, CA, USA (I Filip MD); School of Public Health, Bielefeld University, Bielefeld, Germany (F Fischer PhD); Fred Hutchinson Cancer Research Center, Seattle, WA, USA (C Fitzmaurice MD); Escola Nacional de Saúde Pública Sergio Arouca (ENSP/Fiocruz), Rio de Janeiro, Brazil (L S Flor MPH); Universidade Federal do Espírito Santo, Vitoria, Brazil (L S Flor MPH); Institute of Gerontology, Academy of Medical Science, Kyiv, Ukraine (N Foigt PhD); James Cook University, Townsville. QLD, Australia (R C Franklin PhD); Department of Epidemiology and Public Health (T Fürst PhD), Swiss Tropical and Public Health Institute, Basel, Switzerland (C K Karema MSc); University of Basel, Basel, Switzerland (T Fürst PhD); Faculdade de Medicina de Ribeirão Preto, Universidade de São Paulo, Ribeirão Preto, Brazil (J M Furtado MD); Manhiça Health Research Center, Manhiça, Mozambique (A L Garcia-Basteiro MSc); Barcelona Institute for Global Health, Barcelona, Spain (A L Garcia-Basteiro MSc); The Task Force for Global Health, Decatur, GA, USA (T Gebre PhD); University of Newcastle, Newcastle, NSW, Australia (A Geleto MPH, T Tekelab MS); Madda Walabu University, Bale Goba, Ethiopia (B L Gemechu MPH); The Peter Doherty Institute for Infection and Immunity, The University of Melbourne & The Royal Melbourne Hospital, Melbourne, VIC, Australia (K B Gibney MBBS); Warwick Medical School, University of Birmingham, Birmingham, UK (Prof P S Gill DM); Howard University, Washington, DC, USA (R F Gillum MD); College of Medicine, University of Hail, Hail, Saudi Arabia (I A Ginawi MD); Kersa Health and Demographic Surveillance System, Harar, Ethiopia (M D Gishu MS); University of Massachusetts Boston, Boston, MA, USA (Prof P N Gona PhD); Instituto de Investigaciones Cientificas y Servicios de Alta Tecnologia INDICASAT-AIP, Cuidad del Saber, Panama (A Goodridge PhD); Department of Health and Social Affairs, Government of the Federated States of Micronesia, Palikir, Federated States of Micronesia (S V Gopalani MPH); Division of Epidemiology, Center for Public Health Sciences, National Cancer Center, Tokyo, Japan (A Goto PhD); Center of Check of Hospital Sirio Libanes, São Paulo, Brazil (A C Goulart PhD); Departments of Microbiology and Epidemiology & Biostatistics, Saint James School of Medicine, The Quarter, Anguilla (Prof H C Gugnani PhD); West Virginia Bureau for Public Health, Charleston, WV, USA (R Gupta MD); Eternal Heart Care Centre and Research Institute, Jaipur, India (R Gupta PhD); Montefiore Medical Center, Bronx, NY, USA (T Gupta MD); Albert Einstein College of Medicine, Bronx, NY, USA (T Gupta MD, Prof H D Hosgood PhD); Department of Anthropology, University of Delhi, Delhi, India (V Gupta PhD); Department of Psychosocial Science (A K Knudsen PhD), Department of Global Public Health and Primary Care (Prof S E Vollset DrPH), University of Bergen, Bergen, Norway (A D Hailu MPH, M C Tollanes PhD); Kilte Awlaelo Health and Demographic Surveillance System, Mekelle, Ethiopia (G B Hailu MSc); Arabian Gulf University, Manama, Bahrain (Prof R R Hamadeh DPhil); Hamdan Bin Mohammed Smart University, Dubai, United Arab Emirates (S Hamidi DrPH); University of New Mexico, Albuquerque, NM, USA (A J Handal PhD); School of Medicine and Pharmacology, University of Western Australia, Perth, WA, Australia (Prof G J Hankey MD); Harry Perkins Institute of Medical Research, Nedlands, WA, Australia (Prof G J Hankey MD); Western Australian Neuroscience Research Institute, Nedlands, WA, Australia (Prof G J Hankey MD); School of Public Health, Sun Yat-sen University, Guangzhou, China (Prof Y Hao PhD); Parc Sanitari Sant Joan de Déu - CIBERSAM, Sant Boi de Llobregat (Barcelona), Spain (J M Haro MD); International Foundation for Dermatology, London, UK (Prof R J Hay DM); Department of Epidemiology, Mailman School of Public Health (Prof H W Hoek MD), Columbia University, New York, NY, USA (Prof V Skirbekk PhD); Epidemiology and Statistics Program, National Institute on Deafness and Other Communication Disorders (H J Hoffman MA), Center for Translation Research and Implementation Science, National Heart, Lung, and Blood Institute (G A Mensah MD), National Institutes of Health, Bethesda, MD, USA; Department of Pulmonology, Yokohama City University Graduate School of Medicine,

(C S E S Farinha MSc); Federal University of Sergipe, Aracaju, Brazil

Yokohama, Japan (N Horita MD); College of Medicine, Baylor University, Houston, TX, USA (P J Hotez PhD); Public Health Division, The Pacific Community, Noumea, New Caledonia (D G Hoy PhD); International Relations Division, Ministry of Health, Nay Pyi Taw, Myanmar (A S Htet MPhil); Department of Epidemiology and Health Statistics, School of Public Health, Central South University, Changsha, China (G Hu PhD); Cambridge Health Alliance, Cambridge, MA, USA (H Huang MD); National Centre for Register-Based Research, Aarhus School of Business and Social Sciences (Prof I I McGrath PhD), Aarhus University, Aarhus, Denmark (K M Iburg PhD); US Centers for Disease Control and Prevention, Pretoria, South Africa (Prof E U Igumbor PhD); School of Public Health, University of the Western Cape, Cape Town, South Africa (Prof E U Igumbor PhD); Department of Global and Community Health, George Mason University, Fairfax, VA, USA (K H Jacobsen PhD); Faculty of Medical Sciences, University of Kragujevac, Kragujevac, Serbia (Prof M B Jakovljevic PhD); University of Aberdeen, Aberdeen, UK (M Javanbakht PhD); Department of Surgery, Virginia Commonwealth University, Richmond, VA, USA (S P Jayaraman MD); Centre for Chronic Disease Control, New Delhi, India (P Jeemon PhD, D Prabhakaran DM); The George Institute for Global Health, New Delhi, India (Prof V Jha DM); Tianjin Centers for Disease Control and Prevention, Tianjin, China (G Jiang MD); International Center for Research on Women, New Delhi, India (D John MPH); Department of Ophthalmology, Medical Faculty Mannheim, Ruprecht-Karls-University Heidelberg, Mannheim, Germany (Prof J B Jonas MD); Institute of Family Medicine and Public Health, University of Tartu, Tartu, Estonia (M Jürisson MD); University College Cork, Cork, Ireland (Z Kabir PhD); London School of Economics and Political Science, London, UK (R Kadel MPH); CSIR - Indian Institute of Toxicology Research, Lucknow, India (R Kamal MSc); Department of Pulmonary Medicine, Zhongshan Hospital (J She MD), Fudan University, Shanghai, China (H Kan MD); University of Balamand, Beirut, Lebanon (N E Karam MD); Epidemiological and Statistical Methods Research Group, Helmholtz Centre for Infection Research, Braunschweig, Germany (A Karch MD); Hannover-Braunschweig Site, German Center for Infection Research, Braunschweig, Germany (A Karch MD); Quality and Equity Health Care, Kigali, Rwanda (C K Karema MSc); Department of Anesthesiology & Pain Medicine, Seattle Children's Hospital, Seattle, WA, USA (N J Kassebaum MD); MRC/CSO Social & Public Health Sciences Unit, University of Glasgow, Glasgow, UK (S V Katikireddi PhD); Oklahoma State University, Tulsa, OK, USA (A Kaul MD); School of Public Health, University of Tokyo, Tokyo, Japan (Prof N Kawakami MD); Institute of Tropical and Infectious Diseases, Nairobi, Kenya (P N Keiyoro PhD); School of Continuing and Distance Education, Nairobi, Kenva (P N Keivoro PhD): UKZN Gastrointestinal Cancer Research Centre (Prof B Sartorius PhD), South African Medical Research Council, Cape Town, South Africa (A P Kengne PhD); Department of Psychiatry (Prof D J Stein PhD), University of Cape Town, Cape Town, South Africa (A P Kengne PhD, J J N Noubiap MD); Assuta Hospitals, Assuta Hashalom, Tel Aviv, Israel (Prof A Keren MD); Department of Community Medicine, Public Health and Family Medicine, Jordan University of Science and Technology, Irbid, Jordan (Prof Y S Khader ScD); Health Services Academy, Islamabad, Pakistan (E A Khan MD); Department of Health Policy and Management, Seoul National University College of Medicine, Seoul, South Korea (Prof Y Khang MD); Institute of Health Policy and Management, Seoul National University Medical Center, Seoul, South Korea (Prof Y Khang MD); Iranian Ministry of Health and Medical Education, Tehran, Iran (A Khosravi PhD); Department of Nutrition and Health Science, Ball State University, Muncie, IN, USA (J Khubchandani PhD); Hospital de Clinicas de Porto Alegre, Porto Alegre, Brazil (C Kieling MD); Department of Health Sciences, Northeastern University, Boston, MA, USA (Prof D Kim DrPH): School of Medicine. Xiamen University Malaysia Campus, Sepang, Malaysia (Y J Kim PhD); Simmons College, Boston, MA, USA (R W Kimokoti MD); Centre for Research and Action in Public Health, University of Canberra, Canberra, ACT, Australia (Y Kinfu PhD); Oslo University, Oslo, Norway (Prof A Kisa PhD); Institute of Public Health, Faculty of Health Sciences (R Topor-Madry PhD), Jagiellonian University Medical College, Krakow, Poland (K A Kissimova-Skarbek PhD); Clinicum (Prof M Kivimaki PhD), Finnish Institute of Occupational Health, Work Organizations, Work Disability Program, Department of Public Health (R Shiri PhD), Faculty of

Center for Disease Burden (A K Knudsen PhD, Prof S E Vollset DrPH). Norwegian Institute of Public Health, Oslo, Norway (Prof V Skirbekk PhD); Department of Preventive Cardiology, National Cerebral and Cardiovascular Center, Suita, Japan (Y Kokubo PhD); Division of Cardiology, Brown University, Providence, RI, USA (D Kolte MD); University of British Columbia, Vancouver, BC, Canada (J A Kopec PhD, F Pourmalek PhD); Center for Community Empowerment, Health Policy and Humanities, National Institute of Health Research & Development, Jakarta, Indonesia (S Kosen MD); Sher-i-Kashmir Institute of Medical Sciences, Srinagar, India (Prof P A Koul MD); Research and Development Unit, Parc Sanitari Sant Joan de Deu (CIBERSAM), Barcelona, Spain (A Koyanagi MD); Research Center of Neurology, Moscow, Russia (M Kravchenko PhD); Oregon Health and Science University, Portland, OR, USA (S Krishnaswami MD); Department of Social and Preventive Medicine, School of Public Health, and Department of Demography and Public Health Research Institute, University of Montreal, Montreal, QC, Canada (Prof B Kuate Defo PhD); Institute of Public Health, Hacettepe University, Ankara, Turkey (B Kucuk Bicer PhD); National Health Systems Resource Centre, New Delhi, India (S Kumar MD); Ministry of Public Health and Fight Against AIDS, Mukaza, Burundi (N Lambert MD); National Cancer Institute, Rockville, MD, USA (Q Lan PhD); Department of Medical Sciences, Uppsala University, Uppsala, Sweden (Prof A Larsson PhD); Servicio de Neurologia, Clinica Alemana, Universidad del Desarrollo, Santiago, Chile (P M Lavados MD); College of Optometry, Nova Southeastern University, Fort Lauderdale, FL, USA (J L Leasher OD); Department of Preventive Medicine, College of Medicine (S Yoon PhD), Korea University, Seoul, South Korea (Prof J Lee PhD); Hong Kong Polytechnic University, Hong Kong, China (P H Lee PhD); State University of New York, Albany, Rensselaer, NY, USA (R Leung PhD); Tuscany Regional Centre for Occupational Injuries and Diseases, Florence, Italy (M Levi PhD); Department of Data Management, Peking University Clinical Research Institute, Beijing, China (Y Li PhD); National Center for Chronic and Noncommunicable Disease Control and Prevention (Y Li PhD, S Liu PhD, P Ye MPH, Prof M Zhou PhD), Chinese Center for Disease Control and Prevention, Beijing, China (Prof X Liang MD); San Francisco VA Medical Center, San Francisco, CA, USA (Y Li PhD); Samara University, Samara, Ethiopia (M L Liben MPH); University of Haifa, Haifa, Israel (Prof S Linn MD); Emory University, Atlanta, GA, USA (Prof Y Liu PhD, Prof M R Phillips MD); University of Bari, Bari, Italy (Prof G Logroscino PhD); Division of Intramural Research, National Institute of Environmental Health Sciences (S J London MD), National Institutes of Health, Research Triangle Park, NC, USA; University of Bristol, Bristol, UK (K J Looker PhD); Institute of Nutrition, Friedrich Schiller University Jena, Jena, Germany (Prof S Lorkowski PhD); Competence Cluster for Nutrition and Cardiovascular Health (nutriCARD) Halle-Jena-Leipzig, Jena, Germany (Prof S Lorkowski PhD); Institute of Social and Preventive Medicine, University of Bern, Bern, Switzerland (Prof N Low MD); Ateneo de Manila University, Manila, Philippines (E R K Macarayan PhD); Mansoura Faculty of Medicine, Mansoura, Egypt (H Magdy Abd El Razek MBBCH); Aswan University Hospital, Aswan Faculty of Medicine, Aswan, Egypt (M Magdy Abd El Razek MBBCH); Erasmus University Rotterdam, Rotterdam, Netherlands (M Mahdavi PhD); Faculty of Health Sciences and Social Work, Department of Public Health, Trnava University, Trnava, Slovakia (M Majdan PhD); National Institute of Health Research, Tehran, Iran (Prof R Majdzadeh PhD); Universidade Federal de Minas Gerais, Belo Horizonte, Brazil (Prof D C Malta PhD); The University of Queensland, Brisbane, QLD, Australia (Prof A A Mamun PhD); University of Milano Bicocca, Monza, Italy (Prof L G Mantovani DSc); Hospital Universitario Doctor Peset, Valencia, Spain (J Martinez-Raga PhD, M Tortajada PhD); CEU Cardinal Herrera University, Moncada, Spain (J Martinez-Raga PhD); Federal Institute of Education, Science and Technology of Ceará, Caucaia, Brazil (F R Martins-Melo PhD); Synlab Academy, Mannheim, Germany (Prof W März MD): Clinical Institute of Medical and Chemical Laboratory Diagnostics, Medical University of Graz, Graz, Austria (Prof W März MD); Key State Laboratory of Molecular Developmental Biology, Institute of Genetics and Developmental Biology, Chinese Academy of Sciences, Beijing, China (M Mazidi PhD); University Hospitals Bristol NHS Foundation Trust, Bristol, UK (C McAlinden PhD); Public Health Wales,

Medicine, University of Helsinki, Helsinki, Finland (T J Meretoja PhD);

Swansea, UK (C McAlinden PhD); London School of Hygiene and Tropical Medicine, London, UK (Prof M McKee DSc, Prof G V S Murthy MD, Prof N Pearce PhD); Ipas Nepal, Kathmandu, Nepal (S Mehata PhD); Janakpuri Superspecialty Hospital, New Delhi, India (Prof M M Mehndiratta DM); Wollo University, Dessie, Ethiopia (T C Mekonnen MPH); University of West Florida, Pensacola, FL, USA (P Memiah PhD); Saudi Ministry of Health, Riyadh, Saudi Arabia (Prof Z A Memish MD); College of Medicine, Alfaisal University, Riyadh, Saudi Arabia (Prof Z A Memish MD); United Nations Population Fund, Lima, Peru (W Mendoza MD); Department of Neurology (A Meretoja PhD), Comprehensive Cancer Center, Breast Surgery Unit (T J Meretoja PhD), Helsinki University Hospital, Helsinki, Finland; Friedman School of Nutrition Science and Policy (R Micha PhD), Tufts University, Boston, MA, USA (P Shi PhD); Pacific Institute for Research & Evaluation, Calverton, MD, USA (T R Miller PhD); Centre for Population Health, Curtin University, Perth, WA, Australia (T R Miller PhD); University of Ottawa, Ottawa, ON, Canada (E J Mills PhD); Hunger Action Los Angeles, Los Angeles, CA, USA (M Mirarefin MPH); Kyrgyz State Medical Academy, Bishkek, Kyrgyzstan (Prof E M Mirrakhimov PhD); National Center of Cardiology and Internal Disease, Bishkek, Kyrgyzstan (Prof E M Mirrakhimov PhD); Nepal Development Society, Chitwan, Nepal (S R Mishra MPH); University of Salahaddin, Erbil, Iraq (K A Mohammad PhD); ISHIK University, Erbil, Iraq (K A Mohammad PhD); Neuroscience Research Center, Baqiyatallah University of Medical Sciences, Tehran, Iran (A Mohammadi PhD); Health Systems and Policy Research Unit (S Mohammed PhD), Ahmadu Bello University, Zaria, Nigeria (M B Sufiyan MBA); Institute for Maternal and Child Health, IRCCS "Burlo Garofolo", Trieste, Italy (L Monasta DSc, M Montico MSc, L Ronfani PhD); Department of Community Medicine (A Tehrani-Banihashemi PhD), Preventive Medicine and Public Health Research Center, Gastrointestinal and Liver Disease Research Center (GILDRC) (M Moradi-Lakeh MD), Preventive Medicine and Public Health Research Center (A Tehrani-Banihashemi PhD), Iran University of Medical Sciences, Tehran, Iran (M Yaghoubi MSc); Lancaster Medical School, Lancaster University, Lancaster, UK (P Moraga PhD); National Center for Child Health and Development, Setagaya, Japan (R Mori PhD); Competence Center Mortality-Follow-Up of the German National Cohort (A Werdecker PhD), Federal Institute for Population Research, Wiesbaden, Germany (Prof U O Mueller PhD, R Westerman PhD); West Herts Hospitals NHS Trust, Watford, United Kingdom (M E Murdoch MD); School of Medical Sciences, University of Science Malaysia, Kubang Kerian, Malaysia (K I Musa MD); Graduate School of Public Health, University of Pittsburgh, Pittsburgh, PA, USA (Prof J B Nachega PhD); Johns Hopkins Bloomberg School of Public Health, Baltimore, MD, USA (Prof J B Nachega PhD); Ulm University, Ulm, Germany (Prof G Nagel PhD); International Centre for Diarrhoeal Disease Research, Bangladesh (icddr,b), Dhaka, Bangladesh (A Naheed PhD, S M Shariful Islam PhD); Public Health Medicine, School of Nursing and Public Health (Prof B Sartorius PhD), Discipline of Public Health Medicine, School of Nursing and Public Health (B Yakob PhD), University of KwaZulu-Natal, Durban, South Africa (Prof K S Naidoo PhD, E A Zegeye MS); Azienda Ospedaliera Papa Giovanni XXIII, Bergamo, Italy (Prof L Naldi MD); Suraj Eye Institute, Nagpur, India (V Nangia MD); Madras Medical College, Chennai, India, India (Prof G Natarajan DM); KEMRI Wellcome Trust, Kilifi, Kenya (Prof C R Newton MD): University of Nairobi, Nairobi, Kenya (J W Ngunjiri PhD); Department of Public Health, Semarang State University, Semarang City, Indonesia (D N A Ningrum MPH); Graduate Institute of Biomedical Informatics, College of Medical Science and Technology, Taipei Medical University, Taipei City, Taiwan (D N A Ningrum MPH); Population Health Strategic Research Centre, School of Health and Social Development (S Nolte PhD), Deakin University, Burwood, VIC, Australia (Prof M A Stokes PhD); Medical Diagnostic Centre, Yaounde, Cameroon (J J N Noubiap MD); National University of Ireland Galway, Galway, Ireland (M J O'Donnell PhD); Centre for Health Research (F A Ogbo MPH), Western Sydney University, Penrith, NSW, Australia (Prof A M N Renzaho PhD); Department of Preventive Medicine, School of Medicine, Kyung Hee University, Seoul, South Korea (Prof I Oh PhD); Society for Family Health, Abuja, Nigeria (A Okoro MPH); Human Sciences Research Council (HSRC), South Africa and University of KwaZulu-Natal, Durban, South Africa (O Oladimeji MS); Department of

Psychiatry, College of Medicine, University of Lagos, Lagos, Nigeria (A T Olagunju MS); Department of Psychiatry, Lagos University Teaching Hospital, Lagos, Nigeria (AT Olagunju MS); McMaster University, Hamilton, ON, Canada (T O Olagunju MD); Department of Clinical Neurological Sciences (L A Sposato MD), Western University, London, ON, Canada (T O Olagunju MD); Center for Healthy Start Initiative, Lagos, Nigeria (B O Olusanya PhD, J O Olusanya MBA); Lira District Local Government, Lira Municipal Council, Uganda (J N Opio MPH); University of Arizona, Tucson, AZ, USA (Prof E Oren PhD); IIS-Fundacion Jimenez Diaz-UAM, Madrid, Spain (Prof A Ortiz PhD); YBank, Cambridge, MA, USA (M Osman MD); Department of Medicine, Ibadan, Nigeria (M O Owolabi DrMed); Blossom Specialist Medical Center, Ibadan, Nigeria (M O Owolabi DrMed); JSS Medical College, JSS University, Mysore, India (Prof M PA DNB); Institute of Health and Biomedical Innovation, Queensland University of Technology, Brisbane, QLD, Australia (R E Pacella PhD); Bucharest University of Economic Studies, Bucharest, Romania (A Pana MPH); Charité University Medicine Berlin, Berlin, Germany (C Papachristou PhD); Department of Medical Humanities and Social Medicine, College of Medicine, Kosin University, Busan, South Korea (E Park PhD); Alcohol, Tobacco & Other Drug Research Unit (Prof C D Parry PhD), South African Medical Research Council, Cape Town, South Africa (A P Kengne PhD); Department of Community Health Sciences (Prof S B Patten PhD), University of Calgary, Calgary, AB, Canada (Prof M Tonelli MD); REQUIMTE/LAQV, Laboratório de Farmacognosia, Departamento de Química, Faculdade de Farmácia, Universidade do Porto, Porto, Portugal (Prof D M Pereira PhD); Health Metrics Unit, University of Gothenburg, Gothenburg, Sweden (Prof M Petzold PhD); University of the Witwatersrand, Johannesburg, South Africa (Prof M Petzold PhD); Shanghai Jiao Tong University School of Medicine, Shanghai, China (Prof M R Phillips MD); Durban University of Technology, Durban, South Africa (J D Pillay PhD); Exposure Assessment and Environmental Health Indicators, German Environment Agency, Berlin, Germany (D Plass DrPH); Sanjay Gandhi Post Graduate Institute of Medical Sciences, Lucknow, India (Prof N Prasad DM); The Fred Hollows Foundation, Sydney, NSW, Australia (N M Prasad DO); Centre for Eye Research Australia, Melbourne, VIC, Australia (N M Prasad DO); Non-Communicable Diseases Research Center, Alborz University of Medical Sciences, Karaj, Iran (M Qorbani PhD); University of Ghana, Accra, Ghana (R Quansah PhD); Noguchi Memorial Institute of Medical Research, Accra, Ghana (R Quansah PhD); A T Still University, Kirksville, MO, USA (A Radfar MD): Contech International Health Consultants, Lahore, Pakistan (A Rafay MS); Contech School of Public Health, Lahore, Pakistan (A Rafay MS); Research and Evaluation Division, BRAC, Dhaka, Bangladesh (M Rahman PhD); Society for Health and Demographic Surveillance, Suri, India (R K Rai MPH); ERAWEB Program, University for Health Sciences, Medical Informatics and Technology, Hall in Tirol, Austria (S Rajsic MD); Department of Preventive Medicine, Wonju College of Medicine, Yonsei University, Wonju, South Korea (C L Ranabhat PhD); Health Science Foundation and Study Center, Kathmandu, Nepal (C L Ranabhat PhD); Diabetes Research Society, Hyderabad, India (Prof P V Rao MD); Diabetes Research Center, Hyderabad, India (Prof P V Rao MD); Azienda Socio-Sanitaria Territoriale, Papa Giovanni XXIII, Bergamo, Italy (Prof G Remuzzi MD); Department of Biomedical and Clinical Sciences "L Sacco", University of Milan, Milan, Italy (Prof G Remuzzi MD): Research Center for Environmental Determinants of Health, School of Public Health, Kermanshah University of Medical Sciences, Kermanshah, Iran (S Rezaei PhD); Hospital das Clínicas da Universidade Federal de Minas Gerais, Belo Horizonte, Brazil (Prof A L Ribeiro MD); Golestan Research Center of Gastroenterology and Hepatology, Golestan University of Medical Sciences, Gorgan, Iran (G Roshandel PhD); Universidad Tecnica del Norte, Ibarra, Ecuador (E Rubagotti PhD); Muhimbili University of Health and Allied Sciences, Dar es Salaam, Tanzania (G M Ruhago PhD, B F Sunguya PhD); Managerial Epidemiology Research Center, Department of Public Health, School of Nursing and Midwifery, Maragheh University of Medical Sciences, Maragheh, Iran (S Safiri PhD); Universiti Kebangsaan Malaysia Medical Centre, Kuala Lumpur, Malaysia (R Sahathevan PhD); Ballarat Health Service, Ballarat, VIC, Australia (R Sahathevan PhD); Chest Research Foundation, Pune, India (S S Salvi MD); Faculty of Science, Ain Shams University, Cairo, Egypt (A M Samy PhD); J Edwards School of Medicine, Marshall University, Huntington, WV, USA (J R Sanabria MD,

M Sawhney PhD); Case Western Reserve University, Cleveland, OH, USA (LR Sanabria MD): Department of Community Medicine, Information and Health Decision Sciences, Center for Health Technology and Services Research - CINTESIS, Porto, Portugal (J V Santos MD); Centre of Advanced Study in Psychology, Utkal University, Bhubaneswar, India (M Satpathy PhD); Federal University of Santa Catarina, Florianópolis, Brazil (I J C Schneider PhD); Division of Clinical Epidemiology and Ageing Research, German Cancer Research Center, Heidelberg, Germany (B Schöttker MPH): Institute of Health Care and Social Sciences, FOM University, Essen, Germany (B Schöttker MPH); University of Alabama at Birmingham, Birmingham, AL, USA (D C Schwebel PhD, J A Singh MD); Charité Berlin, Berlin, Germany (F Schwendicke PhD); Department of Public Health, An-Najah University, Nablus, Palestine (A Shaheen PhD); Independent Consultant, Karachi, Pakistan (M A Shaikh MD); The George Institute for Global Health, Sydney, NSW, Australia (S M Shariful Islam PhD); Ministry of Health, Thimphu, Bhutan (J Sharma MPH); Indian Institute of Technology Ropar, Rupnagar, India (R Sharma MA); National Institute of Infectious Diseases, Tokyo, Japan (M Shigematsu PhD); Sandia National Laboratories, Albuquerque, NM, USA (M Shigematsu PhD); Tachikawa Hospital, Tokyo, Japan (Y Shinohara PhD); Washington State University, Spokane, WA, USA (K Shishani PhD); Harvard Medical School, Boston, MA, USA (M Osman MD, M G Shrime MD); American University of Beirut, Beirut, Lebanon (Prof A M Sibai PhD); Reykjavik University, Reykjavik, Iceland (I D Sigfusdottir PhD); Federal University of Santa Catarina, Florianopolis, Brazil (D A S Silva PhD); Brasília University, Brasília, Brazil (D G A Silveira MD); Max Hospital, Ghaziabad, India (Prof N P Singh MD); School of Preventive Oncology, Patna, India (D N Sinha PhD); WHO FCTC Global Knowledge Hub on Smokeless Tobacco, National Institute of Cancer Prevention, Noida, India (D N Sinha PhD); Hywel Dda University Health Board, Carmarthen, UK (E Skiadaresi MD); Bristol Eye Hospital, Bristol, UK (E Skiadaresi MD); King Khalid University Hospital, Riyadh, Saudi Arabia (B H A Sobaih MD); University of Yaoundé, Yaoundé, Cameroon (Prof E Sobngwi PhD); Yaoundé Central Hospital, Yaoundé, Cameroon (Prof E Sobngwi PhD); National School of Public Health/Oswaldo Cruz Foundation, Rio de Janeiro, Brazil (Prof T C M Sousa MPH); Department of Community Medicine, International Medical University, Kuala Lumpur, Malaysia (CT Sreeramareddy MD); Attikon University Hospital, Athens, Greece (V Stathopoulou PhD); University of East Anglia, Norwich, UK (Prof N Steel PhD); Public Health England, London, UK (Prof N Steel PhD); South African Medical Research Council Unit on Anxiety & Stress Disorders, Cape Town, South Africa (Prof D J Stein PhD); Department of Neuroscience, Norwegian University of Science and Technology, Trondheim, Norway (Prof T J Steiner PhD, Prof L J Stovner PhD); Department of Dermatology, University Hospital Muenster, Muenster, Germany (S Steinke DrMed); Norwegian Advisory Unit on Headache, St Olavs Hospital, Trondheim, Norway (Prof L J Stovner PhD); Ministry of Health, Kingdom of Saudi Arabia, Riyadh, Saudi Arabia (R Suliankatchi Abdulkader MD); Indian Council of Medical Research, New Delhi, India (S Swaminathan MD); Departments of Criminology, Law & Society, Sociology, and Public Health, University of California, Irvine, Irvine, CA, USA (Prof B L Sykes PhD); WSH Institute, Ministry of Manpower, Singapore, Singapore (J S Takala DSc); Tampere University of Technology, Tampere, Finland (J S Takala DSc); New York Medical Center, Valhalla, NY, USA (M Tavakkoli MD); Instituto Superior de Ciências da Saúde Egas Moniz, Almada, Portugal (Prof N Taveira PhD); Faculty of Pharmacy, Universidade de Lisboa, Lisboa, Portugal (Prof N Taveira PhD); Department of Anesthesiology, University of Virginia, Charlottesville, VA, USA (A S Terkawi MD); Department of Anesthesiology, King Fahad Medical City, Riyadh, Saudi Arabia (A S Terkawi MD); Outcomes Research Consortium (A S Terkawi MD), Cleveland Clinic, Cleveland, OH, USA (Prof E M Tuzcu MD); National Center for Child Health and Development, Tokyo, Japan (R Tobe-Gai PhD); National Institute of Public Health, Bergen, Norway (M C Tollanes PhD); Faculty of Health Sciences, Wroclaw Medical University, Wroclaw, Poland (R Topor-Madry PhD); School of Medicine, University of Valencia, Valencia, Spain (M Tortajada PhD); INSERM (French National Institute for Health and Medical Research), Paris, France (M Touvier PhD); Hanoi Medical University, Hanoi, Vietnam (B X Tran PhD); Department of Neurology, Rigshospitalet, University of Copenhagen, Copenhagen,

Denmark (T Truelsen DMSc); Parc Sanitari Sant Joan de Déu, Fundació Sant Joan de Déu, Universitat de Barcelona, CIBERSAM, Barcelona, Spain (S Tyrovolas PhD); Department of Internal Medicine, Federal Teaching Hospital, Abakaliki, Nigeria (K N Ukwaja MD); School of Government, Pontificia Universidad Catolica de Chile, Santiago, Chile (E A Undurraga PhD); Ebonyi State University, Abakaliki, Nigeria (C J Uneke PhD); Warwick Medical School, University of Warwick, Coventry, UK (O A Uthman PhD); University of Nigeria, Nsukka, Enugu Campus, Enugu, Nigeria (Prof B S C Uzochukwu MD); UKK Institute for Health Promotion Research, Tampere, Finland (Prof T Vasankari PhD); National Centre for Disease Control, Delhi, India (S Venkatesh MD); Raffles Neuroscience Centre, Raffles Hospital, Singapore, Singapore (N Venketasubramanian MBBS); Weill Cornell Medical College, New York, NY, USA (R Vidavalur MD); University of Bologna, Bologna, Italy (Prof F S Violante MD); Federal Research Institute for Health Organization and Informatics, Moscow, Russia (S K Vladimirov PhD): National Research University Higher School of Economics, Moscow, Russia (Prof V V Vlassov MD); University of São Paulo Medical School, São Paulo, Brazil (Y Wang PhD); McGill University, Ottawa, ON, Canada (S Weichenthal PhD); Department of Research, Cancer Registry of Norway, Institute of Population-Based Cancer Research, Oslo, Norway (E Weiderpass PhD); Department of Community Medicine, Faculty of Health Sciences, University of Tromsø, The Arctic University of Norway, Tromsø, Norway (E Weiderpass PhD); Genetic Epidemiology Group, Folkhälsan Research Center, Helsinki, Finland (E Weiderpass PhD); Royal Children's Hospital, Melbourne, VIC, Australia (R G Weintraub MBBS); Murdoch Childrens Research Institute, Melbourne, VIC, Australia (R G Weintraub MBBS); German National Cohort Consortium, Heidelberg, Germany (R Westerman PhD); Western Health, Footscray, VIC, Australia (Prof T Wijeratne MD); South African Medical Research Council, Cochrane South Africa, Cape Town, South Africa (Prof C S Wiysonge PhD); National Institute for Health Research Comprehensive Biomedical Research Centre, Guy's & St Thomas' NHS Foundation Trust and King's College London, London, UK (Prof C D Wolfe MD); Royal Cornwall Hospital, Truro, UK (Prof A D Woolf MBBS); Ghent University, Ghent, Belgium (A Workicho MPH); St John's Medical College and Research Institute, Bangalore, India (Prof D Xavier MD); Department of Neurology, Jinling Hospital, Nanjing University School of Medicine, Nanjing, China (Prof G Xu PhD); School of Public Health, University of Saskatchewan, Saskatoon, SK, Canada (M Yaghoubi MSc); Global Health Research Center, Duke Kunshan University, Kunshan, China (Prof L L Yan PhD); Department of Preventive Medicine, Northwestern University, Chicago, IL, USA (Y Yano MD); Social Work and Social Administration Department (Prof P Yip PhD), The Hong Kong Jockey Club Centre for Suicide Research and Prevention (Prof P Yip PhD), University of Hong Kong, Hong Kong, China; Department of Biostatistics, School of Public Health, Kyoto University, Kyoto, Japan (N Yonemoto MPH); The Ohio State University, Columbus, OH, USA (M Yotebieng PhD); School of Public Health, University of Kinshasa, Kinshasa, Democratic Republic of the Congo (M Yotebieng PhD); Jackson State University, Jackson, MS, USA (Prof M Z Younis DrPH); University Hospital of Setif, Setif, Algeria (Prof Z Zaidi DSc); Faculty of Medicine, Mansoura University, Mansoura, Egypt (Prof M E Zaki PhD); Ethiopian Public Health Institute, Addis Ababa, Ethiopia (E A Zegeye MS); University of Texas School of Public Health, Houston, TX, USA (X Zhang MS); MD Anderson Cancer Center, Houston, TX, USA (X Zhang MS); and Red Cross War Memorial Children's Hospital, Cape Town, South Africa (L J Zuhlke PhD).

## Contributors

Please see the appendix for more detailed information about individual authors' contributions to the research, divided into the following categories: managing the estimation process; writing the first draft of the manuscript; providing data or critical feedback on data sources; developing methods or computational machinery; applying analytical methods to produce estimates; providing critical feedback on methods or results; drafting the work or revising it critically for important intellectual content; extracting, cleaning, or cataloging data; designing or coding figures and tables; and managing the overall research enterprise.

#### Declaration of interests

Laith J Abu-Raddad acknowledges the support of Qatar National Research Fund (NPRP 9-040-3-008) who provided the main funding for generating the data provided to the GBD-IHME effort. Johan Ärnlöv reports personal fees from AstraZeneca, outside the submitted work. Anurag Agrawal acknowledges support from the Wellcome Trust DBT India Alliance Senior Fellowship. Ashish Awasthi has received funding from DST, Government of India through INSPIRE Faculty scheme. Scientific work of Dr Aleksandra Barac is part of the Project No. III45005 granted by Ministry of Education, Science and Technological Development of the Republic of Serbia. Till Bärnighausen was supported by the Alexander von Humboldt Foundation through the Alexander von Humboldt Professor award, funded by the Federal Ministry of Education and Research; the Wellcome Trust; the European Commission; the Clinton Health Access Initiative; and from NICHD of NIH (R01-HD084233), NIA of NIH (P01-AG041710), NIAID of NIH (R01-AI124389 and R01-AI112339) as well as FIC of NIH (D43-TW009775). Lars Barregard acknowledges support from Sahlgrenska University Hospital, Gothenburg, Sweden. Shahrzad Bazargan-Hejazi acknowledges that this research was supported by NIH National Center for Advancing Translational Science (NCATS) UCLA CTSI Grant Number UL1TR001881. Yannick Béjot reports personal fees from Daiichi-Sankyo, Pfizer-BMS, MSD, Bayer, and Covidiem, and grants and personal fees from AstraZeneca and Boehringer-Ingelheim, outside the submitted work. Boris Bikbov has received funding from the European Union's Horizon 2020 research and innovation programme under Marie Sklodowska-Curie grant agreement No. 703226. Boris Bikbov acknowledges that work related to this paper has been done on the behalf of the GBD Genitourinary Disease Expert Group supported by the International Society of Nephrology (ISN). Rachelle Buchbinder is funded by an Australian National Health and Medical Research Council (NHMRC) Senior Principal Research Fellowship. Juan-Jesus Carrero acknowledges support from the Stockholm County Council Swedish Heart and Lung Foundation. Cyrus Cooper reports personal fees from Alliance for Better Bone Health, Amgen, Eli Lilly, GSK, Medtronic, Merck, Novartis, Pfizer, Roche, Servier, Takeda, and UCB. José das Neves was supported in his contribution to this work by a Fellowship from Fundação para a Ciência e a Tecnologia, Portugal (SFRH/BPD/92934/2013). Barbora de Courten is supported by National Heart Foundation Future Leader Fellowship (100864). Louisa Degenhardt is supported by an Australian National Health and Medical Research Council Principal Research Fellowship. Kebede Deribe is funded by a Wellcome Trust Intermediate Fellowship in Public Health and Tropical Medicine [grant number 201900]. Mir Sohail Fazeli reports personal fees from Doctor Evidence LLC, outside the submitted work. João Fernandes gratefully acknowledges funding from FCT - Fundação para a Ciência e a Tecnologia (grant number UID/Multi/50016/2013). Katherine B Gibney is supported by an NHMRC Early Career Fellowship. Amador Goodridge acknowledges support from Sistema Nacional de Investigación (SNI) de Panamá, Secretaría Nacional de Ciencia, Tecnología e Innovación (SENACYT). Simon I Hay is funded by grants from the Bill & Melinda Gates Foundation (OPP1106023, OPP1119467, OPP1093011, and OPP1132415). Dr. Shariful Islam received a postdoctoral research fellowship from the George Institute for Global Health and career transition grants from High Blood Pressure Research Foundation of Australia. Mihajlo Jakovljevic acknowledges support from the Ministry of Education Science and Technological Development of the Republic of Serbia financially supported Serbian part of this GBD Project related contribution through Grant OI 175 014. Publication of results was not contingent upon Ministry's approval or censorship. Panniyammakal Jeemon acknowledges support from the Clinical and public health intermediate fellowship from the Wellcome Trust and Department of Biotechnology, India Alliance (2015-2020). Srinivasa Vittal Katikireddi reports grants from Medical Research Council and Chief Scientist Office during the conduct of the study. Dr Christian Kieling has received support from Brazilian governmental research funding agencies Conselho Nacional de Desenvolvimento Científico e Tecnológico (CNPq), Coordenação de Aperfeiçoamento de Pessoal de Nível Superior (CAPES), Fundação de Amparo à Pesquisa do Estado do Rio Grande do Sul (Fapergs), and Hospital de Clínicas de Porto Alegre (FIPE/HCPA). Ai Koyanagi's work was supported by the Miguel Servet contract financed by the CP13/00150 and PI15/00862 projects, integrated into the National R + D + I and funded by the ISCIII - General Branch Evaluation and Promotion of Health

Research - and the European Regional Development Fund (ERDF-FEDER). Cheru Leshargie would like to thank Debremarkos University for the arrangement of internet service to communicate with GBD organizer and to download the manuscript and send the comment. Stephanie J London is supported by the Intramural Research Program of the NIH, National Institute of Environmental Health Sciences, Katherine I Looker thanks the National Institute for Health Research Health Protection Research Unit (NIHR HPRU) in Evaluation of Interventions at the University of Bristol, in partnership with Public Health England (PHE), for research support; she received separate funding from the World Health Organization and Sexual Health 24 during the course of this study. These funders had no role in the writing of the manuscript nor the decision to submit it for publication. The views expressed are those of the authors and not necessarily those of the National Health Service, the NIHR, the Department of Health or Public Health England. Azeem Majeed and Imperial College London are grateful for support from the NW London NIHR Collaboration for Leadership in Applied Health Research & Care. Francisco Rogerlândio Martins-Melo acknowledges support from the postdoctoral fellowship - Coordenação de Aperfeiçoamento de Pessoal de Nível Superior (CAPES) (Brazilian public agency); outside the submitted work. Winfried März acknowledges the Ludwigshafen Risk and Cardiovascular Health (LURIC) study, which has been supported by the 7th Framework Program (Project Athero Remo, grant number 201668 and RiskyCAD, project number 305739) of the European Union. Mohsen Mazidi was supported by The World Academy of Sciences studentship of the Chinese Academy of Sciences. John McGrath received John Cade Fellowship APP1056929 from the National Health and Medical Research Council, and Niels Bohr Professorship from the Danish National Research Foundation. Philip Mitchell's research is supported by Australian NHMRC Program Grant number 1037196. Karzan Mohammad would like to acknowledge Salahaddin University, Iraq, which awarded him the best research and best researcher award due to his contribution to the GBD studies. Ulrich Mueller gratefully acknowledges funding by the German National Cohort (BMBF grant # 01ER1511D). Olanrewaju Oladimeji is a Senior Research Specialist at the Human Sciences Research Council (HSRC), South Africa and Doctoral Candidate at the University of KwaZulu-Natal (UKZN), South Africa. We appreciate the institutional support for him to use the existing organisational research facilities at HSRC and UKZN. Alberto Ortiz was supported by Intensificacion ISCIII and RETIC REDINREN FEDER funds. Charles Parry acknowledges support from the South African Medical Research Council. Norberto Perico acknowledges that work related to this paper has been done on the behalf of the GBD Genitourinary Disease Expert Group supported by the International Society of Nephrology (ISN). Konrad Pesudovs acknowledges support from Flinders University. Kazem Rahimi is funded by a NIHR Career Development Fellowship and is supported by a National Institute for Health Research (NIHR) Biomedical Research Centre (BRC) and the Oxford Martin School. Giuseppe Remuzzi acknowledges that the work related to this paper has been done on behalf of the GBD Genitourinary Disease Expert Group supported by the International Society of Nephrology (ISN). Mark Shrime acknowledges support from GE Safe Surgery 2020 Project; Damon Runyon Cancer Research Foundation. Jasvinder Singh received consultancy fees from Savient, Takeda, Regeneron, Merz, Iroko, Bioiberica, Crealta/Horizon, Allergan, UBM LLC, WebMD, and the American College of Rheumatology, and grants from Takeda and Savient; he serves as the principal investigator for an investigator-initiated study funded by Horizon pharmaceuticals through a grant to DINORA, Inc, a 501c3 entity, and is on the steering committee of OMERACT, an international organisation that develops measures for clinical trials and receives arms length funding from 36 pharmaceutical companies. Jeffrey Stanaway reports grants from Merck outside the submitted work. Rafael Tabarés-Seisdedos was supported in part by grant PROMETEOII/2015/021 from Generalitat Valenciana and the national grands PI14/00894 and PIE14/00031 from ISCIII-FEDER. Amanda G Thrift received fellowship funding from the National Health & Medical Research Council (NHMRC; 1042600). Stefano Tyrovola's work was supported by the Foundation for Education and European Culture (IPEP), the Sara Borrell postdoctoral programme (reference no. CD15/00019 from the Instituto de Salud Carlos III (ISCIII - Spain) and the Fondos Europeo de Desarrollo Regional (FEDER). Dr Job FM van Boven's work was supported by the University Medical Center Groningen, University of Groningen, The Netherlands. Prof Marcia Weaver received salary support

from the Disease Control Priorities Network (DCPN) funded by the Bill & Melinda Gates Foundation. Ronny Westerman acknowledges efforts on behalf of the German National Cohort funded by the German Ministry of Education and Research. Lijing Yan is partially supported by the National Natural Sciences Foundation of China grants (71233001 and 71490732). No ICMJE Conflicts of Interest. Marcel Yotebieng is partially supported by the NIAID U01AI096299 and the NICHD R01HD087993.

#### Acknowledgments

Research reported in this publication was supported by the Bill & Melinda Gates Foundation, the National Institute on Aging of the National Institutes of Health (award P30AG047845), and the National Institute of Mental Health of the National Institutes of Health (award R01MH110163). The content is solely the responsibility of the authors and does not necessarily represent the official views of the Bill & Melinda Gates Foundation or the National Institutes of Health. The Palestinian Central Bureau of Statistics granted the researchers access to relevant data in accordance with license no. SLN2014-3-170, after subjecting data to processing aiming to preserve the confidentiality of individual data in accordance with the General Statistics Law - 2000. The researchers are solely responsible for the conclusions and inferences drawn upon available data. We thank the Russia Longitudinal Monitoring Survey. RLMS-HSE, conducted by the National Research University Higher School of Economics and ZAO "Demoscope" together with Carolina Population Center, University of North Carolina at Chapel Hill and the Institute of Sociology RAS for making these data available. This study has been realized using the data collected by the Swiss Household Panel (SHP), which is based at the Swiss Centre of Expertise in the Social Sciences FORS. The project is financed by the Swiss National Science Foundation. From the Framingham Heart Study of the National Heart Lung and Blood Institute of the National Institutes of Health and Boston University School of Medicine. This work was supported by the National Heart, Lung and Blood Institute's Framingham Heart Study (Contract No.N01-HC-25195). The HRS (Health and Retirement Study) is sponsored by the National Institute on Aging (grant number NIA U01AG009740) and is conducted by the University of Michigan. This research used data from the National Health Survey 2003 and the National Health Survey 2009-2010. The authors are grateful to the Ministry of Health, Survey copyright owner, allowing them to have the database. All results of the study are those of the author and in no way committed to the Ministry. This research uses data from Add Health, a program project designed by J. Richard Udry, Peter S. Bearman, and Kathleen Mullan Harris, and funded by a grant P01-HD31921 from the Eunice Kennedy Shriver National Institute of Child Health and Human Development, with cooperative funding from 17 other agencies. Special acknowledgment is due Ronald R. Rindfuss and Barbara Entwisle for assistance in the original design. Persons interested in obtaining data files from Add Health should contact Add Health, Carolina Population Center, 123 W. Franklin Street, Chapel Hill, NC 27516-2524 (addhealth@ unc.edu). No direct support was received from grant P01-HD31921 for this analysis. The data reported here have been supplied by the United States Renal Data System (USRDS). The interpretation and reporting of these data are the responsibility of the author(s) and in no way should be seen as an official policy or interpretation of the U.S. government. HBSC is an international study carried out in collaboration with WHO/ EURO. The International Coordinator of the 1997/98, 2001/02, 2005/06 and 2009/10 surveys was Prof. Candace Currie and the Data Bank Manager for the 1997/98 survey was Prof. Bente Wold, whereas for the following survey Prof. Oddrun Samdal was the Databank Manager. A list of principal investigator in each country can be found at http://www. hbsc.org. Data used in the preparation of this article were obtained from the Pooled Resource Open-Access ALS Clinical Trials (PRO-ACT) Database. In 2011, Prize4Life, in collaboration with the Northeast ALS Consortium, and with funding from the ALS Therapy Alliance, formed the Pooled Resource Open-Access ALS Clinical Trials (PRO-ACT) Consortium. The data available in the PRO-ACT Database has been volunteered by PRO-ACT Consortium members. This paper uses data from SHARE Waves 1, 2, 3 (SHARELIFE), 4, 5 and 6 (DOIs: 10.6103/ SHARE.w1.600, 10.6103/SHARE.w2.600, 10.6103/SHARE.w3.600, 10.6103/SHARE.w4.600, 10.6103/SHARE.w5.600, 10.6103/SHARE. w6.600), see Börsch-Supan et al. (2013) for methodological details. (1) The SHARE data collection has been primarily funded by the European

Commission through FP5 (QLK6-CT-2001-00360), FP6 (SHARE-13: RII-CT-2006-062193, COMPARE: CIT5-CT-2005-028857, SHARELIFE: CIT4-CT-2006-028812) and FP7 (SHARE-PREP: N°211909, SHARE-LEAP: N°227822, SHARE M4: N°261982). Additional funding from the German Ministry of Education and Research, the Max Planck Society for the Advancement of Science, the U.S. National Institute on Aging (U01\_AG09740-13S2, P01\_AG005842, P01\_AG08291, P30\_AG12815, R21\_AG025169, Y1-AG-4553-01, IAG\_BSR06-11, OGHA\_04-064, HHSN271201300071C) and from various national funding sources is gratefully acknowledged (see www.share-project.org). This manuscript is based on data collected and shared by the International Vaccine Institute (IVI). This manuscript was not prepared in collaboration with investigators of IVI and does not necessarily reflect the opinions or views of IVI. The data used in this paper come from the 2009-10 Ghana Socioeconomic Panel Study Survey which is a nationally representative survey of over 5,000 households in Ghana. The survey is a joint effort undertaken by the Institute of Statistical, Social and Economic Research (ISSER) at the University of Ghana, and the Economic Growth Centre (EGC) at Yale University. It was funded by the Economic Growth Center. At the same time, ISSER and the EGC are not responsible for the estimations reported by the analyst(s).

#### References

- 1 Nino F. United Nations Sustainable Development Goals. UNDP. http://www.undp.org/content/undp/en/home/sustainabledevelopment-goals.html (accessed March 10, 2017).
- 2 Lim SS, Allen K, Bhutta ZA, et al. Measuring the health-related Sustainable Development Goals in 188 countries: a baseline analysis from the Global Burden of Disease Study 2015. *Lancet* 2016; 388: 1813–50.
- 3 Vos T, Allen C, Arora M, et al. Global, regional, and national incidence, prevalence, and years lived with disability for 310 diseases and injuries, 1990–2015: a systematic analysis for the Global Burden of Disease Study 2015. *Lancet* 2016; 388: 1545–602.
- 4 Kassebaum NJ, Arora M, Barber RM, et al. Global, regional, and national disability-adjusted life-years (DALYs) for 315 diseases and injuries and healthy life expectancy (HALE), 1990–2015: a systematic analysis for the Global Burden of Disease Study 2015. Lancet 2016: 388: 1603–58.
- 5 Kissoon N, Uyeki TM. Sepsis and the Global Burden of Disease in Children. JAMA Pediatr 2016; 170: 107–08.
- 6 Limmathurotsakul D, Golding N, Dance DAB, et al. Predicted global distribution of Burkholderia pseudomallei and burden of melioidosis. *Nature Microbiology* 2016; 1: nmicrobiol20158.
- Vallabhaneni S, Mody RK, Walker T, Chiller T. The Global Burden of Fungal Diseases. *Infect Dis Clin North Am* 2016; 30: 1–11.
- Vigo D, Thornicroft G, Atun R. Estimating the true global burden of mental illness. *Lancet Psychiatry* 2016; 3: 171–78.
- 9 Holden BA, Fricke TR, Wilson DA, et al. Global Prevalence of Myopia and High Myopia and Temporal Trends from 2000 through 2050. Ophthalmology 2016; 123: 1036–42.
- Jackson T, Thomas S, Stabile V, Shotwell M, Han X, McQueen K. A Systematic Review and Meta-Analysis of the Global Burden of Chronic Pain Without Clear Etiology in Low- and Middle-Income Countries: Trends in Heterogeneous Data and a Proposal for New Assessment Methods. Anesth Analg 2016; 123: 739–48.
- 11 Chavan BS, Aneja J. Global mental health movement has not helped in reducing global burden of psychiatric disorders. *Indian JSoc Psychiatry* 2016; 32: 261–66.
- Neethling I, Jelsma J, Ramma L, Schneider H, Bradshaw D. Disability weights from a household survey in a low socio-economic setting: how does it compare to the global burden of disease 2010 study? Global Health Action 2016; 9: 31754.
- Jager KJ, Fraser SDS. The ascending rank of chronic kidney disease in the global burden of disease study. Nephrol Dial Transplant 2017; 32: ii121-ii128.
- Jin LJ, Lamster IB, Greenspan JS, Pitts NB, Scully C, Warnakulasuriya S. Global burden of oral diseases: emerging concepts, management and interplay with systemic health. *Oral Diseases* 2016; 22: 609–19.
- 15 Kwan GF, Mayosi BM, Mocumbi AO, et al. Endemic Cardiovascular Diseases of the Poorest Billion. *Circulation* 2016; 133: 2561–75.

- 16 Flaxman AD, Vos T, Murray CJL, eds. An Integrative Metaregression Framework for Descriptive Epidemiology, 1st edn. Seattle: University of Washington Press, 2015.
- 17 Stevens GA, Alkema L, Black RE, et al. Guidelines for Accurate and Transparent Health Estimates Reporting: the GATHER statement. Lancet 2016; 388: e19–23.
- 18 GBD 2016 Causes of Death Collaborators. Global, regional, and national age-sex specific mortality for 264 causes of death, 1980–2016: a systematic analysis for the Global Burden of Disease Study 2016. Lancet 2017; 390: 1151–210.
- 19 National Tuberculosis Institute. Tuberculosis in a rural population of South India: a five-year epidemiological study. Bull World Health Organ 1974; 51: 473–88.
- Mesfin YM, Hailemariam D, Biadglign S, Kibret KT. Association between HIV/AIDS and Multi-Drug Resistance Tuberculosis: A Systematic Review and Meta-Analysis. PLoS One 2014; 9: e82235.
- 21 Banks JL, Marotta CA. Outcomes validity and reliability of the modified Rankin scale: implications for stroke clinical trials: a literature review and synthesis. Stroke 2007; 38: 1091–96.
- 22 GBD 2016 Mortality Collaborators. Global, regional, and national under-5 mortality, adult mortality, age-specific mortality, and life expectancy, 1970–2016: a systematic analysis for the Global Burden of Disease Study 2016. *Lancet* 2017; 390: 1084–150.
- 23 Agency for Healthcare Research and Quality. United States Medical Expenditure Panel Survey. Rockville, USA: Agency for Health Care Research and Quality.
- 24 McKee S. Rethinking Development and Health: Findings from the Global Burden of Disease Study. Seattle, Washington, USA: Institute for Health Metrics and Evaluation, 2016 http://www.healthdata.org/sites/default/files/files/policy\_report/ GBD/2016/IHME\_GBD2015\_report.pdf (accessed June 1, 2017).
- 25 Tsang A, Von Korff M, Lee S, et al. Common Chronic Pain Conditions in Developed and Developing Countries: Gender and Age Differences and Comorbidity With Depression-Anxiety Disorders. J Pain 2008; 9: 883–91.
- 26 Parker G, Cheah Y-C, Roy K. Do the Chinese somatize depression? A cross-cultural study. Soc Psychiatry Psychiatr Epidemiol 2001; 36: 287–93.
- 27 Tung W-C, Li Z. Pain Beliefs and Behaviors Among Chinese. Home Health Care Management & Practice 2015; 27: 95–97.
- 28 Anand A. Understanding Depression among Older Adults in Six Low-Middle Income Countries using WHO-SAGE Survey. http://jghcs.info/index.php/bh/article/view/363 (accessed July 17, 2017).
- 29 Phillips MR, Zhang J, Shi Q, et al. Prevalence, treatment, and associated disability of mental disorders in four provinces in China during 2001–05: an epidemiological survey. *Lancet* 2009; 373: 2041–53.
- 30 WHO. Antimicrobial resistance: global report on surveillance, 2014. Geneva, Switzerland: World Health Organization, 2014.
- 31 Spellberg B, Bartlett JG, Gilbert DN. The Future of Antibiotics and Resistance. *N Engl J Med* 2013; **368**: 299–302.
- 32 Burnham G, Doocy S, Dzeng E, Lafta R, Roberts L. The Human Cost of the War in Iraq. A Mortality Study, 2002–2006. Baltimore, MD; Baghdad, Iraq; Cambridge, MA: Bloomberg School of Public Health, Johns Hopkins University; School of Medicine, Al Mustansiriya University; Center for International Studies, Massachusetts Institute of Technology, 2016.
- 33 McMichael AJ, Woodruff RE, Hales S. Climate change and human health: present and future risks. *Lancet* 2006; 367: 859–69.
- 34 Patz JA, Campbell-Lendrum D, Holloway T, Foley JA. Impact of regional climate change on human health. *Nature* 2005; 438: 310–17.
- 35 Ramsey R, Giskes K, Turrell G, Gallegos D. Food insecurity among adults residing in disadvantaged urban areas: potential health and dietary consequences. Public Health Nutr 2012; 15: 227–37.
- 36 Hassan G, Ventevogel P, Jefee-Bahloul H, Barkil-Oteo A, Kirmayer LJ. Mental health and psychosocial wellbeing of Syrians affected by armed conflict. *Epidemiol Psychiatr Sci* 2016; 25: 129–41.
- 37 Rapid Assessment of Avoidable Blideness Repository. RAAB Repository. http://raabdata.info/repository/ (accessed July 17, 2017).

- 38 Brooker S, Hotez PJ, Bundy DAP. The Global Atlas of Helminth Infection: Mapping the Way Forward in Neglected Tropical Disease Control. PLOS Neglected Tropical Diseases 2010; 4: e779.
- 39 WHO. Guidelines on the management of latent tuberculosis infection. Geneva, Switzerland: World Health Organization, 2015 http://www.who.int/tb/publications/latent-tuberculosis-infection/en/ (accessed May 3, 2017).
- 40 Patel V, Chisholm D, Parikh R, et al. Addressing the burden of mental, neurological, and substance use disorders: key messages from Disease Control Priorities, 3rd edition. *Lancet* 2016; 387: 1672–85.
- 41 Afshin A, Forouzanfar MH, Reitsma M, Sur P, Estep K, Murray CJ. Obesity and overweight and their health impact 1990-2015 in 195 countries. N Engl J Med 2017; 377: 13–27.
- 42 Dieleman JL, Baral R, Birger M, et al. US Spending on Personal Health Care and Public Health, 1996-2013. *JAMA* 2016; **316**: 2627–46.
- 43 WHO. Global Tuberculosis Report 2016. Geneva, Switzerland: World Health Organization, 2016.
- 44 WHO. Companion handbook to the WHO guidelines for the programmatic management of drug-resistant tuberculosis. Geneva, Switzerland: World Health Organization, 2014.
- 45 National AIDS and STI Control Programme (NASCOP). Kenya AIDS Indicator Survey 2012: Final Report. Nairobi, Kenya: NASCOP, 2014.
- 46 Ministry of Health, ICF International, Centers for Disease Control and Prevention, U.S. Agency for International Development, and WHO Uganda. Uganda AIDS Indicator Survey. Kampala, Uganda: Ministry of Health, 2012.
- 47 UNAIDS. Global AIDS update 2016. 2016; published online May 31. http://www.unaids.org/en/resources/documents/2016/ Global-AIDS-update-2016 (accessed March 10, 2017).
- 48 International Agency for Research on Cancer. Globocan 2012: Estimated Cancer Incidence, Mortality, and Prevlance Worldwide in 2012. Geneva: World Health Organization, 2017.
- 49 WHO. Fifth meeting of the Emergency Committee under the International Health Regulations (2005) regarding microcephaly, other neurological disorders and Zika virus. http://www.who.int/ mediacentre/news/statements/2016/zika-fifth-ec/en/ (accessed July 6, 2017).
- 50 Barry M. The tail end of guinea worm: global eradication without a drug or a vaccine. N Engl J Med 2007; 356: 2561–64.
- 51 GBD 2016 Risk Factors Collaborators. Global, regional, and national comparative risk assessment of 84 behavioural, environmental and occupational, and metabolic risks or clusters of risks, 1990–2016: a systematic analysis for the Global Burden of Disease Study 2016. *Lancet* 2017 390: 1345–59.
- 52 Jensen ET, Cook SF, Allen JK, et al. Enrollment factors and bias of disease prevalence estimates in administrative claims data. *Ann Epidemiol* 2015; 25: 519–525.e2.
- 53 Kottke TE, Baechler CJ, Parker ED. Accuracy of Heart Disease Prevalence Estimated from Claims Data Compared With an Electronic Health Record. *Prev Chronic Dis* 2012; 9. DOI:10.5888/pcd9.120009.
- 54 Rothberg MB, Pekow PS, Priya A, Lindenauer PK. Variation in Diagnostic Coding of Patients With Pneumonia and Its Association With Hospital Risk-Standardized Mortality Rates: A Cross-sectional Analysis. Ann Intern Med 2014; 160: 380–88.
- Yeom H, Kang DR, Cho SK, Lee SW, Shin D-H, Kim HC. Admission route and use of invasive procedures during hospitalization for acute myocardial infarction: analysis of 2007-2011 National Health Insurance database. *Epidemiol Health* 2015; 37: e2015022.
- 56 Ghosh A, McCarthy S, Halcomb E. Perceptions of primary care staff on a regional data quality intervention in Australian general practice: a qualitative study. BMC Fam Pract 2016; 17: 50.
- 57 Pooled Resource Open-Access ALS Clinical Trials Database. PRO-ACT Data Sets. https://nctu.partners.org/ProACT/Data/Index/(accessed May 3, 2017).
- 58 Barber RM, Fullman N, Sorensen RJD, et al. Healthcare Access and Quality Index based on mortality from causes amenable to personal health care in 195 countries and territories, 1990–2015: a novel analysis from the Global Burden of Disease Study 2015. Lancet 2017; 390: 231–66.