RESEARCH ARTICLE



A benefit-cost analysis framework for prioritization of control programs for well-established invasive alien species

Rakel Blaalid^{1,2}, Kristin Magnussen³, Nina Bruvik Westberg³, Ståle Navrud⁴

 Department of Natural History, University Museum of Bergen, P.O 7800, NO-5020, Bergen, Norway
Norwegian Institute for Nature Research, Thormøhlens gate 55, 5006, Bergen, Norway 3 Menon Centre for Environmental and Resource Economics, Sørkedalsveien 10B, 0369, Oslo, Norway 4 School of Economics and Business, Norwegian University of Life Sciences, Universitetstunet 3, 1433, Ås, Norway

Corresponding author: Kristin Magnussen (kristin@menon.no)

Academic editor: S. McDermott | Received 16 December 2020 | Accepted 6 July 2021 | Published 24 August 2021

Citation: Blaalid R, Magnussen K, Westberg NB, Navrud S (2021) A benefit-cost analysis framework for prioritization of control programs for well-established invasive alien species. NeoBiota 68: 31–52. https://doi.org/10.3897/ neobiota.68.62122

Abstract

Invasive alien species (IAS) are identified as a major threat to biodiversity and ecosystem services. While early detection and control programs to avoid establishments of new alien species can be very cost-effective, control costs for well-established species can be enormous. Many of these well-established species constitute severe or high ecological impact and are thus likely to be included in control programs. However, due to limited funds, we need to prioritize which species to control according to the gains in ecological status and human well-being compared to the costs. Benefit-Cost Analysis (BCA) provides such a tool but has been hampered by the difficulties in assessing the overall social benefits on the same monetary scale as the control costs. In order to overcome this obstacle, we combine a non-monetary benefit assessment tool with the ecosystem service framework to create a benefit assessment in line with the welfare economic underpinnings of BCA. Our simplified BCA prioritization tool enables us to conduct rapid and cheap appraisals of large numbers of invasive species that the Norwegian Biodiversity Information Centre has found to cause negative ecological impacts. We demonstrate this application on 30 well-established invasive alien vascular plant species in Norway. Social benefits are calculated and aggregated on a benefit point scale for six impact categories: four types of ecosystem services (supporting, provisioning, regulating and cultural), human health and infrastructure impacts. Total benefit points are then compared to the total control costs of programs aiming at eradicating individual IAS across Norway or in selected vulnerable ecosystems. Although there are uncertainties with regards to IAS population size, benefits assessment and control program effectiveness and costs; our simplified BCA tool identified six species associated with robust low

Copyright Rakel Bladid et al. This is an open access article distributed under the terms of the Creative Commons Attribution License (CC BY 4.0), which permits unrestricted use, distribution, and reproduction in any medium, provided the original author and source are credited.

cost-benefit ratios in terms of control costs (in million USD) per benefit point. As a large share of public funds for eradication of IAS is currently spent on control programs for other plant species, we recommend that the environmental authorities at all levels use our BCA prioritization tool to increase the social benefits of their limited IAS control budgets. In order to maximize the net social benefits of IAS control programs, environmental valuation studies of their ecosystem service benefits are needed.

Keywords

benefit points, control measures, ecosystem services, eradication, invasive alien plants, prioritization

Introduction

The consequences of the overall threats and damages caused by invasive alien species (IAS) are growing (Vié et al. 2009; Early et al. 2016; Pyšek et al. 2020). The handling of such species is embedded in the United Nations sustainability goal number 15.8 committing to: "introduce measures to prevent the introduction and significantly reduce the impact of invasive alien species.... and control or eradicate the priority species". The damages of IAS have often been correlated with loss of biodiversity (Butchart et al. 2010; Powell et al. 2011; Dueñas et al. 2018; Linders et al. 2019), which in itself can be detrimental for sustainable and resilient ecosystems (Pyšek and Richardson 2010; Vilà et al. 2011; Gallardo et al. 2019) and thus have subsequent effects on supporting, provisioning, regulating and cultural ecosystem services (Vila and Hulme 2017). Even though IAS have been considered a threat to ecosystem services for decades, control programs tend to be implemented late in the invasion process, when such species are well established with large reproducing populations. Invasive species are not evenly spatially distributed and are often highly correlated with infrastructure (Huang et al. 2012; Dodd et al. 2016; Zhou et al. 2020) and trade (Westphal et al. 2008). In fact, nearly all introductions are caused by humans either intentionally, through for example horticulture (Drew et al. 2010), or unintentionally through ballast water, soil/timber import, transportation of goods etc. (Hulme 2009). The introduction pressure of alien species in general is projected to rise with increased globalization (Meyerson and Mooney 2007; Early et al. 2016; Seebens et al. 2018), and with climate change (Bellard et al. 2013, 2018). Many governments have therefore aimed at minimizing current and future threats by IAS through directed control programs. However, such programs have been difficult to implement due to steep economic costs (Rejmánek and Pitcairn 2002) as well as other societal factors (Reaser et al. 2020b). Several tools and recommendations have been proposed to help implement control programs (Genovesi and Carnevali 2011; Hulme et al. 2018; Reaser et al. 2020a, b; Verbrugge et al. 2021).

One of the main obstacles for implementing such control programs is their cost (Invasive Species Specialist Group 2001). Eradicating alien species prior to establishments (i.e., door knocker species) or alien species in an early stage of invasion reduce control costs. This has been coined "Early Detection and Rapid Response" (EDRR) (Westbrooks 2004; Reaser et al. 2020b), and such programs have proved to be highly

cost-effective. Although the EDRR approach is an important framework for future invasions, we are still left with the question of how we should best deal with all the IAS that established vast populations decades ago, and which negatively impact ecosystem services. With the large costs needed to eradicate or control an increasing number of well-established invasive species, and the increased competition for governmental funds in the age of the ongoing pandemic and climate change, it is more important than ever to document the social benefits in relation to the costs of IAS control programs. This calls for Benefit-Cost Analysis (BCA) (Boardman et al. 2018). While BCA is routinely used as a decision support tool to evaluate and prioritize governmental projects and programs in the transportation, environment and energy sectors in many countries (including the European Union and the USA) (OECD 2018), BCA has only recently been suggested for use in management of IAS (Hanley and Roberts 2019).

In Norway the recent "Action strategy against alien invasive species 2020–2025" (Ministry of Climate and Environment 2020) calls for assessments of benefits and costs of control programs. However, a main obstacle for large scale use of BCA, which requires monetary estimates for both benefits and costs, is the lack of economic valuation of the mostly non-market benefits of eradicating each of the nearly 1500 alien species found in Norway. There are few non-market environmental valuation studies of effects of IAS on biodiversity and ecosystem services we can transfer/generalize from, and non-monetary assessments tools including impact score systems such as GISS (Generic Impact Scoring System; Nentwig et al. 2016) cannot be used directly as they are not consistent with the welfare economic theory underpinning BCA. This paper aims at closing this gap by combining a GISS-inspired benefit point system with the ecosystem service framework (Millennium Ecosystem Assessment 2005) into a non-monetary benefit assessment based on the contribution to human well-being underlying BCA.

We demonstrate the use of this simplified BCA tool for well-established IAS by applying it to vascular plants in Norway. Although alien species can be found in many organism groups, vascular plants is by far the largest group of IAS in Norway; see Figure 1. Vascular plants are also predominantly found among the ecological impact categories (93% and 82% respectively) of alien species and impose high and severe ecological impact. Thus, we apply the BCA tool to 30 invasive vascular plants which impose severe to high impact on ecosystems. Our approach is carried out as a follow-up of the ecological impact assessment performed by the Norwegian Biodiversity Information Centre (NBIC), and the ecological input builds on the data included within the expert assessments embedded in the NBIC databases. Our approach therefore is a supplement, not a competitor to such ecological impact assessments.

Methods and data

Benefit Cost Analysis (BCA) and the Ecosystem Service (ES) framework

In BCA we consider all the costs and benefits to society as a whole: the social cost and the social benefits. Thus, BCA is often termed Social BCA or Social CBA (Boardman

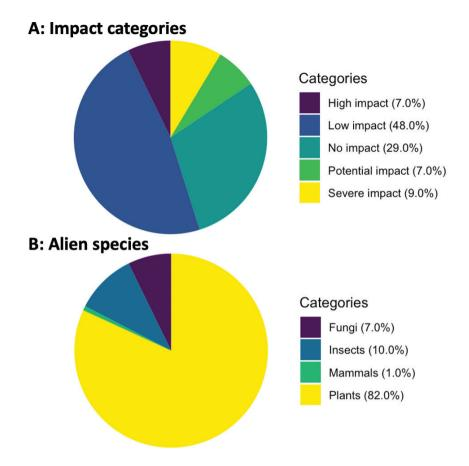


Figure 1. Invasive alien species (IAS) in Norway; distributed on different ecological impact category (A) defined as the assumed ecological impact by an alien species evaluated by the NBIC, and organism groups (B). Source: Norwegian Biodiversity Information Centre; NBIC (www.biodiversity.no).

et al. 2018). BCA is a policy assessment method that quantifies, in monetary terms, the value of all consequences of a policy to all members of a society and is rooted in economic welfare theory. The two main principles used to monetize social costs and benefits are the opportunity costs and individuals' willingness-to-pay, respectively. Valuation of market goods like labor and pesticides are based on (corrected) market prices, e.g., the market price for labor under full employment is the gross wages plus social costs of employment, whereas it is lower and equal to the opportunity cost when there is unemployment. Non-market goods like water quality and biodiversity are assessed using environmental valuation techniques applying the same principles (e.g., recreational value of angling and bathing) and non-use values (e.g., existence and bequest values of attaining good ecological status in lakes, which also accrue to people with no actual use of the lake). Hanley and Roberts (2019) state in their review of the potential for BCA to prioritize invasive species control actions that the economic benefits are not

limited to those associated with market-valued goods such as crops but should include increased exposure to disease and disruption to ecosystem service supply and impacts on biodiversity (Hanley and Roberts 2019).

The main challenge in applying BCA to evaluate and prioritize control programs for IAS is to value the social benefits of avoided damages to biodiversity, ecosystem services, and public health in order to directly compare social benefits to costs on the same monetary scale. Although environmental valuation techniques are now well developed (see e.g., Johnston et al. 2017), the number of studies valuing the social benefits of eradicating IAS is too small^{*} to be used for benefit transfer to value all or large groups of IAS (Johnston et al. 2021). Therefore, we aim at developing and testing a non-monetary valuation method for assessing the social benefits which utilizes current knowledge of the ecological impacts of IAS and is consistent with economic welfare theory underpinning BCA. A framework for assessment of these benefits which is consistent with economic welfare theory is the ecosystem service (ES) framework. Ecosystem services are defined as outputs, conditions, or processes of natural systems that directly or indirectly benefit humans or enhance social welfare (Millennium Ecosystem Assessment 2005).

Calculating social benefits

Attempts to construct such prioritization tools have been made, for instance by adapting the Project Prioritization Protocol (PPP; Joseph et al. 2009) to IAS and vascular plants (Dodd et al. 2017), and through the Generic Impact Scoring System (GISS; Nentwig et al. 2018). The GISS represents a semi-quantitative impact score system attributing points on a scale from 0 to 5 for twelve different characteristics of alien species. The main criteria are ecological and social effects, and there are six sub-criteria for each main criterion (Nentwig et al. 2018). Each of these sub-criteria are rated by experts and the points are then aggregated, resulting in a list of 149 species which Nentwig et al. (2018) present as a "worst alien species list". An advantage of the GISS is the ranking of all the alien species based on total points across all criteria. It should be noted, however, that this ranking implies assessments of the importance of the different sub-criteria within the two groups, and weighting of ecological versus social criteria. Note that assigning no weight to each sub-criterion when aggregating is also an implicit weighting as each sub-criterion is then given the same weight. We use the system with separate sub-criteria reflecting ecological and other social aspects and a system with points for each sub-criterion for each species as an inspiration for developing our framework. Here, we more explicitly use the ecosystem services framework when assessing each IAS with respect to the criteria for each species, to ensure that the assessment is in line with the welfare theoretical foundation of BCA.

^{*} Only 20 of the 5140 non-market valuation studies worldwide found in the Environmental Valuation Reference Inventory (EVRI) database (www.evri.ca; accessed June2021) value the damages from IAS.

In our framework, the benefits of controlling the species are assessed based on the ecosystem services that are affected by the respective species, as well as whether the species impacts human health or infrastructure. The ecosystem services assessed are supporting (ecological impact and effects on endangered nature), provisioning (food, fiber/materials), regulating (pollination, water regulation, erosion) and cultural services which are related to the use values (recreation, aesthetic beauty) and non-use values (natural heritage). Although not all categories were found to be affected by the alien invasive species considered in our analysis, they can be relevant for other taxa, and are thus kept in the presentation of this methodology. For each benefit category, we assessed the benefits of controlling the species on a scale from 0 to 4. The scale used for each ecosystem service and the source of this assessment are shown in Table 1.

Calculating social costs

The first step in the cost calculations was to estimate the costs per decare (1000 m²) to carry out relevant control measures applicable for each IAS. One obvious part of the cost is the direct cost of carrying out the measure, for example costs of labor for weeding or other mechanical removal of the IAS and costs of inputs like pesticides. Other direct social costs include administrative costs, i.e., cost of surveillance after the control measures are carried out. The social costs of collecting taxes should in principle be added to the control costs that are publicly funded but are not included here. These social costs are in Norway assumed to add 20% to the control costs according to guidelines for Benefit Cost Analyses given by the Norwegian Ministry of Finance (Norwegian Ministry of Finance 2014). In some cases, the control measures themselves may have negative effects (costs to society) like environmental damage from using pesticides as a control measure, or in terms of lost benefits to those who value the IAS. The latter may be the case for horticulture species like Rhododendron (Dehnen-Schmutz and Williamson 2006) or other pretty and/or historical IAS. These costs are harder to estimate in monetary terms and make it more challenging to compare costs across control measures. Here, we have excluded such indirect costs and potential benefits of IAS, and calculated the direct control cost only, which in most cases dominate total control costs. The species included in our analysis are not known to have substantial benefits, and therefore omitting potential benefits is not thought to be important for our results. In other cases, the IAS are known to have potentially large benefits as well as negative effects on ecosystem services, human health and infrastructure, and in these cases the benefits on for example provisioning services such as pollination should also be included. It is possible within our methodology to include such benefits, either as monetary values, which would reduce the net costs to society, or as unpriced effects.

In some cases, there are several control measures available to eradicate an invasive alien species. The control measures include several forms of mechanical removal, use of pesticides, a mix of the two, as well as covering the ground and hot water treatment. Different measures usually have different costs. In cases with several alternative control measures, we have evaluated all of them and included them in the cost ranges for the **Table 1.** Benefit assessment of controlling invasive alien species (IAS) in terms of avoided damages to ecosystem services (ES), human health and infrastructure. Description of the benefit point scale (0–4) and data source used for each benefit category are provided within the table. Two categories were found to have no effect based on the 30 IAS included in this study: the provisioning service "fibers/materials" and regulating services in general. Source: Modified from Magnussen et al. (2019).

Benefit point scale						
Benefit category	0	1	2	3	4	Source
1. Supporting	No known	Low ecological	Potential high	High ecological	Severe ecological	NBIC# Alien
ES: 1.1	ecological impact	impact (LO)	ecological impact	impact (HI)	impact (SE)	Species list
Ecological impact	(NK)	-	(PH)	_	_	-
1.2 Effect of	Intact (LC)	Near threatened	Vulnerable (VU)	Endangered (EN)	Critical (CR)	NBIC# Alien
IAS species		(NT)		_		Species list/
on threatened						Norwegian Red
ecosystems						list for ecosystem
2. Provisioning	No effects	Small effects,	Somewhat larger	Large effects, i.e.,	Very large effects,	Expert
ES 2.1 Food		i.e., some	effects, i.e., large	large reduction in	i.e., very large	assessment*
		reduction in area/	reduction in	area/production/	reduction in	
		production	area/production/	poisonous for	area/production/	
			grazing area	grazing/livestock,	Deadly for	
				etc.	livestock etc.	
2.2 Fiber/		No effects of sp	ecies in our analysi	s Benefit point scal	e not developed	
materials						
3. Regulating ES	No effects of species in our analysis Benefit point scale not developed					
4. Cultural ES	No effects	Minor changes	Aesthetic	Aesthetic	Aesthetic	Expert
4.1 Recreation,		in landscape.	disturbance	disturbance	disturbance	assessment*
aesthetic values		Small plants,	of landscape,	of landscapes,	of Landscape,	
		low visibility,	not restricting	restricting	Restricting	
		not restricting	recreational	activities in areas	recreational	
		recreational	activities	but not growing	activities	
		activities		in typical		
				recreation areas		
5. Human health	No effects	Discomfort /		Poisonous to	Deadly to	NBIC#
		Indirect effects		humans	humans	Alien Species
						list, Expert
						assessment*
6. Infrastructure	No effects	Indirect effects			Severe damages	Expert
		(obstruct vision/			to buildings,	assessment*
		signs along			roads and other	
		roadside)			infrastructure	

*The expert assessments are made by researchers at the Norwegian Institute for Nature Research (NINA) *NBIC = Norwegian Biodiversity Information Centre (www.biodiversity.no)

IAS removal. However, all control measures are not applicable for all areas, for instance the use of pesticides might be precluded in nature conservation areas. Hence, it must be made clear which method is most cost efficient in different types of areas. The time it takes for the measures to effectively remove the IAS also varies across measures and species, and so does the need for follow-up measures after the initial treatment. We have made assessment of these aspects for each IAS and control measure. However, it should be noted that there is large uncertainty in these assessments of social costs because of limited systematic experience with different control measures for many of the IAS considered here. In accordance with standard procedure in BCA, we calculated the present value of the control costs for all affected parties, that is the aggregated social costs of all measures carried out over the time period needed for the eradication measures to be 100% effective. Typically, a huge initial effort with corresponding high costs is necessary for the first year or two to eradicate the IAS, followed by a much lower level of annual costs for a varying number of years.

The next step was to calculate the costs for different types of areas and the total area that needs control measures to eradicate the IAS. Based on the calculations described above, we chose the control measures that provided the lowest cost per decare in different types of areas where the IAS should be eradicated. We calculated the total cost of eradication stepwise, first across Norway, then in selected parts of Norway and/or in selected vulnerable ecosystems. Here, we utilized information on the effect of control measures, the total area where the IAS is found, and expert assessments of the density of IAS in different ecosystems; as recorded in the "Alien Species List" and "Alien species observations" in NBIC, respectively. For some IAS, scarce information on the prevalence in different ecosystems precluded estimation of the size of the areas in need of control measures. This prevented the estimation of total costs for these IAS, and they were therefore not included in our analysis.

BCA prioritization tool

In Table 2, we compare benefits and costs for control measures aimed at a hypothetical alien vascular plant species, with the aim to eradicate the species in a geographically limited area. To reach the goal, control measures will be carried out in an area of 2000 decares within an endangered ecosystem. We use the calculated costs per decare for the most cost-effective control measure which is applicable to the IAS and area in question. Then, we calculate the total cost of eradicating this IAS for the specified area; and assess and assign benefit points within each benefit category. Finally, we compare total control costs to total benefit by constructing different cost-benefit ratios.

Table 2 shows the costs of a specific control program for species A, the number of benefit points from the avoided damage to ecosystem services, and the size of the area for eradication. The last three rows in Table 2 shows three different ways of comparing the monetary costs and the non-monetary benefits. The simplest way is to summarize benefit points and total costs without comparing them in terms of cost-benefit or benefit-costratios. This results in an illustration of control costs, benefits provided, and the overall importance of the benefits (expressed as the total number of benefit points). This procedure may work well in assessing different control measures for each individual IAS. However, it would be very demanding to rank 30 or more species and 1–2 control goals per species only by visual inspection of total benefit points compared to costs. Therefore, we have constructed three alternative composite measures comparing total costs to benefits (see the last three rows of Table 2). These are: (i) total cost per benefit point, (ii) control costs divided by the number of benefit categories with 4 benefit points (if one does not want to aggregate all benefit points, or do not agree with the scale for benefit points for each benefit), and (iii) including the size of the area of control in the costs per benefit point. Although the latter might be a good idea, it is far from obvious how this should be done.

Note that the method where benefits points are aggregated implies that we implicitly assign the same weight to all benefit categories. This means that avoided damage **Table 2.** Illustration of IAS BCA tool. Control costs of eradication programs and benefit points (BP) for avoided ecosystem services (ES) damages (according to the methodology in Table 1) for a specified control program for the hypothetical invasive alien species (IAS) «A».

Species "A"		Qualitative description/comments
IAS control program goal	Eradicate species A from 2000 decares of endangered ecosystems	
Costs		
Cost per decare	150 USD per decare	
Total cost	150 USD per decare x 2000 decares = 300 000 USD	
Benefit types	Benefit points (BP)	
Avoided negative ecological impact (non-use value)	4	The species is in impact category SE (Severe negative impact)
Avoided damage to endangered ecosystems (non- market /non-use value)	4	The species is eradicated in areas with CR (critically endangered) ecosystems
Avoided damage to food production (market / use value)	0	No effect
Avoided damage to fibers and other non-food provisioning ES (market / use value)	0	No effect
Avoided damage to regulating ES (non-market/ non-use value)	0	No effect
Avoided damage to cultural ES: recreation and aesthetic services (non-market/ use value)	4	The species is eradicated in areas where it is a nuisance to recreational activities and landscape aesthetics.
Avoided damage to human health (market and non-market/	0	No effect
Avoided damage to human infrastructure (market / use value)	0	No effect
Total benefit points (BP) of avoided damage	12	
Total cost per BP	300 000 USD/12 BP = 25 000 USD/BP	
Total cost per (number of ES with full score i.e., 4 BP)	300 000 USD/3 BP = 100 0000 USD	
Total cost per (BP * controlled area)	300 000 USD/ (12 BP x 20 000 decare) = 1.25 USD per BP x decare controlled	

to infrastructure in a certain geographic area is weighted equally to non-use values e.g., avoiding damages to endangered ecosystems in the same area. Alternatively, one could aggregate the different benefit categories by assigning different weights to different categories, for example by weighting effects on the non-use values of damaged endangered ecosystems to be ten times higher compared to the effects on infrastructure. However, we have no information for assigning a specific set of such weights, and thus do not do this here. According to the principles of social BCA, the weights of these benefit categories should ideally reflect the preferences of the people whose wellbeing/utility is affected by the IAS. However, these weights can only be derived in monetary terms by applying revealed and stated preference techniques to derive people's preferences and willingnessto-pay and thereby avoid the damages caused by IAS on e.g., ecosystem services. As both revealed and stated preference techniques elicit the preferences of people in local communities, their preferences will be included, but participatory approaches and social impact assessments could also be used to elicit people' preferences (Frank et al. 2015; Moon et al. 2015; Crowley et al. 2017). One could involve experts and/or communities in this weighting process, which could influence the results. It is also worth noting that the total number of benefit points for each species, will depend on how many and which benefit categories are included and assessed in the framework. The system is open and transparent, and thus makes it possible to test how sensitive the results are to the number and definition of each benefit category and the benefit points scale used.

Data collection

We have collected data from several sources. We have used observational citizen science data from the Norwegian species map service hosted by the Norwegian Biodiversity Information Centre (NBIC; www.biodiversity.no). The databases are based on a citizen science approach where data points can be added by either experts or lay people. However, it is partly quality controlled and curated by experts. Such citizen science data have proven to be of great value in biodiversity monitoring (Pocock et al. 2018). However, systematic variation in taxonomic coverage and geographic areas covered have been noted in such programs (Chandler et al. 2017). Still, data collected in this way has also been demonstrated to be high-quality non-biased data containing similar properties to data collected by scientists (Lewandowski and Specht 2015; Petrovan et al. 2020). The 30 IAS included in this study are conspicuous and easily identified, and therefore probably neither wrongly identified nor overlooked. An uncertainty-range was previously estimated for each of the IAS species within the NBIC database, based on expert judgment (Sandvik et al. 2020). Each data point within the NBIC database represents either an individual species or, more likely for IAS, a population. Three experts on the respective 30 species estimated individually the size of the area one location of the different species normally covers. After agreeing on the spatial size, the area was summed up across Norway based on the number of points per species respectively. These area estimates are uncertain due to the lack of systematic mapping of all IAS across the country. Also, some points may be invalid due to eradication or death. Thus, the size of the total area needed to be controlled contains uncertainty. However, we think our approach produces sufficiently large total control areas for eradication measures to be effective. For assessing ecological impact, we have used the evaluations from the Norwegian Biodiversity Information Centre (2018) where an expert panel evaluated 1473 alien species using the methodology described in Sandvik et al. (2012, 2019). Data for estimating control costs and eradication efficiency were based on previous cost estimates derived from municipality data and county officials (Blaalid et al. 2018). Benefit points were assessed partly based on information from NBIC and partly on expert judgments; see Table 2 for details.

Results and discussion

Estimation of total costs for control measures

We have estimated (i) costs per decare and (ii) total costs for eradication of each of the selected 30 vascular plant species (see list in Suppl. material 1: Table S1). Due to

lack of data, cost/benefit ratios for two of the 30 species within this study, Eutrochium purpureum and Solidago canadensis were not calculated (N=28). Eradication costs and effects are calculated based on previous cost estimates gathered from eradication projects and expert assessments on plant biology and traits, carried out by a group of three individual plant biologist. These costs are uncertain due to two factors: i) lack of documented effects of IAS control programs across space and time, and ii) uncertainties whether the number of observations reflects the population size and distribution of each of the species. The latter is the main contributor to the overall uncertainty. Our results show that there are large variations in eradication costs for the 30 IAS included here. Note that the vascular plants chosen is not a random sample, but comprises species identified to constitute severe to high ecological impact by the Norwegian Biodiversity Information Centre. Figure 2 shows that nine plants (all herbs) have relatively low eradication costs of less than 10 million USD, nine plants (mixture of herbs and woody plants) have medium eradication costs (10-100 million USD) and ten plants (mixture of herbs and woody plants) have high eradication costs (more than 100 million USD). In the latter group, four species, have extreme eradication costs (>1 billion USD), in which three of them are Reynoutria spp. These plants are known for their extreme high decare control costs, as they have very deep root systems and aggressive vegetative reestablishment. This makes eradication both difficult and expensive. It is important to note that the species included in this study share characteristics such as: (i) they are mostly assessed as having severe negative ecological impact (SE-species), (ii) they are relatively well-established, often through their use in horticulture; and (iii) most of them have additional negative effects on vulnerable (red-listed) ecosystems and/or species. Some species, such as *Lupinus* spp. have also been planted deliberately due to potential positive effects. Lupinus polyphyllus was considered a highly attractive choice for vegetation cover alongside new roads, and was often planted to prevent erosion, and for its ornamental value as it is both colorful and willing to germinate. Currently, this species has over 50,000 records within the map services of NBIC, making nationwide eradication highly unlikely. This is reflected in the calculated eradication costs of more than 20 million USD given that it is only eradicated in areas where it is a threat to red-listed ecosystems. Notably, its close relatives, L. perennis and L. nootkatensis have far lower associated eradication costs; less than one million USD. This can potentially be ascribed to their smaller number of records. It is important to note that we here assume no conflicts during the control process such as private landowners opposing eradications, and that all populations of each IAS are identified and successfully removed. Thus, we assume the control measures to be 100% effective. Despite the relatively low number (30) of vascular plant species assessed here, a general pattern in total eradication costs seems to emerge: Species with (i) large distributions or (ii) woody plant species are associated with higher eradication costs.

There are substantial differences in the upper estimates for costs for the different species, which is largely due to differences in the estimated area of distribution, but also differences in the control costs per decare. The knotweed (*Reynoutria* spp.) and fly honeysuckle (*Lonicera caerulea*) stand out, as the upper estimate of costs for measures

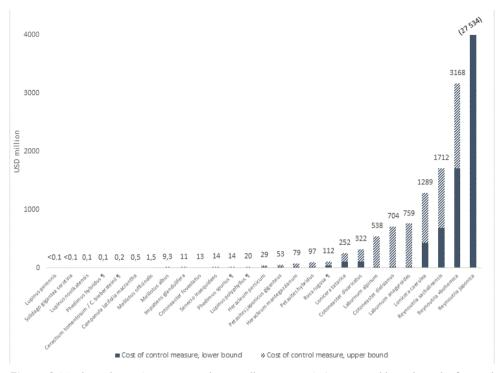


Figure 2. Total social costs (i.e., present value in million 2019-USD), upper and lower bound, of control measures for each invasive alien species (IAS), ranked in terms of increasing costs from left to right. For most species, the control costs would eradicate the IAS in all of Norway, but for five IAS (denoted ¶) the control costs are estimated for eradication in vulnerable ecosystems only, as this is considered to be the most realistic control program for these five species. The number in parenthesis implies the number is far above the scale of the y-axis. Converting Norwegian Kroner (NOK) to US dollars (USD), we have for simplicity used the approximate Purchase Power Parity corrected exchange rate of 1 USD = 0.1 NOK. (https://data.oecd.org/conversion/purchasing-power-parities-ppp.htm).

is considerably higher (more than USD 1,200 million) compared to the remaining vascular plant species. For all but five species we have estimated the costs of total eradication of species populations within Norway.

Assessment of benefits for control measures

The benefits of eradicating each of the 28 species were calculated using the benefit point scale for affected ecosystem services shown in Table 1. The total benefit point score for each species, and the ecosystem services that is affected, is shown in Figure 3. All species are identified to have severe or high ecological effect (NCBI) and are thus given similar score within the supporting ecosystem service category (i.e., category 1 in Table 1). The variation in benefit points for other ecosystem service categories are larger, but overall, most species also score benefit points within "Endangered ecosys-

tems" and "Recreational/aesthetic impacts". Both the *Laburnum* spp. and *Heracleum* spp. are given higher scores within the "Human health" category as they have documented harmful effects in addition to high scores within all categories, which gives them overall higher benefit points compared to the remaining species. The *Reynoutria* spp. has been given points in the "Infrastructure" category, as they obstruct vision and signs along roads in Norway (Blaalid, pers. obs.).

Assessment of benefits and costs for control programs

Comparing costs and benefits of the control programs is not straightforward as costs are measured in monetary terms while the benefits are measured in "benefit points". The data reveals that some species with high total costs have few benefit points, whereas other species have low costs but many benefit points. Some species can be controlled for a relatively low cost, while the benefits are likely to be quite large, as in the case of wild perennial lupine (Lupinus perennis) and narrow-leaved ragwort (Senecio inaequidens). It is less obvious that control measures should be undertaken for species such as *Reynoutria* spp. and *Lonicera* spp. as they have relatively high costs compared to the expected benefits. However, public and private developers as well as the public administrations at the municipal and county level will have to adhere to national laws and regulations for the handling of soils where alien species are present, for example in connection with road construction projects, even when costs are very high (Ministry of Climate and Environment 2015). Figure 4 depicts the comparison between costs and benefits of a control program in terms of costs per benefit point for each IAS, with the upper panel showing those with control costs (in million USD) per benefit point below 10, and the lower panel the IAS with the cost/benefit ratios above 10. This way of combining costs and benefits enable us to rank the IAS in terms of which species will be cheapest to control relative to a non-monetary measure of benefits. Uncertainties in both control costs and the benefit measure may affect the order of ranked species; however, with such a large span in costs, it will potentially affect closely ranked species. Testing it further across taxonomic groups of IAS will give a better resolution of this BCA tools robustness. Our results show that the species to the left in the upper panel of Figure 4, with low costs relative to the benefits including Lupinus perennis, Lupinus nootkatensis, Solidago gigantea serotina, Phedimus spurius, Cerastium spp. and Senecio inaequidens, should be given priority when allocating funds to control measures for the invasive alien vascular plant species considered here.

Notably, our BCA tool does not include the costs of preventing potential re-invasions after eradication. De facto re-invasions, defined as another event compared to un-successful eradications, are less likely given that the species have been successfully removed from the country, and may thus be subjected to a new BCA analyses with updated parameters. However, in cases where re-introductions are expected (e.g., cases where IAS species are removed from a given area) costs of preventing re-invasions are important to account for and should be assessed in future studies.

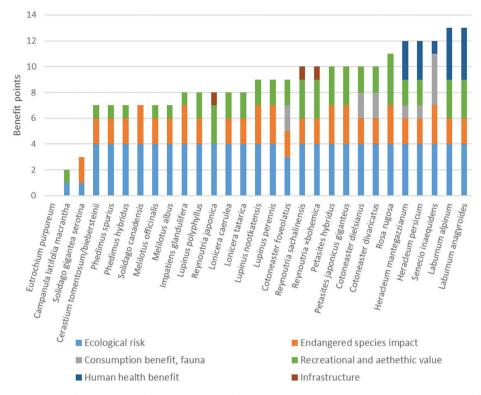


Figure 3. Benefit points (BP) of control measures for invasive plant species in Norway; total BP and for each benefit category.

Conclusions and recommendations

BCAs of eradicating/controlling different IAS provide vital information to policy makers and practitioners that can be used to rank IAS, and through this maximize the social benefits for a given control cost budget. However, the large number of IAS prohibits complete BCAs of different control programs for each individual IAS as it is difficult and time consuming to assess all social costs and benefits. The costs of controlling the different IAS are difficult to assess; not only due to uncertain costs of the different control measures themselves, but also due to incomplete information about the effectiveness of the control measures and which measures, or combinations of measures would suffice to control the IAS in question. In addition, there are uncertainties regarding the total distribution of IAS species in question.

Previous studies have identified lack of legal frameworks (Smith et al. 2014), lack of knowledge and variation in knowledge interpretation (García-Llorente et al. 2008), and lack of public support (Vane and Runhaar 2016) as main obstacles for implementation of control measures for IAS. Most of the 30 invasive alien vascular plant species considered here are species known to be included in control programs by municipalities and

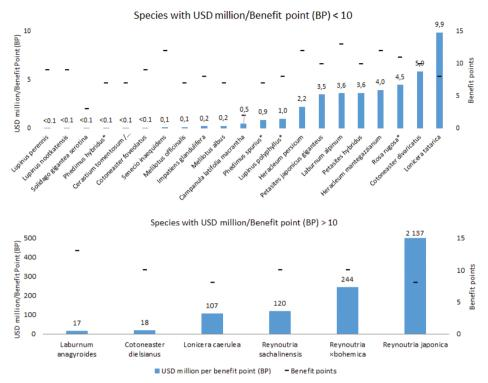


Figure 4. Control cost measures per benefit point (BP) for each invasive alien species (IAS) Average total cost of control measure in million USD divided by total BP. The upper panel and lower panel show the results for IAS with total cost (in in million USD.)/BP being larger and smaller than 10_respectively. N=28, as control costs were too uncertain to estimate this cost/benefit ratios for two IAS, *Eutrochium purpureum* and *Solidago canadensis*.

environmental authorities at the county level (Blaalid et al. 2018). Their status at the national alien species list in Norway states they have severe to high ecological impact. Therefore, they are all potentially candidates for eradication or control programs. However, our results clearly demonstrate that this is not feasible due to the huge economic costs. Currently, 10–20 million USD are used annually for control programs in Norway (Magnussen et al. 2014), and Figure 2 shows this would cover the costs of eradicating only a few of the 30 species at the national level in the next few years (see Figure 2).

Notably, our results indicate that the current IAS control budgets in Norway provide relatively small benefits per dollar, as over 50% of the resources are allocated to *Reynoutria* spp. and *Heracleum* spp. (Blaalid et al. 2018). We demonstrate how using our simplified BCA prioritization tool could aid environmental authorities at local, regional and national levels in spending their limited budgets to obtain higher benefits, potentially eradicating species within an area, compared to just preventing further spread. While BCAs have been performed for one or a few IAS in specific case studies (see e.g., Roberts et al. 2018), and theoretical models for economic optimal prioritization of larger numbers of IAS have been developed (Courtois et al. 2018), there is, to our knowledge, no applied BCA tool to prioritize among the large number of species of alien invasive vascular plants as considered here. The prioritization tool we develop serves as an attempt to develop a simple BCA tool tailored to assess control of large numbers of individual IAS at relatively low costs. We estimate the average cost of applying the BCA tool to an individual IAS to be about 1,500–2,500 USD. Further, as opposed to the PPP and GISS assessment methods it uses the ecosystem service framework, which is a well-established and acknowledged way of assessing impacts on human welfare from changes in the ecosystems, and thus adhere to the welfare economic underpinnings of BCA. We should be careful in directly transferring and generalizing the results from this study across countries and other groups of IAS as there are large variations in awarded benefit points for a single species due to the variation in impact at the regional level. For example, we suspect that Reynoutria spp. would be awarded higher benefit points within the category "infrastructure" in Great Britain, as this plant is here known to destroy asphalt roads through erosions and even disrupt housing foundation (Fennell et al. 2018), illustrating that benefit points associated with individual plants may alter with space and time. Control costs can also vary across countries, e.g., labor costs in mechanical removal of plants in Norway may tend to be higher compared to many European countries and the US.

One of the main challenges for control programs of IAS is the funding scheme and the lack of interagency budgeting (Reaser et al. 2020a). Although we should aim at reaching an understanding and collaboration between organizations dealing with IAS control programs, the use of the BCA approach may overcome such obstacles as the benefit points can be compared to the cost at the national or regional level to establish an overall priority list. The simplified BCA prioritization tool described here, relies on both ecological and economic knowledge, and contributions from several disciplines are needed to reach sound prioritizing and management of invasive alien species. Benefits of eradicating alien species have often been estimated in terms of e.g., crop losses valued at market prices, without due consideration to non-market ecosystem impacts. This would easily underestimate the social benefits of invasive species control measures. More environmental valuation studies of avoiding damages to ecosystem services, will provide estimates of people's preferences which is the ideal way to aggregate benefits of IAS control in BCAs. Meanwhile, our simplified BCA tool with no need for monetary assessment of benefits provides a cost-effective tool for constructing a priority list determining which IAS to control among a large number. It still provides a ranking of IAS which at least qualitatively will maximize net social benefits of IAS management. The tool developed here can also be coupled with other impact assessment systems and can thus be versatile and adjustable. The tool has so far been tested on vascular plants only, mainly because the prioritization between the many alien plant species is high on the agenda of the environmental authorities. However, this tool could also quite easily be developed and adapted to other organism groups, as both costs of mitigation and benefits in terms of ecosystem services are general tools and not applicable to plants only.

Acknowledgements

We acknowledge financial support from the Norwegian Environment Agency through the grant 19087541 "Benefit cost assessment of control measures against alien invasive vascular plants". We would also like to thank Linn Vassvik, Anders Often and Odd Egil Stabbetorp at the Norwegian Institute of Nature Research (NINA) for providing expertise in the benefit assessment, and Erlend Magnussen Fleisje at the Department of Economics, University of Oslo for graphical design of all figures in the results section of the paper.

References

- Bellard C, Jeschke JM, Leroy B, Mace GM (2018) Insights from modeling studies on how climate change affects invasive alien species geography. Ecology and evolution 8(11): 5688– 5700. https://doi.org/10.1002/ece3.4098
- Bellard C, Thuiller W, Leroy B, Genovesi P, Bakkenes M, Courchamp F (2013) Will climate change promote future invasions? Global Change Biology 19(12): 3740–3748. https://doi. org/10.1111/gcb.12344
- Blaalid R, Often A, Magnussen K, Olsen SL, Westergaard KB (2018) Invasive Alien Plant Species – Methods for eradication and proliferation measures (Norwegian). Bergen, 87 pp.
- Boardman AE, Greenberg DH, Vining AR, Weimer DL (2018) Cost–Benefit Analysis. Concepts and Practice (5th edn). Cambridge University Press, 594 pp. https://doi. org/10.1017/9781108235594
- Butchart SHM, Walpole M, Collen B, Strien A van, Scharlemann JPW, Almond REA, Baillie JEM, Bomhard B, Brown C, Bruno J, Carpenter KE, Carr GM, Chanson J, Chenery AM, Csirke J, Davidson NC, Dentener F, Foster M, Galli A, Galloway JN, Genovesi P, Gregory RD, Hockings M, Kapos V, Lamarque JF, Leverington F, Loh J, McGeoch MA, McRae L, Minasyan A, Morcillo MH, Oldfield TEE, Pauly D, Quader S, Revenga C, Sauer JR, Skolnik B, Spear D, Stanwell-Smith D, Stuart SN, Symes A, Tierney M, Tyrrell TD, Vié JC, Watson R (2010) Global Biodiversity: Indicators of Recent Declines. Science 328(5982): 1164–1168. https://doi.org/10.1126/science.1187512
- Chandler M, See L, Copas K, Bonde AMZ, López BC, Danielsen F, Legind JK, Masinde S, Miller-Rushing AJ, Newman G, Rosemartin A, Turak E (2017) Contribution of citizen science towards international biodiversity monitoring. Biological Conservation 213: 280– 294. https://doi.org/10.1016/j.biocon.2016.09.004
- Courtois P, Figuieres C, Mulier C, Weill J (2018) A Cost–Benefit Approach for Prioritizing Invasive Species. Ecological Economics 146: 607–620. https://doi.org/10.1016/j.ecolecon.2017.11.037
- Crowley SL, Hinchliffe S, McDonald RA (2017) Invasive species management will benefit from social impact assessment. Journal of Applied Ecology 54(2): 351–357. https://doi. org/10.1111/1365-2664.12817
- Dehnen-Schmutz K, Williamson M (2006) Rhododendron ponticum in Britain and Ireland: Social, Economic and Ecological Factors in its Successful Invasion. Environment and History 12: 325–350. https://doi.org/10.3197/096734006778226355

- Dodd AJ, Ainsworth N, Hauser CE, Burgman MA, McCarthy MA (2017) Prioritizing plant eradication targets by re-framing the project prioritization protocol (PPP) for use in biosecurity applications. Biological Invasions 19(3): 859–873. https://doi.org/10.1007/ s10530-016-1335-7
- Dodd AJ, McCarthy MA, Ainsworth N, Burgman MA (2016) Identifying hotspots of alien plant naturalisation in Australia: approaches and predictions. Biological Invasions 18(3): 631–645. https://doi.org/10.1007/s10530-015-1035-8
- Drew J, Anderson N, Andow D (2010) Conundrums of a complex vector for invasive species control: a detailed examination of the horticultural industry. Biological Invasions 12(8): 2837–2851. https://doi.org/10.1007/s10530-010-9689-8
- Dueñas MA, Ruffhead HJ, Wakefield NH, Roberts PD, Hemming DJ, Diaz-Soltero H (2018) The role played by invasive species in interactions with endangered and threatened species in the United States: a systematic review. Biodiversity and Conservation 27(12): 3171– 3183. https://doi.org/10.1007/s10531-018-1595-x
- Early R, Bradley BA, Dukes JS, Lawler JJ, Olden JD, Blumenthal DM, Gonzalez P, Grosholz ED, Ibañez I, Miller LP, Sorte CJB, Tatem AJ (2016) Global threats from invasive alien species in the twenty-first century and national response capacities. Nature Communications 7(1): e12485. https://doi.org/10.1038/ncomms12485
- Fennell M, Wade M, Bacon KL (2018) Japanese knotweed (Fallopia japonica): an analysis of capacity to cause structural damage (compared to other plants) and typical rhizome extension. PeerJ 6: e5246–e5246. https://doi.org/10.7717/peerj.5246
- Frank B, Monaco A, Bath AJ (2015) Beyond standard wildlife management: a pathway to encompass human dimension findings in wild boar management. European Journal of Wildlife Research 61(5): 723–730. https://doi.org/10.1007/s10344-015-0948-y
- Gallardo B, Bacher S, Bradley B, Comín FA, Gallien L, Jeschke JM, Cascade CJ, Vilà M (2019) InvasiBES: Understanding and managing the impacts of invasive alien species on biodiversity and ecosystem Services. NeoBiota 50: 109–122. https://doi.org/10.3897/neobiota.50.35466
- García-Llorente M, Martín-López B, González JA, Alcorlo P, Montes C (2008) Social perceptions of the impacts and benefits of invasive alien species: Implications for management. Biological Conservation 141(12): 2969–2983. https://doi.org/10.1016/j.biocon.2008.09.003
- Genovesi P, Carnevali L (2011) Invasive alien species on European islands: eradications and priorities for future work. In: Veitch CR, Clout MN, Towns DR (Eds) Island Invasives: Eradication and Management. Gland, Switzerland. Gland, Switzerland, 56–62.
- Hanley N, Roberts M (2019) The economic benefits of invasive species management. People and Nature 1(2): 124–137. https://doi.org/10.1002/pan3.31
- Huang D, Zhang R, Kim KC, Suarez AV (2012) Spatial Pattern and Determinants of the First Detection Locations of Invasive Alien Species in Mainland China. PLoS ONE 7(2): e31734. https://doi.org/10.1371/journal.pone.0031734
- Hulme PE (2009) Trade, transport and trouble: managing invasive species pathways in an era of globalization. Journal of Applied Ecology 46(1): 10–18. https://doi.org/10.1111/j.1365-2664.2008.01600.x
- Hulme PE, Brundu G, Carboni M, Dehnen-Schmutz K, Dullinger S, Early R, Essl F, González-Moreno P, Groom QJ, Kueffer C, Kühn I, Maurel N, Novoa A, Pergl J, Pyšek P, Seebens H,

Tanner R, Touza JM, van Kleunen M, Verbrugge LNH (2018) Integrating invasive species policies across ornamental horticulture supply chains to prevent plant invasions. Journal of Applied Ecology 55(1): 92–98. https://doi.org/10.1111/1365-2664.12953

- Invasive Species Specialist Group (2001) Guidelines for Eradication of Terrestrial Vertebrates: a European Contribution to the Invasive Alien Species Issue. 2001, T-PVS (2000) 65 revised 2 pp.
- Johnston RJ, Boyle KJ, Adamowicz W (Vic), Bennett J, Brouwer R, Cameron TA, Hanemann WM, Hanley N, Ryan M, Scarpa R, Tourangeau R, Vossler CA (2017) Contemporary Guidance for Stated Preference Studies. Journal of the Association of Environmental and Resource Economists 4(2): 319–405. https://doi.org/10.1086/691697
- Johnston RJ, Boyle KJ, Loureiro ML, Navrud S, Rolfe J (2021) Guidance to Enhance the Validity and Credibility of Environmental Benefit Transfers. Environmental and Resource Economics. https://doi.org/10.1007/s10640-021-00574-w
- Joseph LN, Maloney RF, Possingham HP (2009) Optimal Allocation of Resources among Threatened Species: a Project Prioritization Protocol. Conservation Biology 23(2): 328– 338. https://doi.org/10.1111/j.1523-1739.2008.01124.x
- Lewandowski E, Specht H (2015) Influence of volunteer and project characteristics on data quality of biological surveys. Conservation Biology 29(3): 713–723. https://doi.org/10.1111/cobi.12481
- Linders TEW, Schaffner U, Eschen R, Abebe A, Choge SK, Nigatu L, Mbaabu PR, Shiferaw H, Allan E (2019) Direct and indirect effects of invasive species: Biodiversity loss is a major mechanism by which an invasive tree affects ecosystem functioning. Journal of Ecology 107(6): 2660–2672. https://doi.org/10.1111/1365-2745.13268
- Magnussen K, Lindhjem H, Pedersen S, Dervo B (2014) Socio-economic costs of invasive alien species in Norway – method development and preliminary numbers (Norwegian). Oslo, 2014, Vista Analyse As, Report number 52/2014. p.
- Magnussen K, Westberg NB, Blaalid R, Rød M, Often A (2020) Cost-benefit Assessment of measures against invasive alien plant species (Norwegian). Menon Report 08/2019.
- Meyerson LA, Mooney HA (2007) Invasive alien species in an era of globalization. Frontiers in Ecology and the Environment 5(4): 199–208. https://doi.org/10.1890/1540-9295(2007)5[199:IASIAE]2.0.CO;2
- Millennium Ecosystem Assessment (2005) Ecosystems and Human Well-being: Synthesis. Island Press, Washington.
- Ministry of Climate and Environment (2015) Regulations on alien organisms (Norwegian) Lovdata, FOR-2015-06-19-716 pp.
- Ministry of Climate and Environment (2020) Eradication of invasive alien organisms action plan 2020–2025 (Norwegian), 2020, 65 pp.
- Moon K, Blackman DA, Brewer TD (2015) Understanding and integrating knowledge to improve invasive species management. Biological Invasions 17(9): 2675–2689. https://doi.org/10.1007/s10530-015-0904-5
- Nentwig W, Bacher S, Kumschick S, Pyšek P, Vilà M (2018) More than "100 worst" alien species in Europe. Biological Invasions 20(6): 1611–1621. https://doi.org/10.1007/s10530-017-1651-6
- Nentwig W, Bacher S, Pyšek P, Vilà M, Kumschick S (2016) The generic impact scoring system (GISS): a standardized tool to quantify the impacts of alien species. Environmental Monitoring and Assessment 188(5): e315. https://doi.org/10.1007/s10661-016-5321-4

- Norwegian Ministry of Finance (2014) Principles and requirements for socio-economic analyses Circular R-109/2014. [available in Norwegian only]
- OECD (2018) Cost-Benefit Analysis and the Environment: Further Developments and Policy Use. OECD Publishing, Paris.
- Petrovan SO, Vale CG, Sillero N (2020) Using citizen science in road surveys for large-scale amphibian monitoring: are biased data representative for species distribution? Biodiversity and Conservation 29(6): 1767–1781. https://doi.org/10.1007/s10531-020-01956-0
- Pocock MJO, Chandler M, Bonney R, Thornhill I, Albin A, August T, Bachman S, Brown PMJ, Cunha DGF, Grez A, Jackson C, Peters M, Rabarijaon NR, Roy HE, Zaviezo T, Danielsen F (2018) Chapter Six – A Vision for Global Biodiversity Monitoring With Citizen Science. In: Bohan DA, Dumbrell AJ, Woodward G, Jackson M (Eds) Advances in Ecological Research. Academic Press, 169–223. https://doi.org/10.1016/bs.aecr.2018.06.003
- Powell KI, Chase JM, Knight TM (2011) A synthesis of plant invasion effects on biodiversity across spatial scales. American Journal of Botany 98(3): 539–548. https://doi.org/10.3732/ ajb.1000402
- Pyšek P, Hulme PE, Simberloff D, Bacher S, Blackburn TM, Carlton JT, Dawson W, Essl F, Foxcroft LC, Genovesi P, Jeschke JM, Kühn I, Liebhold AM, Mandrak NE, Meyerson LA, Pauchard A, Pergl J, Roy HE, Seebens H, Kleunen M van, Vilà M, Wingfield MJ, Richardson DM (2020) Scientists' warning on invasive alien species. Biological Reviews 95(6): 1511–1534. https://doi.org/10.1111/brv.12627
- Pyšek P, Richardson DM (2010) Invasive Species, Environmental Change and Management, and Health. Annual Review of Environment and Resources 35(1): 25–55. https://doi. org/10.1146/annurev-environ-033009-095548
- Reaser JK, Burgiel SW, Kirkey J, Brantley KA, Veatch SD, Burgos-Rodríguez J (2020a) The early detection of and rapid response (EDRR) to invasive species: a conceptual framework and federal capacities assessment. Biological Invasions 22(1): 1–19. https://doi.org/10.1007/s10530-019-02156-w
- Reaser JK, Simpson A, Guala GF, Morisette JT, Fuller P (2020b) Envisioning a national invasive species information framework. Biological Invasions 22(1): 21–36. https://doi. org/10.1007/s10530-019-02141-3
- Rejmánek M, Pitcairn MJ (2002) When is eradication of exotic pest plants a realistic goal? In: Veitch CR, Clout MN (Eds) Proceedings of the International Conference on Eradication of Island Invasive Species, IUCN SSC Invasive Species Specialist Group, Gland, 249–253.
- Roberts M, Cresswell W, Hanley N (2018) Prioritising Invasive Species Control Actions: Evaluating Effectiveness, Costs, Willingness to Pay and Social Acceptance. Ecological Economics 152: 1–8. https://doi.org/10.1016/j.ecolecon.2018.05.027
- Sandvik H, Hilmo O, Finstad AG, Hegre H, Moen TL, Rafoss T, Skarpaas O, Elven R, Sandmark H, Gederaas L (2019) Generic ecological impact assessment of alien species (GEIAA): the third generation of assessments in Norway. Biological Invasions 21(9): 2803–2810. https:// doi.org/10.1007/s10530-019-02033-6
- Sandvik H, Hilmo O, Henriksen S, Elven R, Åsen PA, Hegre H, Pedersen O, Pedersen PA, Solstad H, Vandvik V, Westergaard KB, Ødegaard F, Åström S, Elven H, Endrestøl A,

Gammelmo Ø, Hatteland BA, Solheim H, Nordén B, Sundheim L, Talgø V, Falkenhaug T, Gulliksen B, Jelmert A, Oug E, Sundet J, Forsgren E, Finstad A, Hesthagen T, Nedreaas K, Wienerroither R, Husa V, Fredriksen S, Sjøtun K, Steen H, Hansen H, Hamnes IS, Karlsbakk E, Magnusson C, Ytrehus B, Pedersen HC, Swenson JE, Syvertsen PO, Stokke BG, Gjershaug JO, Dolmen D, Kjærstad G, Johnsen SI, Jensen TC, Hassel K, Gederaas L (2020) Alien species in Norway: Results from quantitative ecological impact assessments. Ecological Solutions and Evidence 1(1): e12006. https://doi.org/10.1002/2688-8319.12006

- Sandvik H, Saether BE, Holmern T, Tufto J, Engen S, Roy H (2012) Generic ecological impact assessments of alien species in Norway: A semi-quantitative set of criteria. Biodiversity and Conservation 22. https://doi.org/10.1007/s10531-012-0394-z
- Seebens H, Blackburn TM, Dyer EE, Genovesi P, Hulme PE, Jeschke JM, Pagad S, Pyšek P, Kleunen M van, Winter M, Ansong M, Arianoutsou M, Bacher S, Blasius B, Brockerhoff EG, Brundu G, Capinha C, Causton CE, Celesti-Grapow L, Dawson W, Dullinger S, Economo EP, Fuentes N, Guénard B, Jäger H, Kartesz J, Kenis M, Kühn I, Lenzner B, Liebhold AM, Mosena A, Moser D, Nentwig W, Nishino M, Pearman D, Pergl J, Rabitsch W, Rojas-Sandoval J, Roques A, Rorke S, Rossinelli S, Roy HE, Scalera R, Schindler S, Štajerová K, Tokarska-Guzik B, Walker K, Ward DF, Yamanaka T, Essl F (2018) Global rise in emerging alien species results from increased accessibility of new source pools. Proceedings of the National Academy of Sciences 115(10): e2264–e2273. https://doi.org/10.1073/pnas.1719429115
- Smith AL, Bazely DR, Yan N (2014) Are legislative frameworks in Canada and Ontario up to the task of addressing invasive alien species? *Biological Invasions* 16(7): 1325–1344. https:// doi.org/10.1007/s10530-013-0585-x
- Vane M, Runhaar HAC (2016) Public support for invasive alien species eradication programs: insights from the Netherlands. Restoration Ecology 24(6): 743–748. https://doi. org/10.1111/rec.12379
- Verbrugge LNH, Dawson MI, Gettys LA, Leuven, 4 RSEW, Marchante H, Marchante E, Petri Nummi P, Rutenfrans AHM, Schneider K, Vanderhoeven S (2021) Novel tools and best practices for education about invasive alien species. Management of Biological Invasions 12(1): 8–24. https://doi.org/10.3391/mbi.2021.12.1.02
- Vié JC, Hilton-Taylor C, Stuart SN (red. 2009) Wildlife in a changing world. An analysis of the 2008 IUCN Red List of Threatened Species. IUCB, Gland.
- Vilà M, Espinar JL, Hejda M, Hulme PE, Jarošík V, Maron JL, Pergl J, Schaffner U, Sun Y, Pyšek P (2011) Ecological impacts of invasive alien plants: a meta-analysis of their effects on species, communities and ecosystems. Ecology Letters 14(7): 702–708. https://doi. org/10.1111/j.1461-0248.2011.01628.x
- Vila M, Hulme PE (2017) Impact of Biological Invasions on Ecosystem Services, Springer. https://doi.org/10.1007/978-3-319-45121-3
- Westbrooks RG (2004) New Approaches for Early Detection and Rapid Response to Invasive Plants in the United States. Weed Technology 18(sp1): 1468–1471. https://doi. org/10.1614/0890-037X(2004)018[1468:NAFEDA]2.0.CO;2

- Westphal MI, Browne M, MacKinnon K, Noble I (2008) The link between international trade and the global distribution of invasive alien species. Biological Invasions 10(4): 391–398. https://doi.org/10.1007/s10530-007-9138-5
- Zhou Q, Wang Y, Li X, Liu Z, Wu J, Musa A, Ma Q, Yu H, Cui X, Wang L (2020) Geographical distribution and determining factors of different invasive ranks of alien species across China. Science of The Total Environment 722: e137929. https://doi.org/10.1016/j.scitotenv.2020.137929

Supplementary material I

Table S1

Authors: Rakel Blaalid, Kristin Magnussen, Nina Bruvik Westberg, Ståle Navrud Data type: table

- Explanation note: List over all species included in the analysis with additional risk categories.
- Copyright notice: This dataset is made available under the Open Database License (http://opendatacommons.org/licenses/odbl/1.0/). The Open Database License (ODbL) is a license agreement intended to allow users to freely share, modify, and use this Dataset while maintaining this same freedom for others, provided that the original source and author(s) are credited.

Link: https://doi.org/10.3897/neobiota.68.62122.suppl1