PHYSICAL REVIEW C 90, 024901 (2014)

Rotation in an exact hydrodynamical model

L. P. Csernai and D. J. Wang

Institute of Physics and Technology, University of Bergen, Allegaten 55, 5007 Bergen, Norway

T. Csörgő

Wigner Research Center for Physics, P. O. Box 49, H-1121 Budapesti 114, Hungary (Received 27 March 2014; revised manuscript received 7 July 2014; published 1 August 2014)

We study an exact and extended solution of the fluid dynamical model of heavy ion reactions and estimate the rate of slowing down of the rotation due to the longitudinal and transverse expansion of the system. The initial state parameters of the model are set on the basis of a realistic (3 + 1)-dimensional fluid dynamical calculation at TeV energies, where the rotation is enhanced by the buildup of the Kelvin-Helmholtz instability in the flow.

DOI: 10.1103/PhysRevC.90.024901 PACS number(s): 25.75.-q, 24.70.+s, 47.32.Ef

I. INTRODUCTION

In peripheral heavy ion collisions the system has angular momentum. It has been shown in hydrodynamical computations that this leads to a large shear and vorticity [1]. Furthermore when the quark-gluon plasma (QGP) is formed with low viscosity [2], interesting new phenomena may occur like rotation [3], or turbulence, which shows up in the form of a starting Kelvin-Helmholtz instability (KHI) [4,5].

Surprisingly, the effects arising from the nonvanishing initial angular momentum in fireball hydrodynamics can be studied with the help of exact and explicit, analytic solutions of the equations of hydrodynamics. The pioneers to the application of the hydrodynamical method to high energy particle and nuclear collisions initially neglected the effects from the nonvanishing angular momentum: Belenkij and Landau [6] considered the 1+1 dimensional explosion of a nonexpanding region of very high energy density, while Hwa [7] and Bjorken considered [8] a boost-invariant, already asymptotic expansion such as the initial condition of a (1+1)-dimensional expansion governed by relativistic hydrodynamics.

However, if the collision of two protons or two heavy ions is not exactly head-on, there is a nonvanishing initial angular momentum present in the initial conditions, which was for a long time neglected. However, rather recently, numerical investigations of relativistic hydrodynamics [1-5], as well as exact and explicit analytic solutions of relativistic and nonrelativistic hydrodynamics, were found for rotating fluids [9,10]. It took 35 years after the publication of the first exact, nonrotational solution in a similar class [11] to find and publish rotating solutions of the hydrodynamics, a long road with lots of surprises and unexpected turns, that were recently briefly summarized in Ref. [10]. In Ref. [12], the anti-de Sitter/ conformal field theory (AdS/CFT) holography method is used to study the QGP created in heavy ion collisions. The authors chose two types of velocity profiles, which do not favor instability classically, and they used the planar black hole geometry to compute the fluid shear by using parameters predicted in Ref. [4]. The discussion shows that for the two clasically stable configurations in the holographic model instability develops very slowly for lower chemical potentials,

but turbulence may still exist for high chemical potentials. The finding of these rotating solutions started to shed more light on the effects of rotation, which plays a very important role [13] in shaping the events in astrophysical, hydrodynamically evolving systems, in turbulence, or in eddy and vortex formation in fluid dynamics. This is the motivatation for the subject of the present paper, which evaluates numerically some of the important characteristics of the fireball (like the size of the fireball along the axis of rotation and the size of the fireball in the plane perpendicular to the rotation) for quasirealistic initial conditions and compares it with the case when the initial angular momentum is negligible, or is neglected.

Based on Ref. [4] we can extract some basic parameters of the rotation obtained with the fluid dynamical model numerical Particle in Cell Relativistic (PICR). These parameters are extracted from model calculations of Pb + Pb collisions at $\sqrt{s_{NN}} = 2.76A$ TeV and at the impact parameter of $b = 0.7b_{\rm max}$, with high resolution and thus small numerical viscosity. Thus, in this collision the KHI occurs and enhances rotation at intermediate times, because the turbulent rotation gains energy from the original shear flow. The turbulent rotations lead to a rotation profile where the rotation of the external regions lags behind the rotation of the internal zones. This is a typical growth of the KHI. See Table I.

The initial angular momentum of the system is large, $L_v =$ $-1.05 \times 10^4 \hbar$ in a midperipheral collision. This arises from the precollision state. In Refs. [1,3,4] the same initial state (IS) model is used before the PICR fluid dynamical model is started. The IS model [14,15] describes the first 4 fm/c time period after the moment when the Lorentz contracted, thin projectile and target slabs [like in the Color-glass Condensate (CGC) model] penetrate each other. The matter is then divided into longitudinally (z-directed) expanding (fire)streaks. The [x,y]transverse plane is divided into surface elements according to the resolution of the PICR model, and each element belongs to one streak. The streak expansion is described in a one-dimensional classical Yang-Mills field, spanned by the color charges at the two ends of the streak. This field slows down the expansion due to the large string-rope tension. The IS dynamics satisfies the momentum conservation streak by streak, and this way the total angular momentum of the IS is also exactly conserved. During the IS model

TABLE I. Time dependence of some characteristic parameters of the fluid dynamical calculation presented in Ref. [4]. R is the average transverse radius ($R \approx \sqrt{XZ}$); Y is the length of the system in the direction of the axis of the rotation y; θ is the polar angle of the rotation of the interior region of the system measured versus the z directed, beam axis, of the reaction plane, [x,z] plane; \dot{R} and \dot{Y} are the speeds of expansion in radial and rotational axis directions; and ω is the angular velocity of the internal region of the matter during the collision.

$t \pmod{t}$	Y (fm)	Ϋ́ (c)	θ (rad)	R (fm)	Ř (c)	ω (c/fm)
0.0	4.38	0.90	0.000	3.68	0.60	0.0175
2.0	6.18	0.88	0.035	4.87	0.84	0.0350
4.0	7.91	0.84	0.105	6.56	0.97	0.0520
6.0	9.54	0.80	0.209	8.49	0.86	0.0700
8.0	11.09	0.76	0.349	10.21	0.81	0.0350

the dynamics is one dimensional (1D) (z), with z-directed velocities only, but the expansion is different in different transverse points.

After 4 fm/c of the IS model, local equilibrium is reached and the PICR (3+1)D fluid dynamical model starts (with t=0 fm/c fluid dynamical model time). Then, due to the fluid dynamical development and equilibration, the x-directed velocity starts to increase and the average of the z-directed velocity decreases. This way the angular momentum is exactly conserved in the (3+1)D fluid dynamical calculation. Thus the x-directed velocity or otherwise the rotation in the horizontal plane starts up delayed. This is a fully realistic model of the initial longitudinally transparent nonequilibrium dynamics and the subsequent equilibration of rotation on a larger scale [4].

As the initial conditions and initial times in the exact model and in the PICR (3 + 1)D model are not identical we have matched the time coordinates such that $t_{\rm exact} = 0$ fm/c in the exact model corresponds to t = 3 fm/c in the full (3 + 1)D calculation.

If we compare the rotation of the horizontal plane (xdirected velocity) only, then the PICR model and the exact model are becoming similar at t = 6 ($t_{\text{exact}} = 3$) fm/c and after (see Tables I and II). If however, we estimate the average of the z-directed velocity also, and consider then the average of the x- and z-directed velocities, the two models are becoming similar already at t = 4 ($t_{\text{exact}} = 1$) fm/c and after. Thus, the applicability of the exact model with the parameters chosen here, starts approximately after t = 5 fm/c on the time scale of the PICR model. The radius, R, parameters are matched to each other in the two models so that in the (3 + 1)D model at the same time moments, t = 5 and 8 fm/c, the radii are 8.49 and 10.21 fm for a sharp matter surface, while in the exact model the corresponding radii are 3.97 and 5.36 fm, respectively (i.e., about half of the previous values) but these represent the width parameter of an infinite Gaussian matter distribution.

The initial part of the (3 + 1)D model describes the equilibration of the rotational flow from the initial shear flow; the rotation then leads to a maximal, azimuthally averaged angular

TABLE II. Time dependence of characteristic parameters of the exact fluid dynamical model [10]. R is the transverse radius, Y is the (rotation-axis-directed) length of the system, \dot{R} and \dot{Y} are the speed of expansion in transverse and axis directions, θ is the angle of rotation, and ω is the angular velocity of the matter.

$t \pmod{t}$	Y (fm)	; (с)	θ (rad)	R (fm)	Ř (c)	ω (c/fm)
1.0	4.349	0.393	0.135	2.852	0.441	0.115
2.0	4.776	0.458	0.235	3.360	0.567	0.083
3.0	5.258	0.503	0.307	3.970	0.646	0.059
4.0	5.777	0.534	0.358	4.642	0.696	0.044
5.0	6.322	0.555	0.397	5.356	0.729	0.033
6.0	6.886	0.571	0.426	6.096	0.752	0.025
7.0	7.462	0.582	0.449	6.856	0.767	0.020
8.0	8.049	0.591	0.467	7.629	0.779	0.016

velocity. Then the system expands and the angular velocity decreases. The exact model, assuming uniform rotation, can only describe this second phase of the process. It is important to mention that the KHI facilitates the equilibration and speed up of the rotation and leads to an earlier and bigger maximal angular velocity. In this case the applicability of the exact model is more extended in time and spans the range between the equilibration of the rotation and the freeze-out. At lower beam energies and small impact parameters (i.e., at lover angular momentum) the time span of the applicability of the exact model should be tested separately.

We want to use these fluid dynamical calculations to test a new family of exact rotating solutions [10], which may provide more fundamental insight to the interaction between the rotation and the expansion of the system. This model offers a few possible variations; here we chose the version 1A to test. We change the axis labeling of Ref. [10], so that the axis of the rotation is y while the transverse plane of the rotation is the [x,z] plane. Thus the values extracted from the results of the fluid dynamical model [4] should take this into account. The initial radius parameter, R, corresponds to the system size in the x or z direction in the hydrodinamical model, and we assume an x, z symmetry in the exact model. The rotation axis is the y axis in the hydrodinamical model and now also in the exact model. The exact model assumes azimuthal symmetry, so it cannot describe the beam-directed elongation of the system, but this is arises from the initial beam momentum, and we intend to describe the rotation of the interior part of the reaction plane and the rotation there.

In Sec. II we recapitulate some of the central results of Ref. [10] for clarity and so that the paper is self-contained. New studies start in Sec. III.

II. FROM THE EULER EQUATION TO SCALING

In Ref. [10] it is assumed that the temperature and the density have time-independent distributions with respect to a scaling variable: $s = r_x^2/X^2 + r_y^2/Y^2 + r_z^2/Z^2$. Now instead we assume azimuthal symmetry and thus use the corresponding cylindrical coordinates instead of (x, y, z). However, we

also use the coordinates in length dimension, $(r_{\rho}, r_{\varphi}, r_{y})$, so

$$r_{\rho} = \rho$$
, $r_{\varphi} = r_{\rho}\varphi$, $r_{y} = y$.

These represent the so-called "out, side, long" directions. The boundary values of these coordinates are then (R, S, Y). The scaling variables can be introduced as

$$s_{\rho} = r_{\rho}^2 / R^2$$
, $s_{\varphi} = r_{\varphi}^2 / S^2$ $s_{y} = r_{y}^2 / Y^2$,

where S is the roll length on the outside circumference, starting from $\varphi_0 = 0$ and $S_0 = 0$ at t_0 , $S = R\varphi$, $\dot{\varphi} = \omega$, and this displacement is orthogonal to the longitudinal and transverse displacements. The internal roll length is $r_{\varphi} = \varphi r_{\rho}$, the corresponding velocity is $v_{\varphi} = \omega r_{\rho}$, and so $v_{\varphi}^2 = \omega^2 r_{\rho}^2$. On the other hand, from the scaling of r_{ρ} , it follows that $r_{\rho}^2 = R^2 s_{\rho}$.

Nevertheless, in case of these scaling variables the distributions of density and temperature, n(s) and T(t,s), should not depend on s_{φ} or r_{φ} , just on the radius and the longitudinal coordinates. Therefore in this work we introduce another scaling variable:

$$s \equiv s_{\rho} + s_{y}$$
.

Our reference frame is then spanned by the directions (r_0, r_ω, r_v) . In this case due to the azimuthal symmetry the derivatives $\partial s/\partial r_{\varphi}$ vanish. In this coordinate system the volume is $V = 2\pi R^2 Y$.

The derivatives $R(t_0)$ and $Y(t_0)$ in this exact model should not equal the ones obtained from the fluid dynamical model. because in the more realistic model the density and velocity profiles do not agree with the exact model's assumptions. Also initially in the realistic fluid dynamical model the angular momentum increases in the central region due to the developing turbulence, while in the exact model it monotonously decreases due to the scaling expansion.

For simplicity we also assume that the equation of state (EoS), $\epsilon = \epsilon(n, p)$, with a constant κ is

$$\epsilon = \kappa p \quad \text{and} \quad p = nT,$$
 (1)

where n is the conserved net baryon charge and T is the temperature.

Now we calculate Eq. (15) in Ref. [10]:

$$n m (\partial_t + \boldsymbol{v} \cdot \nabla) \boldsymbol{v} = -\nabla p . \tag{2}$$

For the variables of this equation we have

$$T = T_0 \left(\frac{V_0}{V}\right)^{1/\kappa} \mathcal{T}(s), \quad n = n_0 \frac{V_0}{V} \nu(s),$$

$$\nu(s) = \frac{1}{\mathcal{T}(s)} e^{-\frac{1}{2} \int_0^s \frac{du}{\mathcal{T}(u)}},$$
(3)

and in addition in Ref. [10] it is assumed that the temperature and the density have time-independent distributions with respect to the scaling variable s.

Thus, for the right-hand side of Eq. (2):

$$\begin{aligned} -\nabla p &= -\nabla nT \\ &= -n_0 \frac{V_0}{V} T_0 \left(\frac{V_0}{V}\right)^{1/\kappa} \nabla e^{-\frac{1}{2} \int_0^s \frac{du}{T(u)}} \end{aligned}$$

$$= -n_0 \frac{V_0}{V} T_0 \left(\frac{V_0}{V}\right)^{1/\kappa} e^{-\frac{1}{2} \int_0^s \frac{du}{T(u)}} \left(-\frac{1}{2}\right) \frac{1}{\mathcal{T}(s)} \nabla s$$

$$= nm Q / V^{\gamma} \left(\frac{r_{\rho}}{R^2} e_{\rho} + \frac{r_y}{Y^2} e_y\right), \tag{4}$$

where $\gamma = 1/\kappa$ and $Q \equiv \frac{T_0 V_0^{\gamma}}{m}$. Using the ρ , φ , and γ coordinates, the rotation would show up as an independent orthogonal term. However, the closed system has no external torque, and the internal force from the gradient of the pressure is radial, which does not contribute to tangential acceleration. The change of the angular velocity arises from the angular momentum conservation in the closed system as a constraint, so we do not have to derive additional dynamical equations to describe the evolution of the rotation.

Now for the left-hand side of Eq. (2), the velocity, v = $v(t,r_{\rho},r_{\varphi},r_{\nu})$, scales as

$$\boldsymbol{v} = v_{\rho} \boldsymbol{e}_{\rho} - v_{\varphi} \boldsymbol{e}_{\varphi} + v_{y} \boldsymbol{e}_{y} = \frac{\dot{R}}{R} r_{\rho} \boldsymbol{e}_{\rho} - \omega r_{\rho} \boldsymbol{e}_{\varphi} + \frac{\dot{Y}}{Y} r_{y} \boldsymbol{e}_{y}.$$
 (5)

Let us first calculate the time derivatives for the components (see, e.g., Ref. [16]):

$$\partial_t v_{\rho} = \left[\left(\frac{\ddot{R}}{R} - \frac{\dot{R}^2}{R^2} \right) - \omega^2 \right] r_{\rho},
\partial_t v_{\varphi} = -\omega \frac{\dot{R}}{R} r_{\rho}, \quad \partial_t v_{y} = \left[\frac{\ddot{Y}}{Y} - \frac{\dot{Y}^2}{Y^2} \right] r_{y}.$$
(6)

The other term of the comoving derivative gives

$$(\boldsymbol{v}\cdot\nabla)\boldsymbol{v} = \frac{\dot{R}^2}{R^2}r_{\rho}\boldsymbol{e}_{\rho} + \omega\frac{\dot{R}}{R}r_{\rho}\boldsymbol{e}_{\varphi} + \frac{\dot{Y}^2}{Y^2}r_{z}\boldsymbol{e}_{z}.$$
 (7)

Adding Eqs. (6) and (7) we get

$$mn(\partial_t + \boldsymbol{v} \cdot \nabla) v_\rho = mn[(\ddot{R}/R) - \omega^2] r_\rho,$$

$$mn(\partial_t + \boldsymbol{v} \cdot \nabla) v_z = mn(\ddot{Y}/Y) r_z.$$
(8)

Then the equality of the right-hand side and the left-hand side of the Euler equation (2) leads to the ordinary differential equations. Multiplying the two nonvanishing equations with R^2 and Y^2 , respectively, yields

$$R\ddot{R} - W/R^2 = Y\ddot{Y} = \frac{T_0}{m} \left(\frac{V_0}{V}\right)^{\gamma},\tag{9}$$

where $W \equiv \omega_0^2 R_0^4$. Notice that from the angular momentum conservation $\omega = \omega_0 R_0^2 / R^2$, thus the rotational term, $R^2 \omega^2$ in the equation, takes the form W/R^2 .

Notice that due to the EoS the pressure is proportional to the baryon density n, just like the right-hand side of the Euler equation; therefore the equation of motion does not depend on n or n_0 .

III. CONSERVATION LAWS

If we want to calculate the energy of the whole system, then we should actually integrate it for the whole volume, V. Thus, not only the scaling of $\mathbf{v} = (v_{\rho}, v_{\varphi}, v_{z})$ but the particle density distribution n(s) will also play a role.

The rotational energy at the surface is $\mathcal{E}_{\text{Side}} \equiv \frac{1}{2}m\dot{S}^2 =$ $\frac{1}{2}mR^2\omega^2$, and if we express ω via ω_0 using the relation $\omega = \omega_0 R_0^2/R^2$, then $\mathcal{E}_{\text{Side}} = W/R^2$, i.e., just as before. The expansion energy at the surface is $\mathcal{E}_{\text{Out}} \equiv \frac{1}{2} m \dot{R}^2$, and for the longitudinal direction, $\mathcal{E}_{\text{Long}} \equiv \frac{1}{2} m \dot{Y}^2$.

For the interior we can calculate the radial and longitudinal expansion velocities and the corresponding kinetic energies, as well as the kinetic energy of the rotation. In the evaluation of the internal and kinetic energies the radial and longitudinal density profiles of the system should be taken into account.

We now assume that the temperature profile is flat, and consequently the density profiles are Gaussian and separable [17]. With this approximation the different integrated energies are calculated. The boundary of the spatial integrals can be set to infinity or to finite values $(s_{\rho M}, s_{y M})$ as well. To be consistent with the earlier exact model results we integrate now to infinity, the integrals are finite.

Adding up the kinetic energies yields

$$E_K = \frac{1}{2} m N_B (\alpha^2 \dot{R}^2 + \alpha^2 R^2 \omega^2 + \beta^2 \dot{Y}^2), \tag{10}$$

where $\alpha^2 \equiv 4\sqrt{2} C_n I_B(\frac{1}{2} s_{yM}) I_C(\frac{1}{2} s_{\rho M})$ and $\beta^2 \equiv 4\sqrt{2} C_n I_A(\frac{1}{2} s_{\rho M}) I_D(\frac{1}{2} s_{yM})$, where $C_n = 1/[2\sqrt{2} I_A(0.5 s_{\rho M}) I_B(0.5 s_{yM})]^{-1}$

 $1/[2\sqrt{2} I_A(0.5s_{\rho M}) I_B(0.5s_{y M})]^{-1}$ Now we extend the boundaries to infinity; thus $\alpha^2=2$ and $\beta^2=1$.

Here α^2 and β^2 are time independent, because they depend on the scaling variables only. If we divide this result by the conserved baryon charge, N_B , we get

$$\frac{E_K}{N_R} = \frac{1}{2} m [\alpha^2 (\dot{R}^2 + R^2 \omega^2) + \beta^2 \dot{Y}^2]. \tag{11}$$

Based on the EoS $\epsilon = \kappa p = \kappa nT$, one can calculate the compression energy also based on the density profiles of n(s) and $\epsilon(s) = \kappa n(s)T$. Here we made the same simplifying assumptions on the density profiles as before.

Then volume integrated internal energy and net baryon charge will have the same density profile, normalized to N_B :

$$E_{\text{int}} = \kappa \int p dV = \kappa \int nT dV = \kappa N_B T_0 (V_0/V)^{\gamma} C_n$$

$$\times \frac{1}{V} 2\pi R^2 Y \int_0^{s_{yM}} \int_0^{s_{\rho M}} v(s) ds_{\rho} \frac{ds_y}{\sqrt{s_y}}$$

$$= \kappa N_B T_0 (V_0/V)^{\gamma} = \kappa T_0 \left(\frac{V_0}{V}\right)^{\gamma}, \qquad (12)$$

where C_n is the normalization constant.

IV. REDUCTION TO A SINGLE DIFFERENTIAL EQUATION

Now following the method of Ref. [17], we study the following combination:

$$\mathcal{F} = \frac{1}{2}\partial_t^2(\alpha^2 R^2 + \beta^2 Y^2) = \partial_t(\alpha^2 R \dot{R} + \beta^2 Y \dot{Y})$$
$$= \alpha^2 \dot{R}^2 + \beta^2 \dot{Y}^2 + \alpha^2 R \ddot{R} + \beta^2 Y \ddot{Y}. \tag{13}$$

$$^{1}I_{A}(u)=1-\exp(-u),\ I_{B}(u)=\sqrt{\pi}\ \Phi(\sqrt{u}\),\ I_{C}(u)=1-(1+u)\exp(-u),\ I_{D}(u)=rac{\sqrt{\pi}}{2}\Phi(\sqrt{u})-\sqrt{u}e^{-u},\ \text{where}\ \Phi(u)=\exp(u)\equivrac{2}{\sqrt{\pi}}\int_{0}^{u}\exp(-x^{2})\ dx\ [18]$$

Here we used the notation $\partial_t = \frac{\partial}{\partial t}$ and $\partial_t^2 = \frac{\partial^2}{\partial t^2}$. Now we can replace the last two terms, $\alpha^2 R \ddot{R}$ and $\beta^2 Y \ddot{Y}$, by using Eq. (9), i.e., we use the Euler equation (2). Then we obtain

$$\mathcal{F} = \alpha^2 \dot{R}^2 + \beta^2 \dot{Y}^2 + \alpha^2 \frac{W}{R^2} + (\alpha^2 + \beta^2) \frac{Q}{(2\pi R^2 Y)^{\gamma}}, \quad (14)$$

On the other hand from the *energy conservation*, $E_{\text{tot}} = E_k + E_{\text{int}}$, we get that

$$\frac{E_{\text{tot}}}{N_R m} = \frac{1}{2} \left[\alpha^2 \dot{R}^2 + \beta^2 \dot{Y}^2 + \alpha^2 \frac{W}{R^2} + \frac{2\kappa Q}{(2\pi R^2 Y)^{\gamma}} \right], \quad (15)$$

where we used the EoS and thus the parameter κ now appears in the expression of the energy.

Now, if our EoS is such that

$$\kappa = (\alpha^2 + \beta^2) / 2, \tag{16}$$

then $\mathcal{F} = 2E_{\text{tot}}/(N_B m) = \text{const.}$, and in the same type of calculation as in Ref. [17], we can introduce

$$U^{2}(t) \equiv \alpha^{2} R^{2}(t) + \beta^{2} Y^{2}(t), \tag{17}$$

which satisfies

$$\partial_t^2(\alpha^2 R^2 + \beta^2 Y^2) = \partial_t^2 U^2(t) = 2\mathcal{F}.$$
 (18)

Thus, the solution of Eq. (18), can be parametrized as

$$U^{2}(t) = A(t - t_{0})^{2} + B(t - t_{0}) + C,$$
(19)

where

$$A = \alpha^2 \dot{R}_0^2 + \beta^2 \dot{Y}_0^2 + \alpha^2 W / R_0^2 + (\alpha^2 + \beta^2) \frac{T_0}{m},$$

$$B = 2\alpha^2 R_0 \dot{R}_0 + 2\beta^2 Y_0 \dot{Y}_0,$$
(20)

$$C = \alpha^2 R_0^2 + \beta^2 Y_0^2$$
.

Let us take one of the Euler equations from Eq. (9),

$$\ddot{Y} = \frac{Q}{Y(2\pi R^2 Y)^{\gamma}} \,, \tag{21}$$

and express R^2 in terms of $U^2(t)$, which is known based on the energy conservation:

$$R^{2}(t) = (U^{2}(t) - \beta^{2} Y^{2})/\alpha^{2}.$$
 (22)

This leads to a second-order differential equation for Y(t):

$$\ddot{Y} = \frac{\alpha^{2\gamma} Q}{Y\{2\pi Y[U^2(t) - \beta^2 Y^2]\}^{\gamma}} = f(Y, t), \tag{23}$$

which can be solved. Then R(t) and $\dot{R}(t)$ are given by Eqs. (22) and (14), respectively.

In the main steps we followed Ref. [17]; however it turned out that the modified last step of the method provides a more straightforward solution. We show that the model provides an excellent and simple semianalytic tool to study the effects and consequences of an expanding and rotating system.

We used the Runge Kutta [19] method to solve this differential equation. We need the constants Q and W as well as the initial conditions for R and Y.

Based on the fluid dynamical model calculation results, presented in Table I, we chose the following parameters:

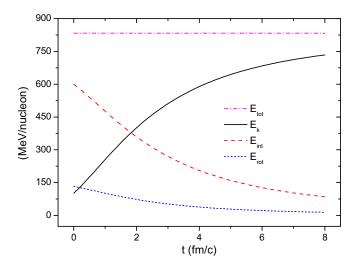


FIG. 1. (Color online) The time dependence of the kinetic energy of the expansion, E_K , of the internal energy, $E_{\rm int}$, and the rotational energy, $E_{\rm rot}$, per nucleon in the exact model with the initial conditions described above. The kinetic energy of the expansion is increasing, at the cost of the decreasing internal energy and the slower decreasing rotational energy. The rotational energy is decreasing to half of the initial one in 2.1 fm/c.

 $T_0 = 250 \text{ MeV}, m = 939.57 \text{ MeV}, \text{ and } \omega_0 = 0.15 \text{ c/fm}.$ For the internal region we take the initial radius parameters as $R_0 =$ 2.5 fm and $\dot{R} = 0.25 c$, and we disregard the larger extension in the beam direction, because our model is azimuthally symmetric and because the beam-directed large elongation is a consequence of the initial beam-directed momentum excess, which is converted into rotation in the course of the initial equilibration only. In this exact model the rotation axis, denoted by Y, corresponds to the out of plane, y direction in the fluid dynamical model (and not to the beam direction). Due to the eccentricity at finite impact parameters, with an almond-shaped profile, the initial out of plane size is larger than the in plane transverse size, so we chose $Y_0 = 4.0$ fm and $\dot{Y} = 0.3 c$. Because the exact solution is able to describe the monotonic expansion, and so the steady decrease of the rotation, we start from an initial angular velocity higher than that shown by the fluid dynamical model, PICR, because the angular velocity was measured versus the horizontal plane where the angular velocity starts from zero.

With these initial parameters the exact model yields a dynamical development shown in Table II. According to expectations the radius, R, and the axis directed size, Y, are increasing, the angular velocity, ω decreases, The total energy is conserved, while the kinetic energy of expansion is increasing, and that of the rotation and internal energy are decreasing. See Fig. 1.

The change of the expansion velocity is shown in Fig. 2. The expansion velocity is increasing in both directions. While in the axis, y, direction the velocity increases from 0.4 to 0.5 c in 8 fm/c time, the radial expansion increases faster, in part due to the centrifugal force from the rotation. The radial expansion velocity increases by nearly 10% due to the rotation, which is significant, while the expansion in the direction of the axis

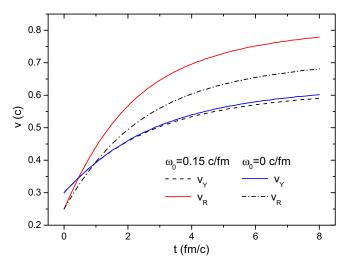


FIG. 2. (Color online) The time dependence of the velocity of expansion in the transverse radial direction, v_R , and in the direction of the axis of the rotation, v_Y .

of rotation is hardly changed. In both cases the expansion in the radial direction is large. This is due to the choice of a small initial radius parameter. This exact, perfect fluid model overestimates the radial expansion velocity due to the lack of dissipation and the freeze-out happens earlier than $8 \, \text{fm/}c$ because at this time the size of the system is already reaching $16 \, \text{fm}$ (see Fig. 3) larger than the estimates based on two particle correlation experiments. At the same time, although the rotation is nonrelativistic, the Hubble flow terms are large and the Hubble flows are relativistic. This problem is not new, it is also present in Ref. [15] and in earlier exact models. The radial (directional Hubble) solutions go smoothly over to a relativistic exact solution of hydrodynamics [20]. Because the velocity of rotation decreases faster asymptotically than

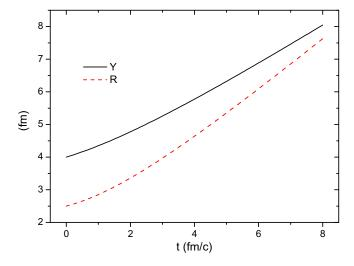


FIG. 3. (Color online) The time dependence of the radial, R, and the y-axis-directed size, Y, of the expanding system. As the y directed velocity is initially larger and its change is relatively smaller the change of the rate of increase is hardly visible.

the Hubble flow, the rotation is not expected to influence essentially the asymptotic relativistic behavior of the flow.

The more rapid velocity change arises partly from the centrifugal acceleration of the rotation, but also from the fact that the initially smaller transverse size increases faster in the direction of equal sizes in both directions. See Fig. 3.

V. CONCLUSIONS

In conclusion, the exact model can be well realized with parameters extracted from detailed, high-resolution, 3+1D relativistic fluid dynamical model calculations with the PICR code. The exact model describes a system with with one single, uniform ω representing the whole matter at a given moment of time. Depending on the impact parameter, the system size, the beam energy, and the transport properties, the uniform flow can develop from the initial shear flow at different times. It is important to know when this time is reached in a collision and with which parameters. Then this will enable us to conclude about the material parameters and the equilibration dynamics. The exact model provides us with a simple and straightforward tool to give a precise estimate about the time moment when the rotation equilibrated and the parameters of the matter at that moment.

The exact model can be used as a tool, when the rotations can be detected at freeze-out. Then it provides an estimate of the rate of decrease of angular speed and rotational energy due to the expansion in an explosively expanding system. This indicates that the effects of rotation can be observable in case of rapid freeze-out and hadronization, and the rate of conversion from rotational energy to expansion can be studied in detail depending on the parameters of the model.

At the same time these studies also show that the initial rotation is also influencing the rate of decrease of rotation. Here especially the enhancement of the initial rotation due to the KHI is essential, although this is a special (3+1)D instability, which in itself cannot be included in the exact rotational model. Still the presence of the KHI is essential to generate the rotation, and thus the observation of the rotation is strongly connected to the evolving turbulent instability in low-viscosity QGP.

Due to the difference of the time evolution between the numerical and the exactly solvable hydrodynamical models at early times one expects that the predictions of the two models in the sector of penetrating probes (dilepton spectrum, direct photon spectra, elliptic flow, Hanbury Brown and Twiss effect) will be different and these differences later on can be used to explore the mechanism of equilibration.

ACKNOWLEDGMENTS

Enlightening discussions with Weibing Deng are gratefully acknowledged. This research was partially supported by the Hungarian OTKA under Grant No. NK101438.

- L. P. Csernai, V. K. Magas, and D. J. Wang, Phys. Rev. C 87, 034906 (2013).
- [2] L. P. Csernai, J. I. Kapusta, and L. D. McLerran, Phys. Rev. Lett. **97**, 152303 (2006).
- [3] L. P. Csernai, V. K. Magas, H. Stöcker, and D. D. Strottman, Phys. Rev. C 84, 024914 (2011).
- [4] L. P. Csernai, D. D. Strottman, and Cs. Anderlik, Phys. Rev. C 85, 054901 (2012).
- [5] D. J. Wang, Z. Néda, and L. P. Csernai, Phys. Rev. C 87, 024908 (2013).
- [6] S. Z. Belenkii and L. D. Landau, Usp. Fiz. Nauk 56, 309 (1955)[Nuovo Cimento Suppl. 3, 15 (1956)].
- [7] R. C. Hwa, Phys. Rev. D 10, 2260 (1974).
- [8] J. D. Bjorken, Phys. Rev. D 27, 140 (1983).
- [9] M. I. Nagy, Phys. Rev. C 83, 054901 (2011).
- [10] T. Csörgő and M. I. Nagy, Phys. Rev. C 89, 044901 (2014).
- [11] J. P. Bondorf, S. I. A. Garpman, and J. Zimányi, Nucl. Phys. A 296, 320 (1978).
- [12] B. McInnes and E. Teo, Nucl. Phys. B 878, 186 (2014).
- [13] B. McInnes, arXiv:1403.3258.

- [14] V. K. Magas, L. P. Csernai, and D. D. Strottman, Phys. Rev. C 64, 014901 (2001).
- [15] V. K. Magas, L. P. Csernai, and D. D. Strottman, Nucl. Phys. A 712, 167 (2002).
- [16] Horst Stöcker, *Taschenbuch Der Physik* (Verlag Harri Deutsch, Frankfurt am Main, 2000), section 1.3.2 /6d.
- [17] S. V. Akkelin, T. Csörgő, B. Lukács, Yu. M. Sinyukov, and M. Weiner, Phys. Lett. B 505, 64 (2001); T. Csörgő, Acta Phys. Pol., B 37, 483 (2006).
- [18] M. Abramowitz and I. A. Stegun, Handbook of Mathematical Functions (Dover, New York, 1965), 6.5.2;
 I. S. Gradstein and I. M. Ryzhik, Table of Integrals, Series, and Products (Academic Press, San Diego, 1994), 3.321/2, 3.361/1, 3.381/1, 8.250/1, 8.251/1, 8.350/1, and 8.354/1.
- [19] W. E. Boyce and R. C. DiParma, Elementary Differential Equations and Boundary Value Problems (Wiley, New York, 1997).
- [20] T. Csörgő, L. P. Csernai, Y. Hama, and T. Kodama, Heavy Ion Phys. **A21**, 73 (2004), arXiv:nucl-th/0306004v1.