THE CHALLENGE FROM WITHIN: A MULTILEVEL ANALYSIS OF ETHNIC SEPARATIST DEMANDS, 1990-2003



UNIVERSITY OF BERGEN Department of Comparative Politics

> MASTER THESIS NOVEMBER 2009

CHRISTER MANDAL

ABSTRACT

This thesis aims to identify which factors that explain why ethnic groups raise separatist demands and what factors that are associated with a radicalization or de-radicalization of these demands over time. The topic is important in many respects. Separatist movements have the double potential of making a new state at the expense of breaking an old one and, in the worst case, being the cause of violent conflicts.

The dynamic character of the phenomenon implies that one treats separatist demands as a broad theoretical concept operating along a spectre ranging from moderate to radical demands. I argue that a coherent and broad theoretical framework is needed. First, variables associated with the groups, such as ethnic distinctiveness, size, geographic concentration, political, economic and cultural discrimination, and external sources of power must be assessed. Second, contextual variables associated with the host states, such as institutional power sharing arrangements, regime type, regime durability, and state reputation must also be taken into consideration.

The theoretical framework is comprised of two levels of actors, as the groups constitute sub-units within their host states. I have therefore used a multilevel growth curve regression model to test the theoretical hypotheses. This method of analysis is especially suited for handling a phenomenon that involves a nested data structure. The quantitative analysis was performed on data mainly from the Minorities at Risk and Quality of Government datasets, supplemented by data from Barbara F. Walter and Philip G. Roeder.

The analysis supports the adoption of a two-level theoretical framework: Both factors related to the groups and the states are important for explaining separatist demands. Among the group-level characteristics, I found that political and cultural restrictions influence the likelihood of separatist demands, both positively and negatively. Also, if a group is concentrated geographically, the likelihood of the group becoming separatist is increased. Lastly, if a group has separatist or politically dominant ethnic brethren in neighbouring countries, this influences the likelihood of a group being separatist.

Among the state-level variables, federal systems and autonomy regimes influences the likelihood of separatism. Regime durability also proved to be important, the longer a regime has survived, the more groups relax their demands over time. Finally, presidential systems are associated with a radicalization of separatist demands. What is most striking, both for group- and state-level predictors is that theoretically related variables' effects differ both in positive and negative directions, and with respect to explaining demands at the onset of the analysis as opposed to explaining change in these demands over time.

ACKNOWLEDGEMENTS

The process of writing this thesis has been both interesting and challenging. The process has undeniably had both its ups and downs. Now, when headed for the finish line, I would like to thank everyone who has helped me in one way or the other, and made the process one I will remember definitely most because of its ups!

First, I would like to thank my supervisor Tor Midtbø for firm guidance through the whole process, and especially for his insightful comments on methods and analysis. Thanks to Michael Alvarez for useful feedback on chapter drafts. Also, thanks to Kristin Strømsnes for introducing me to multilevel analysis.

I would also like to thank my fellow students at "Ullaloftet", Jorun, Marte, Ingrid, Bjarte and Martin, for stimulating academic discussions, high levels of social capital and frequent coffee breaks.

Also, I would like to thank Barbara F. Walter for kindly giving me access to her dataset upon request. Through the data building process I also got useful information from others. Thanks to Amy Pate at the Minorities at Risk Project, Erin K. Jenne and Stephen Saideman for answering my questions regarding variables and the coding of MAR data.

I would also like to thank my family for always supporting me. Thanks to Hege, your support means a lot. Finally, thanks to Isak, for letting me play with you when you get home from kindergarten.

Christer Mandal, Bergen, 18th of November 2009

TABLE OF CONTENTS

ABSTRAC	Т	ii
ACKNOW	LEDGEMENTS	iii
TABLE OF	CONTENTS	iv
LIST OF T	ABLES AND FIGURES	vi
1 INT	TRODUCTION	1
1.1	RESEARCH QUESTION AND MOTIVATION: WHY STUDY SEPARATISM?	1
1.2	SCIENTIFIC CONTRIBUTION	2
1.3	STRUCTURE OF THE THESIS	6
	PLAINING SEPARATIST DEMANDS IN A TWO-LEVEL	_
	EWORK	
2.1	DEFINITIONS AND BACKGROUND	
2.1.1	Terminological confusion: How to define separatism?	
2.1.2	Who are the separatists?	
	GROUP-LEVEL THEORIES	
2.2.1	Group traits and characteristics	
2.2.2	Group grievances and motivations	22
2.2.3	Group capacity and strategic power	
2.2.4	Summary of the group-level theories and hypotheses	26
2.3	STATE-LEVEL THEORIES	
2.3.1	Power sharing arrangements	28
2.3.2	Regime type and durability	33
2.3.3	State reputation building	37
2.3.4	Summary of the state-level theories and hypotheses	37
	THOD OF ANALYSIS, DATA AND OPERATIONALIZAT	
	RIABLES	
	RESEARCH DESIGN: A QUANTITATIVE APPROACH	
	METHOD OF ANALYSIS	
3.2.1	The need for a multilevel analysis of separatist demands: Theoretical and statistical mo	
3.2.2	The multilevel linear growth curve model: Logics and construction	
3.2.3	The unconditional model	
3.2.4		
3.2.5	Model estimation, model fit and deviance	
3.3	THE MULTILEVEL DATA	
3.3.1	The Minorities at Risk dataset	
3.3.2	State-level data	

	3.4	OPERATIONALIZATION OF THE DEPENDENT AND INDEPENDENT VARIABLES	
	3.4.1	The dependent variable: the separatism index	
	3.4.2	Group-level variables	
	3.4.3	State-level variables	
4	EM	PIRICAL ANALYSIS AND RESULTS	
	4.1	DESCRIPTIVE STATISTICS	
	4.2	EXPLORATORY ANALYSIS	66
	4.2.1	The unconditional model	
	4.2.2	The intraclass correlation coefficient (ICC)	69
	4.3	EXPLANATORY ANALYSIS: THE CONDITIONAL MODELS	
	4.3.1	The level-1 predictors	
	4.3.2	The level-2 predictors	
	4.3.3	The level-3 predictors	
	4.3.4	The final model	
	4.4	SUMMARY OF THE ANALYSIS	
	4.4.1	Explaining initial separatism score	
	4.4.2	Explaining change in separatist demands	
5	CO	NCLUSION	
	5.1	ANSWERING THE RESEARCH QUESTION	
	5.2	IMPLICATIONS OF MY FINDINGS	
	5.3	SUGGESTIONS FOR FUTURE RESEARCH	
R	EFER	ENCES	

LIST OF TABLES AND FIGURES

TABLES

TABLE 2.1: THE GROUP-LEVEL THEORIES AND HYPOTHESES. 2	27
TABLE 2.2: The state-level theories and hypotheses. 3	38
TABLE 3.1: OVERVIEW OF OBSERVATIONS ACROSS THE THREE TIME PERIODS 4	13
TABLE 3.2: SEPARATISM INDEX SCORE SHEET 5	55
TABLE 3.3: Summary of the predictors at level-1, level-2 and level-3 ϵ	52
TABLE 4.1: Descriptive statistics for the dependent and independent variables ϵ	5 4
TABLE 4.2: THE UNCONDITIONAL MODEL OF AVERAGE INITIAL SEPARATISM SCORE AND AVERAGE TREND RATE.	
	57
TABLE 4.3: MODEL 1: EFFECTS OF LEVEL-1 PREDICTORS OF GROUP GRIEVANCES AND MOTIVATIONS ON INITIAL	
SEPARATISM SCORE	12
TABLE 4.4: LIKELIHOOD RATIO-TEST OF MODEL 1 AND THE	13
TABLE 4.5: MODEL 2: EFFECTS OF LEVEL-2 PREDICTORS OF GROUP GRIEVANCES AND MOTIVATIONS ON INITIAL	
SEPARATISM SCORE AND CHANGE IN SEPARATIST DEMANDS	15
TABLE 4.6: LIKELIHOOD-RATIO TEST OF MODEL 2 VERSUS 7	7
TABLE 4.7: MODEL 3: EFFECTS OF GROUP TRAITS AND CHARACTERISTICS ON INITIAL SEPARATISM SCORE AND	
CHANGE IN SEPARATIST DEMANDS	19
TABLE 4.8: Likelihood-ratio test of Model 3 versus the 8	31
TABLE 4.9: MODEL 4: EFFECTS OF GROUP CAPACITY AND STRATEGIC POWER ON INITIAL SEPARATISM SCORE AND	D
CHANGE IN SEPARATIST DEMANDS	32
TABLE 4.10: LIKELIHOOD-RATIO TEST OF MODEL 4 VERSUS 8	34
TABLE 4.11: MODEL 5: EFFECTS OF POWER SHARING ARRANGEMENTS ON INITIAL SEPARATISM SCORE AND	
CHANGE IN SEPARATIST DEMANDS	35
TABLE 4.12: LIKELIHOOD-RATIO TEST OF MODEL 5 VERSUS 8	37
TABLE 4.13: MODEL 6: EFFECTS OF REGIME TYPE, PRESIDENTIALISM AND REGIME DURABILITY ON INITIAL 8	38
TABLE 4.14: LIKELIHOOD-RATIO TEST OF MODEL 6 VERSUS THE)0
TABLE 4.15: MODEL 7: EFFECT OF STATE REPUTATION BUILDING ON INITIAL SEPARATISM SCORE AND CHANGE 9	<i>)</i> 1
TABLE 4.16: Likelihood-ratio test of Model 7 versus the)2
TABLE 4.17: MODEL 8: THE FINAL MODEL. 9)3
TABLE 4.18: PREDICTORS OF INITIAL SEPARATISM SCORE, DIRECTION OF EFFECTS AND EVALUATION OF	
HYPOTHESES	96
TABLE 4.19: PREDICTORS OF CHANGE IN SEPARATIST DEMANDS, DIRECTION OF EFFECTS AND EVALUATION OF	
HYPOTHESES	98

FIGURES

FIGURE 2.1 THE HIERARCHICAL RELATIONSHIP BETWEEN ETHNIC GROUPS AND STATES.	12
FIGURE 2.2 THE COHERENT THEORETICAL FRAMEWORK OF BOTH GROUP-LEVEL THEORIES AND STATE-LEVEL	
THEORIES	13

1 INTRODUCTION

1.1 Research question and motivation: Why study separatism?

This thesis aims to explore the origins and causal dynamics behind separatist claims. The research question is the following:

Which factors make separatist demands among ethnic minorities more likely, and which factors are associated with either a moderation or radicalization of separatist demands over time?

The relevance of such a research question is apparent. One need only mention recent events like the international recognition of Kosovo's independence in 2008, after prolonged conflicts between the separatist Kosovars and the Serbs, the outbreak of armed violence in South-Ossetia between the Ossetian separatists and the Georgian armed forces during the summer of 2008, and the very recent escalation of armed violence in Sri Lanka between the separatist Tamil Tigers and the Sinhalese government armed forces, which earlier this year forced some 200.000 refugees out of the war zones (Ramesh 2009). Furthermore, the potential consequences of separatist activism are immense.

First, separatism influences the stability of state structures. Ethnic and indigenous groups' claims for self-determination, whether they are aimed at limited autonomy or the creation of a new sovereign state, have reshaped and continue to reshape state structures (Marshall and Gurr 2005).

Secondly (and interrelated), separatist movements often influence the well-being of people. Because of the often violent nature of separatist movements, it produces humanitarian challenges both for the ethnic separatist groups themselves, as well as the larger population.

Thirdly, separatism can (though not always do) result in war. In relative numbers most of the contemporary conflicts in the world are of an intrastate character. Moreover, of a total of twenty-five ongoing armed conflicts in 2008, eighteen of these conflicts were fought over issues concerning territory and self-determination (Harbom, Melander, and Wallensteen 2008: 215). In another words they were *separatist* wars.¹ Additionally, internal instability due to

¹ A whole of seventy-one ethnic groups have waged armed conflicts for autonomy or independence at any time since the 1950s. The long-term trend shows an increase in armed conflicts for self-determinations from eight in the late 1950s to a peak of 40 in the late 1980s. The developmental pattern since then has been a gradual decrease to 25 conflicts in the early 2000s (Marshall and Gurr 2005: 21, 25).

separatist activism in one state quickly spills over the borders, thus causing a larger regional instability.

However, the potential consequences of separatist activism depend on the intensity of the demands, and there are clear differences with respect to separatist groups' end goals. These differences is evident both between ethnic groups residing within the same state and between ethnic groups across states. Whereas some ethnic groups raise radical demands for full political independence or an irredentist reunification with a neighbouring ethnic kin "homeland", other groups raise more moderate demands for regional autonomy. Still other groups raise no separatist demands at all. For instance, what makes countries like Russia or Burma particularly disposed to ethnic separatism? Furthermore, using Russia as an example, why have the Chechens fought a lengthy separatist war against Moscow, while the neighbouring and kindred Avars have not?²

Additionally, there is a dynamic element involved in ethnic separatism. While some groups radicalize their demands over time, other groups moderate their demands. Why has for instance the Kurds in Turkey relaxed their demands for full political independence to more limited demands for greater political rights throughout the late 1990s, while the Nuba in Sudan have followed a path from no demands to demands for regional autonomy?³

These two forms of variations, the different degrees of separatist demands and the temporal change in these demands, are therefore the primary concern of this thesis, and the motivating "puzzle" behind my research question.

1.2 Scientific contribution

There is by now an extensive literature on separatism. The so-called "ethnic revival" among ethnic groups such as the Scots, the Quebecois, the Basques and Catalans, and the Flemish in Western Europe and North-America inspired a wave of scholarly work on ethnonationalist theories in the early 1980s (Gourevitch 1979; Keating 2001; Tiryakian and Rogowski 1985; Williams 1982). Case studies and comparative analyses of secessionist movements have since been made in a variety of geographical locations, including the Middle East, Asia and Africa. The breakdown of communist regimes in the Soviet Union and the Eastern Europe spurred yet another upsurge of both qualitative and quantitative assessments of separatist movements

² For assessments of these groups see the Minorities at Risk project website (MAR 2008).

³ Also here, see MAR website.

there (Emizet and Hesli 1995; Gorenburg 1999; Hale 2000; Ishiyama 2000; Motyl 1992; Roeder 1991; Slezkine 1994; Treisman 1997).

Large-N analyses of ethnic conflicts in general has largely been made possible throughout the 1990s by the work of American scholars like Ted Robert Gurr and Monty Marshall and their colleagues (Kaufmann and Conversi 2007: 17-18). Their effort in collecting data on ethnic groups worldwide in the Minorities at Risk dataset has triggered an increasing amount of quantitative studies on ethnic groups, which has proved to be a valuable complementary resource to qualitative and particularistic approaches. However, most quantitative studies on ethnic nationalism have been concerned with explaining only the most radical forms of mobilization, especially which factors that are associated with secessionist movements, ethnic conflicts, and civil wars (Ayres and Saideman 2000a; Lustick, Miodownik, and Eidelson 2004; Saideman and Ayres 2000; Walter 2006b; Collier and Hoeffler 2002; Fearon and Laitin 2003). Some of these studies have been undertaken either on a relatively limited geographic setting, such as for instance within the Soviet Union, Russia or in Eastern Europe (Emizet and Hesli 1995; Hale 2000, 2008; Ishiyama 2000; Treisman 1997); or limited to secessionist movements in democratic countries (Brancati 2006; Sorens 2005).

Furthermore, the various contributions offered in the literature often focuses on a narrow set of explanatory variables, either predictors related to group characteristics, grievances or strategic behaviour. Other studies have discussed the impact of states' institutional frameworks on ethnic mobilization more in general. Although some studies have tested a broad set of theories, this has been done on a limited number of cases, therefore providing the findings with limited external validity (Hale 2000). Based on these observations, I argue that my thesis is a valuable contribution to the existing literature for at least three reasons.

Firstly, I argue that there is a need to study separatism as a broader category of nationalist claims on a large sample of cases, rather than focusing solely on the most radical forms of ethnic mobilization and secessionist demands. In the literature on separatism there has been a tendency to interpret the term as an all-or-nothing ideology, independent political statehood being the one and only goal, thus juxtaposing separatism with secessionism. I argue that this is wrong for different reasons. Putting the study of separatism on the same footing as that of secessions would firstly restrict the scope of the study, as successful secessions are quite rare. In fact, more often, separatist groups never reach their goals, which make it interesting to explore why groups, faced with low odds at succeeding in their campaign, nevertheless choose to challenge their central state counterparts. Therefore I consider it

equally important to investigate the conditions that facilitate the separatist *demands*, as it is to explain why groups succeed or not in seceding.⁴

Furthermore, I agree with those scholars advocating an inclusive definition of separatism and argue that the term separatism covers a subset of alternative demands, ranging from demands for limited autonomy all the way up to secessionist demands. A narrow definition of separatism would also ignore the fact that separatist demands are dynamic and may change in a more radical as well as a moderate direction.

Secondly, instead of focusing on a limited set of explanatory variables either describing characteristics of the groups, or their motivations, grievances or capacities, as opposed to variables describing the institutional context of the states, there is a need to reconcile and test both group-level theories and state-level theories in a coherent framework. This is based on the following argument: Ethnic groups raise separatist demands, but they are not doing it in a vacuum. The demands are raised in opposition to a host state, which in turn can employ countermeasures. Treisman (1997: 215), referring to separatist movements in Russia, has pointed out that: "ethnicity enters politics via the interaction of local and central leaders", and continues:

Their [the regional leaders'] choices can be explained through analysis of the "nested" or "two-level" games in which they play a part, negotiating with central counterparts under constraints and payoffs determined by characteristics of regional populations.

I agree with this argument. But I will extend it to also incorporate the constraints and payoffs on separatist activity determined by the characteristics of the host states.⁵ Consequently, we are dealing with a phenomenon that is taking place in the space between two levels of actors, the separatist groups and the states. This observation implies that factors at both the group-level and the state-level must be assessed in order to explain why some groups seek greater self-determination while others do not. In fact, the great variety in the occurrence of separatism both across and within states suggests that contextual, as well as group-specific variables matter for explaining separatist demands.

Separatist movements provide according to Smith (1982: 17) "the classical paradigm of nationalism." As a consequence, the study of separatism has drawn much of its theoretical

⁴ Earlier studies have also focused on *demands* (Ishiyama 2000; Jenne, Saideman, and Lowe 2007), but I argue (see chapter three, section 3.4.1) that the new operationalization of separatist demands used in this thesis offers a vital contribution because it is a more finely graded measure than those used in earlier studies. Therefore it is more suited for tracking a radicalization or de-radicalization of separatist demands.

⁵ The term "host state" I have adopted from Jenne (2004).

substance from studies on nationalism in general. On the other hand, some scholars argue that nationalism, and therefore implicitly ethnic separatism, is a form of contentious politics just the way social movements, rebellions and revolutions are, and therefore is attributed to the same causal mechanisms (McAdam, Tarrow, and Tilly 2001: 4).⁶

The study of ethnic mobilization has, however, tended to rely on ethnic politics theories rather than on contentious politics theories. As Reny (2009) points out, whereas the literature on contentious politics has emphasized the need for a dialogue between structural, rational and cultural approaches, a similar debate on the usefulness of reconciling the different approaches has been less salient among ethnic mobilization students. There is therefore a need to assess "the interaction between political institutions and processes, sociopolitical actors, and framing processes (symbols, norms, values and discourses)" (Reny 2009: 497). My contribution in this respect will be to reconcile both theories that provide information on the ethnic groups, the states and the interaction between these two levels of actors.

Thirdly and directly related to the preceding argument, the two-level character of the phenomenon and the theories developed to explain it suggests that there are good methodological reasons for conducting a new analysis of separatism as well. Despite the fact that most previous studies of separatism have employed variables measured either at the group-level or the state-level, there has not yet been undertaken a comprehensive test of these theories in a multilevel analysis on a broad selection of cases. As Luke (2004: 4) puts it: "Because so much of what we study is multilevel in nature, we should use theories and analytic techniques that are also multilevel. If we do not do this, we can run into serious problems."

Multilevel statistical methods are by definition especially suited for explaining a phenomenon that is affected by factors at different levels, which is clearly the case with separatism. By employing this sophisticated method of analysis I will be able to evaluate a broad theoretical model combining information on ethnic groups with contextual information without running the risk of fallacies that often are associated with aggregated or disaggregated data structures (Luke 2004). To take account for variation in separatist claims over time, this analysis will rest on a three-level data-structure employing a growth curve model, with time-points (level-1) nested within ethnic groups (level-2) nested within host states (level-3).

⁶ Contentious politics is defined as: "episodic, public, collective inter action among makers of claims and their objects when (a) at least one government is a claimant, an object of claims, or a party to the claims and (b) the claims would, if realized, affect the interests of at least one of the claimants" (McAdam et al. 2001: 5).

1.3 Structure of the thesis

Chapter two presents the theoretical framework of the thesis. The chapter starts out with a discussion and definition of separatism and who the separatists are. Then I proceed by presenting the different theoretical explanations of separatism that is available in the literature. First, the group-level theories are presented. These theories cover group traits, group motivations and grievances, and group capacities and strategic power. This is followed by a presentation of the state-level theories, which cover power sharing arrangements, regime type and regime durability, as well as state reputation building.

In chapter three I will introduce the quantitative method of analysis, a multilevel growth curve analysis. This chapter will also provide information on descriptive statistics, the data used in the analysis, operationalization of the dependent and the independent variables, as well as a discussion on the validity and reliability of the variables.

Chapter four presents the results from the empirical analysis. The findings are interpreted in light of the hypotheses presented in chapter three. Seven different explanatory models are tested with the aim of landing on a final model that includes the predictors at the group-level and state-level that combined offers the best explanatory leverage.

Chapter five concludes the thesis by summarizing the main findings in light of the research question, and discusses the implications of my findings. The thesis is rounded off with some suggestions for further research.

2 EXPLAINING SEPARATIST DEMANDS IN A TWO-LEVEL FRAMEWORK

In this chapter, I introduce the different theories that have been used to explain separatism, and based on this derive hypotheses to be tested in chapter four. I will present the theories in two different groups of variables and hypotheses, founded both on the theories' level of analysis and theoretical focus. First, the group-level theories are introduced. These cover group characteristics, group motivations and grievances and group capacity and strategic bases of power. Second, there are the state-level explanations: Federal systems and autonomy regimes, regime type (democracy versus autocracy, and presidential systems versus parliamentary systems) and regime durability, and state reputation. However, before presenting the different explanations, I provide some definitions, respectively of what separatism is, and who the separatists are.

2.1 Definitions and background

2.1.1 Terminological confusion: How to define separatism?

As with most other concepts in the social sciences, the term separatism is interpreted differently among scholars, creating a conceptual confusion. Certainly, much of this terminological inconsistency can be traced to the fact that theories on nationalism in general, and studies of separatism as a subcategory of this branch, are inter-disciplinary; both historians, political scientists, and more recently sociologists are concerned with the field of nationalism (Kaufmann and Conversi 2007: 6). Hence, *separatism* is often used interchangeably with other theoretical concepts such as *secessionism*, *irredentism* and *regional autonomism*. Put shortly, secessionism refers to the demand for full political independence; irredentism is the claim for unification with a neighbouring ethnic kin "homeland"; while regional autonomism refers to some form of self-determination arrangement within an existing state that falls short of independence.

Whilst some scholars rely on a narrow definition of separatism, emphasizing one of the distinctive forms of separatist ideologies, others employ broader and more encompassing definitions covering all the abovementioned concepts. Both for theoretical and empirical reasons that will be elaborated in the subsequent paragraphs, I argue in favour of a broad conceptual approach when studying ethnic separatism.

According to Pearson (1997: 18), separatism may be defined as: "The demand for sovereign independence for an ethnically-defined homeland in defiance of resident state authority." This definition clearly is an example of a narrow definition, postulating sovereign independence as the central and *single* aim. Further, Pearson (1997: 18) argues that although there have been some attempts among scholars to distinguish between a broad concept of political separatism and the narrower form of constitutional secessionism, the absolute nature of separatist ideology has never been questioned among nationalists themselves. Following this line of argument there are no *degrees* of separatism. Rather it is a question of all or nothing. The definition thus strictly links separatism with a complete withdrawal from the host state. Some would argue, me included, that this definition covers but one aspect of a political phenomenon that consists of a set of alternative ideologies that are internally related, both theoretically and empirically.

Rather than treating separatism and secessionism as equivalents, other scholars on the other hand distinguish between the two concepts. Lyon (1975) adopts the following definition of the two terms:

separatism; meaning a movement seeking to resist further incorporation, subordination within the larger political authority of which it is already a member, and secession, meaning a movement seeking to break away decisively from the existing principal political authority (in Navaratna-Bandara 1995: 4).

A similar understanding is adopted by Wood (1981). In an effort to build a theoretical framework for analyzing secessionism, he defines separatism as the somewhat vague and encompassing terms that covers all acts of political alienation and desires for a reduction of central authority. Separatism thus may take the form of demands for provincial rights or local or regional autonomy. Secessionism on the other hand is the much narrower ideology of ultimate alienation, referring to the formal withdrawal from a central political authority on the basis of a claim to independent sovereign status (Wood 1981: 110).

Hechter (1992: 267) argues that this understanding of the term serves to differentiate secessionism from separatism, as the latter concept according to him does not aim at such a withdrawal. Thus, rather than viewing secessionism as a subcategory of a broader separatism concept, some theorists draw sharp distinctions between secessionism and separatism in general, treating it as something qualitatively different. Zariski (1989: 256) also employs a

narrow definition of separatist activists as movements that has "has a clearly articulated ultimate goal of independence and sovereignty." As he points out his study is merely concerned with what he terms *ethnic extremism*, which is deemed to justify the restricted focus.

However, is such a narrow focus theoretically and empirically plausible? In accordance with another group of scholars I will argue in favour of a more liberal understanding of the term separatism. According to Keating (1992: 45), questions of territorial autonomy traditionally has been posed either as a bid for separatism from the state or devolution of power within the state. Despite that the demands are put together in an *autonomist* rather than a *separatist* terminology, this definition nonetheless acknowledges that the different demands are related and alternative options, rather than different phenomena. In the Dictionary of the Social Sciences (Calhoun 2002), separatism is defined either as group resistance to integration within a society or culture, or as secession from a state and subsequent establishment of an independent country. In other cases the goal is reunification with ethnic "kin states".

The underlying desire for some sort of separation is the uniting aspect that links the different alternatives together. Nagel (1978: 3-4) offers a similar approach in her definition of ethnic separatism when she includes both attempts to obtain group autonomy, ranging from increased local decisional rights up to confederation short of independence, as well as attempts to gain full political independence. For, group aims tend to escalate. When the initial goal is reached the next goal is independence.

Horowitz (1981) further argues that the tactical nature of separatist demands, and their elasticity favours an inclusive understanding of separatism. Occasionally movements settle for less than they claim or to the contrary intensify their demands when the more radical goals are perceived to be obtainable. Smith (1982) also warns of making too sharp distinctions between different subtypes of ethnic nationalism, including distinctions between secessionist movements and groups that mobilize for limited autonomy. Groups that seek independence may, faced with strong opposition, moderate their claims to an autonomist compromise.

An even more formalized understanding of the different nationalist ideologies available for ethnic groups is offered by Rokkan and Urwin (1983: 141) in a so-called "pyramid of peripheral aims". Here available group ideologies are ranked according to degree of resistance towards the central authority from least radical to most radical. Starting at one end of the scale with *full integration*, the aims radicalizes through *peripheral protest*,

regionalism, *regional autonomy*, *federalism*, *confederalism*, *separatism/irredentism* to *full independence* at the other end of the scale.

I contend that an inclusive understanding of separatist claims has major strengths compared to narrower alternatives. In fact it is superior if one is to get a grasp of the dynamic nature of these claims. Both for theoretical as well empirical reasons I therefore consistently refer to all types of ethnic political alienation discussed above as varying *degrees* of separatism.

2.1.2 Who are the separatists?

Smith (1982: 19) makes a case for distinguishing between *ethnic* and *territorial* separatism. The former refers to demands for autonomy based on cultural distinctiveness, while the latter refers to demands for autonomy based on geographical unity.⁷ However, this thesis is concerned with both an *ethnic* and a *territorial* aspect of separatism. The units of analysis are *ethnic groups*, whereas the dependent variable measures whether these groups claim some sort of *territorial* separation from the host state, whether of a limited or encompassing type. With respect to Smith's (1982) distinction I am clearly interested in what he targets as ethnic separatism, that is, separatist activity based on the basis of a shared ethnic identity. There are naturally a variety of different definitions on concepts such as ethnicity, ethnic identity and ethnic group. This is not the right time or place to enter into a somewhat contested and interdisciplinary debate of what constitute an ethnic identity, and the origins or creation of ethnic boundaries.⁸ Nonetheless, it is useful to look at some of the main perspectives.

In studies of ethnonationalism there is a rough distinction to be made between *primordialist* and *instrumentalist* perceptions of ethnic identity. The *primordial* perspective treats ethnic identities as more essential and enduring than other bases of identity (Gurr 2000b: 4). In this perspective ethnic nationalism is thus understood as a manifestation of an enduring cultural tradition that is based on the groups' primordial ethnic identity (Gurr 1993: 167). "Given" and "natural" emotions and instincts are in themselves therefore treated as ultimate explanations of nationalism (Kaufmann and Conversi 2007: 7).⁹

⁷ Examples of the latter are Iceland's separatist bid from Norway; as well as the erosion of ties between Great Britain and the British dominions of New Zealand, Australia and Canada as a result of the geographical remoteness (Smith 1982: 19).

⁸ For a thorough review of existing scholarly debates on ethnicity see Yinger (1985).

⁹ For an elaboration of the primordialist perspective see Shils (1957) and Geertz (1963).

The strictly primordial understanding of ethnicity as a "natural given" has largely been discredited among contemporary scholars in favour of an understanding of ethnicity as a social and political construct (Hechter and Okamoto 2001: 193). This *instrumentalist* perspective on the other hand treats ethnicity as a dependent variable, meaning that ethnic identities are produced and maintained for the purpose of achieving other strategic goals (Kaufmann and Conversi 2007: 7). Communal or separatist movements are thus seen as an instrumental response to differential treatment (Gurr 1993: 167).¹⁰

However, according to some scholars, that does not necessarily imply that the cultural dimensions of ethnic identities can be disclaimed altogether. According to Conversi (in Hechter and Okamoto 2001: 193) the construction of ethnic identities is based on the "preexisting diffusion of shared symbols and cultural elements as well as on memories of a shared past and myths of a common destiny." Furthermore Smith (1992: 47) argues that a central problem in the scholarly discussions around ethnic nationalism: "is their failure to take sufficiently seriously the formative role of premodern ethnic ties, and the ways in which preexisting ethnic identities help to shape the forms, trajectories, and characters of modern nations and modern polyethnic states." In Ireland, Wales, Brittany, Corsica, Catalonia and the Basque country for instance, despite periods of acculturation and assimilation that threatened these groups' culture and language, ethnic identity has survived. This very identity has indeed formed the basis for the ethnic revival and mobilization for ethnic autonomy that has challenged the unity of many western states (Smith 1992: 49).

Hechter and Okamoto (2001: 194) encloses the discussion on ethnic identity by stating that: "Perhaps the most judicious conclusion is that national identity is a (relatively) modern construction that is sometimes built on prior cultural foundations." A third perspective on ethnicity can thus be referred to as *constructivist*, which offers a middle-position. Ethnic identities are considered to be enduring social constructions, yet the content and importance of these identities can change. Based on this understanding, ethnic identities are not viewed as primordial in the sense that they are natural givens, but they are still based on "common values, beliefs, and experiences" (Gurr 2000b: 5). Also, the identities are not instrumental, but they are "usually capable of being invoked by leaders and used to sustain social movements that are likely to be more resilient and persistent than movements based solely on material or political interests" (Gurr 2000b: 5).

¹⁰ For instrumentalist perspectives see Hechter (1975); Horowitz (2000); and Gellner (1983).

Acknowledging that the roots of ethnic identity can be both of an enduring character as well as they can change and be "invented" or perhaps "reinvented" by leaders, how is one to define an ethnic group? A common definition of ethnic groups is to treat them as composed of "those who conceive of themselves as being alike by virtue of their common ancestry, real or fictitious, and who are so regarded by others" (Shibutani and Kwan (1965) in Connor 1994: 115). More precisely ethnic groups consist of individuals who:

Share a distinctive and enduring collective identity based on common descent, shared experiences, and cultural traits. They may define themselves, and be defined by others, in terms of any or all of a bundle of traits: customary behaviour and dress, religious belief, language, physical appearance, ("race"), region of residence, traditional occupations, and a history of conquest and repression by culturally different peoples (Gurr 2000b: 4).

I have now defined both the content of separatism, as well as identified the separatists, and now turn to the theoretical framework that is applied to explain separatist demands. My point of departure is that separatist claims involve two leves of actors, the separatists (which I recently identified as ethnic groups) and the states. FIGURE 2.1 provide an illustration of this.

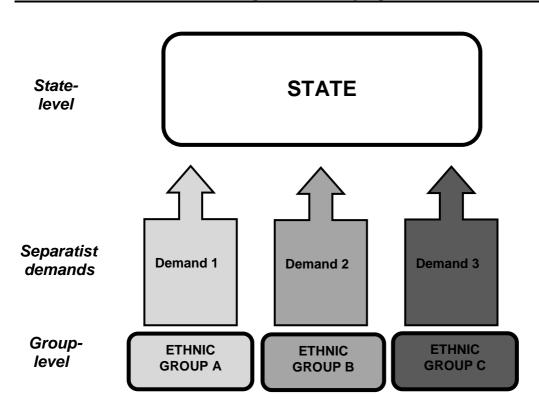
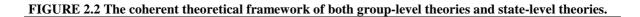
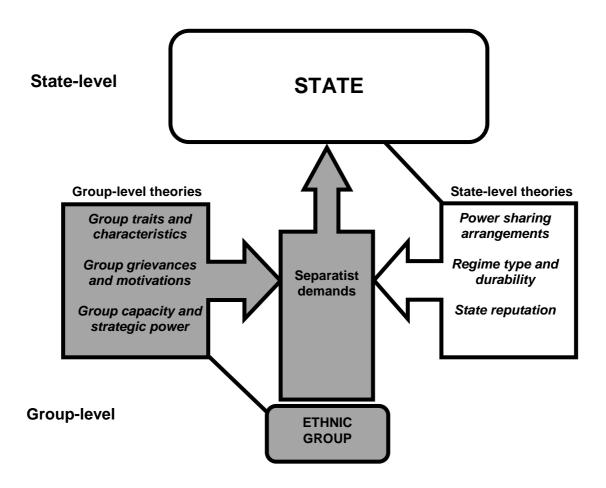


FIGURE 2.1 The hierarchical relationship between ethnic groups and states.

Based on the premise that there are two levels of actors, I therefore build an explanatory framework that incorporates both theories focusing on the features associated with the ethnic groups, as well as the features associated with their host states. FIGURE 2.2 provide an illustration of how this coherent theoretical framework is built.





2.2 Group-level theories

In this part I will present the theories and hypotheses that focus on the ethnic groups. Firstly, I discuss the different traits and characteristics that serve to distinguish the groups from others. This group of theories thus covers ethnic distinctiveness, group population size, geographic concentration and structural inequality. The next theory to be discussed is the one focusing on grievances and motivations. More specifically this refers to the motivational effect that economic, cultural and political discrimination, poor public health conditions and restricted

access to land, is supposed to have on separatist demands. Lastly, among the group-level theories, I discuss those that focus on group capacities and strategic power bases. The existence of external lobby-actors is assumed to influence separatist demands.

2.2.1 Group traits and characteristics

Ethnic distinctiveness: Separating "us" from "them"

Theories that hypothesize that ethnic distinctiveness are a precondition for separatism is often referred to as primordialist (Jenne 2004; Premdas 1990; Treisman 1997). This perspective is associated with the work of Shils (1957) and Geertz (1963).¹¹ Geertz (1963: 109) defined a primordial attachment as one that stems from the "givens" or the assumed "givens" of social existence: That is, immediate contiguity and kin connection, but also "the givenness that stems from being born into a particular religious community, speaking a particular language, or even a dialect of a language, and following particular social practices" (Geertz 1963: 109). These attachments are seen to have an important value, not just as a result of "personal affection, practical necessity, common interest, or incurred obligation, but at least in great part by virtue of some unaccountable absolute import attributed to the very tie itself" (Geertz 1963: 109).

Whereas ties based on class, party, business, union or profession rarely are considered to be a sufficient base for nationhood, primordial ties such as *assumed blood ties*, *race*, *language*, *region*, *religion* or *customs*, on the other hand potentially can threaten a nation with secessionism or irredentism (Geertz 1963: 110-112). Furthermore, according to Williams (1980: 50) "culture separateness reinforces the sense of unique descent and destinable history." Primordial factors represent cleavages in society that are deep, and which serve to define the identity of a particular group (Premdas 1990: 22). However, the primordial factors are most of the time a combination of both fact and myth. Whether or not the primordial attachments in fact are "real" or "constructed" is therefore not necessarily the crucial distinction to be made, as long as they can serve as a basis for an ethnic identity.¹² The crucial task to be made by a separatist group is rather to differentiate itself from the "others". The

¹¹ In his studies of family and kinship, Shils (1957: 141-142) discovered that the strengths and tensions in family attachments was not merely an attachment to the other family member as a person, but as a possessor of certain primordial qualities. As Shils (1957: 142) put it: "The attachment to another member of one's kinship group is not just a function of interaction...It is because a certain ineffable significance is attributed to the tie of blood."

dichotomy between "us" and "them" thus forms an essential platform for ethnic mobilization (Premdas 1990: 13).

Nevitte (1985) compares the different historical records of nationalism in Quebec, Wales and Scotland, and argues that religious ties has played a decisive role in the maintenance of these groups' national identity and nationalist struggle. The religious factor is seen to be particularly important in occasions "where the national minority is distinguished by religion from the dominant culture of the state" (Nevitte 1985: 344). Moreover, the impact of religion in contemporary politics has become increasingly salient. This is evidenced by developments such as 9/11, the upsurge of religious fundamentalism, and ethno-religious conflicts in Chechnya, East Timor, Tibet, Sudan and Sri Lanka (Fox 2004: 717).¹³ Furthermore, religious nationalism and religious fundamentalism often have the common goals of preserving the religious values of the nation. This can be achieved either by seizing control of government when the incumbents represents more secular fractions of their religion, or by demanding autonomy when state leaders are ethnically different from themselves (Fox 2004: 718). In Southern Thailand, the Malay Muslims' separatist activism are motivated by both a "religious right and duty to 'withdraw' from any form of persecution that is serving to place their survival in jeopardy" (Chalk 2001: 243).

Similar bases for separatist activity are seen among the Muslim minorities of the Moros in the Philippines and the Acehnese in Indonesia. These groups are also assumed to cultivate ties with other Islamic separatist and fundamentalist groups in the South Asian region as well as in the Middle East (Chalk 2001). Similarly, in East Timor and in Irian Jaya, the fact that these peoples are Christian, has played an important role in "their sense of separate national identities and the rejection of the Javanese Muslim/abangan central Indonesian government" (Tan 2000: 270). Religious ties and identities may therefore be powerful bases for political and violent action.¹⁴

Differences in social customs also has the potential to be a disintegrative force, especially when a relatively sophisticated group comprehends itself as "the bearer of a 'civilization' amid a largely barbarian population" (Geertz 1963: 113). Customs also operates

¹³ Although an Islamic heritage may be important in Chechnya and Tatarstan, Treisman (1997: 248) has found demands for autonomy to be the result of strategic evaluations of the potential costs and benefits of separatist activism, instead of a manifestation of primordial attachments. Wilhelmsen (2005: 40) similarly argues that although the balance of the Chechen separatist movement gradually has tilted in favour of radical Islam, this is just as much attributable to instrumentalist considerations of the benefits of material and political support from Islamic organizations in Asia or the Middle East, as it is a part of a primordial identity.

¹⁴ Religion, as a predictor of separatism, has been questioned because religious denominational distinctiveness rarely coincides with the boundaries of ethnic communities, at least in the European context (Coakley 1997: 62).

as group boundaries, as they serve the twofold task of excluding outsiders, as well as they help sustaining routines and procedures.

Language, as the means of communication, serves to preserve common experiences and functions as an instrument for cultural division (Williams 1980: 50). A statistical analysis of secessionism in democracies showed that among other factors, regions with a distinct language have a higher probability of supporting secessionist political parties (Sorens 2005: 318-319). Moreover, because of its importance for social interaction, language often provides a decisive barrier to assimilation (Williams 1982: 50). In Europe, Orridge (1982: 49-50) states, language has proved to be an important basis for autonomist nationalism because: "it [the language] is a unique possession of the potential autonomist nationality and is a possession of 'the people' as a whole." In that way the perception of possessing something unique, may provide both a motive and justification for wanting independence.¹⁵ Kearney (1978: 524) argues forcefully that in Sri Lanka language has been the most important symbol for ethnic identity and separatism. Controversies over language between the Sinhala-speaking majority and the Tamil-speaking minority, as a part of a more complex set of problems, has done much to fuel the separatist sentiment among the latter group (Kearney 1978). Moreover, Tamil separatism is driven by a cultural pride in general, and the widespread responsibility felt among Tamils to protect this pride (Pfaffenberger 1981: 1146).

Connor (1994: 104) has raised doubts about the separable nature of the different primordial attachments when denoting ethnic nationalism as either of a linguistic, religious or regional character, as groups may lose either of these cultural markers but still possess a national identity. Instead, *primordialism* should be understood as *one* concept covering all attachments. In that way the various cultural markers may have a cumulative effect: The more cultural markers that separate a group from other groups, the more likely it will view itself as a nation and the more likely it will preserve its identity through seeking self-determination. Thus, the following hypothesis is put forward:

Hypothesis 1: The more ethnically distinct a group is the more likely it will be separatist.

¹⁵ Critical accounts argue that linguistic distinctiveness has not proven to be decisive for the Basque, the Welsh or the Scottish nationalist movements, as many of the nationalist activists in these regions speak the metropolitan language rather than their native one (Coakley 1997: 58). Others have found the impact of language on political conflicts to depend on to what degree social mobility is either blocked or facilitated by belonging to a certain language group (Inglehart and Woodward 1967: 28).

Group relative size and geographic concentration

Besides ethnicity, there are also a range of other traits and characteristics that serve to define ethnic groups and distinguish them from each other. Group population size can be expected to have an influence on separatist activism (Gurr 1993; Saideman and Ayres 2000; Wood 1981). The relatively smaller groups face the twofold obstacles of lower chances of winning violent conflicts, as well as they are more easily repressed by central governments (Saideman and Ayres 2000: 1128). The winning chances naturally stems from the fact that small groups by virtue have a limited pool from which to draw military recruits.

Furthermore, a weak military potential serve to make separatist demands less credible as small groups does not have the strength to put sufficient power behind their threats. These arguments is supported by Fearon and Laitin (1999: 44), who have shown that among other factors, size matters: Larger groups were more disposed to be involved in separatist wars. Hence, the following hypothesis is formulated:

Hypothesis 2: Relatively larger groups are more likely to be separatist.

When theorizing about secessionist movements, Wood (1981: 112) argues that a necessary geographical precondition for such movements is the existence of separable territory "which contains the bulk of the potentially secessionist population." Orridge (1982: 46) also identifies the existence of a core territory, in which an ethnic group is concentrated, to be the most important base for raising separatist claims on a national homeland. In Sri Lanka for instance, the Tamils has been concentrated in the Jaffna district in Sri Lanka and additionally constitutes the overwhelming majority of the inhabitants in this area. These factors, combined with a claim to the "traditional homeland" of the Tamils have been an ideal breeding ground for Tamil separatism (de Silva 1990: 32-33). Likewise, Gurr (1993: 175) contends that groups that are concentrated in *one* region are more likely to engage in contentious forms of political mobilization like for instance rebellion, than groups that are relatively more dispersed geographically.

According to Toft (2002: 86) the occurrence of ethnic violence depends on how the opposing actors view the disputed territory. The credibility of separatist claims is tied to whether a group is a majority or minority in its region of residence and where the group resides. By contrasting the different experiences of separatist activism in Tatarstan and Chechnya, the former demanding greater autonomy and the latter demanding outright independence, Toft (2002: 85) argues that the differing intensity of these demands can be

attributed to the dispersed settlement of the Tatars in contrast to the highly concentrated Chechens. A group's capability of successfully pursuing a separatist agenda and the legitimacy of this cause is therefore highly contingent on its settlement patterns. Groups that are a concentrated majority in a region have high likelihood of demanding independence, while a concentrated minority has moderate likelihood. The Abkhazians in Georgia exemplify the latter type. Urban or dispersed groups on the other hand have low likelihood of demanding independence. An obvious example of such groups would be the widely scattered Roma people in Eastern Europe (Toft 2002: 89-92).

That a group needs a territorial base in order to be mobilized for separatist territorial goals, may as Kaufmann and Conversi (2007: 18) points out, seem like a self-evident and trivial precondition. To control for this one could perhaps conduct an analysis restricted to ethnic groups that have a territorial base. However, the association is not deterministic, as regionally concentrated groups are not by definition destined to raise separatist demands. Therefore groups' spatial distribution is included as an explanatory variable just as relevant as any else and the following hypothesis is proposed:

Hypothesis 3: Groups that are concentrated in one region are more likely to be separatist.

Structural inequality

Whereas modernization theorists have argued that economic and political development would lead to the decline of ethnically based conflicts in general, other scholars has argued for the opposite outcome, that modernization processes tend to exacerbate communal conflicts (Melson and Wolpe 1970). The resurgence of ethnic mobilization has thus been considered a consequence of rising levels of competition between ethnic groups during state modernization processes, rather than the outcome of primordialist identities (Nagel and Olzak 1982: 128). Some scholars have therefore focused on the structural preconditions for ethnic conflict, in terms of class relations and political economy arguments (Hechter 1975, 1992; Bates 1974; Horowitz 1981, 2000).

However, there are diverging views with respect to which groups are the most likely separatists. Some argue that it is the relatively disadvantaged groups, whereas others argue that it is the advantaged and advanced groups. One of the most cited contributions within the so-called *political economy arguments* on nationalism is Hechter's (1975) theory of *internal*

*colonialism.*¹⁶ The theory assumes that the modernization processes of state territory created both relatively advanced and backward groups, which led to unequal distribution of power and resources between these groups. The powerful core naturally aims to maintain their advantaged position by reserving the prestigious roles and positions for their members, and denying the members of the peripheral group access to these positions. This creates a system of political, economic and cultural stratification. It also creates a division of labour between an industrialized modern core and an agriculturally or primary commodity-producing, exportoriented periphery.

Eventually the stratification is also accompanied by the development of ethnic identification within the respective groups. Ultimately, in a system where social disadvantage coincides with ethnic distinctiveness this may lead to a heightened sense of nationalism in opposition to the core, and peripheral claims of independence (Hechter 1975: 8-10). As peripheral groups already find themselves in a disadvantaged and oppressed position, it is reasonable to assume that these groups have less to lose from parting with the rest of the state in terms of economic losses, as they are more dependent on export to foreign markets. The more industrialized regions of the state on the other hand relies more on internal market for their manufactured goods. Hence they have more to lose from a partition and are not that likely to see the separatist option as a viable strategy.

Horowitz (2000: 233) makes a similar distinction between advanced and backward groups. The former type have benefited from opportunities in education as well as employment outside the agricultural sector, whereas the latter type is associated with less education, lower per capita income and less access to prestigious jobs. He then categorizes the groups further according to whether they reside in a backward or advanced region. Backward groups in backward regions are assumed to be the most eager separatists. They fear the competition that is likely to develop with their neighbouring groups, and therefore concludes that they have little to gain from preserving the present state. This fear is driven both by numerical disadvantage vis-à-vis other groups and a perception of its own competitive weakness compared to more dynamic and sophisticated groups.¹⁷

While backward groups in backward regions are *early* seceders, advanced groups in backward regions are *late* seceders. This is due to the fact that advanced groups in backward

¹⁶ Inspired by the work of Andre Gunder Frank in Latin America and theories of "development of underdevelopment", Hechter (1975: 31) attempted to explain the revival of ethnic mobilization in Western Europe by addressing centre-periphery relationships.

¹⁷ Examples of such groups are the Moros in the Philippines; the Nagas in India; the Karens in Burma; and the Southern Sudanese in Sudan (Horowitz 2000: 236-237).

regions mostly are population exporters, as there are limited potential in their regions of residence. The Lozi homeland of Barotseland in Zambia and the Sri Lankan Tamils' homeland in the Jaffna Peninsula are regions with poor and unproductive soil, which has forced these groups to search for educational and professional opportunities outside their regions (Horowitz 2000: 243-245). In the 1960s, Sri Lankan Tamils made claims to about 40 to 50 percent of the university places in science-based faculties, engineering and medicine (Samarasinghe 1990: 51). Because of this, the Tamils managed to get hold of a large proportion of the central bureaucratic and governmental positions, and hence became widely dispersed across Sri Lanka. Logically, these advanced groups have more to gain by maintaining the status quo of a unified state than to opt for a separate state, as the group's advantaged status has come to rely on population export to other regions of the state (Horowitz 2000: 244). The costs of separation are simply higher than the potential rewards.

However, this is only true if the groups are not faced with violence and discrimination. In other words when "the advantages of 'one Nigeria' or 'one Sri Lanka' can readily be called into question" (Horowitz 2000: 247), the chances are greater that these groups will migrate back to their home regions and see the separatist option as a realistic alternative. Thus, not rejecting the possibility that advanced groups can become separatist altogether, Horowitz (2000: 258) argues instead that these groups follow a separatist goal only insofar as the economic costs are lower than the potential costs of staying put. Hence, according to his framework backward groups are both earlier and more frequent separatists than advanced groups. From the preceding discussion the following hypothesis is therefore derived:

Hypothesis 4a: Separatism is more likely among economically disadvantaged groups.

On the contrary, some scholars have argued that it is the most advantaged and rich groups that seek separation. Gourevitch (1979: 306) makes the argument that peripheral nationalism is explained by whether political leadership and economic dynamism is located in the same region or whether it is divided between two regions. The latter option is assumed to be a strong determinant of separatism when it is combined with what he terms "ethnic potential", that is distinctive group characteristics. Examples of cases where there is a divide between the two functions combined with an ethnic potential are Scotland in the United Kingdom, Catalonia and the Basque Provinces in Spain, Quebec in Canada, Flanders in Belgium, and Croatia in the former Yugoslavia. Whereas Madrid is the administrative centre of Spain located in the region of Castille, the economic development has been led by the

manufacturing centres located in the Basque centre of Bilbao and the Catalonian centre of Barcelona. This has created nationalist tension between the different functional centres (Gourevitch 1979: 311).¹⁸ Often such tensions have centred on the deficit between the taxes paid to the central government by economically developed regions and the low share they receive in return from national budgets.

Based on his study of the ethnically defined regions and republics in Russia, Treisman (1997: 222) argues that regional dependence on the centre for communications, trade, raw materials and subsidies makes regions less likely to pursue a separatist route. Regions that do not "suffer" from such a dependency on the centre on the other hand, will have more strategic bargaining power vis-à-vis the centre. Hence, they will be more daring when it comes to raising separatist demands. Additionally, the centre will be more cautious to launch countermeasures against economically strong regions.

In their study of secessionist movements in the Soviet Union, Emizet and Hesli (1995: 529) shows that economic well-being, rather than economic deprivation, is the stronger predictor of separatism. Whereas the advanced Baltic States were early seceders, the Central Asian republics with their rural areas and lack of sufficient infrastructural facilities faced more difficulties in launching nationalist movements. Hale (2000, 2002) has also documented that in the Soviet and the Russian setting it is the regions that possess the most wealth that tend to be the most eager secessionists. While disadvantaged groups rely on state subsidies and job opportunities provided for by advantaged groups, advantaged groups on the other hand, already possesses the wealth and goods associated with modernity. Therefore the former groups has the most to gain from remaining in the state, whereas the latter has the least to gain as they are likely to stay more developed also after having "left the building." (Hale 2002: 9) Although the different studies I have referred to in this section has focused on different units of analysis, some on ethnic groups, others on ethnic regions, they all point in the same causal direction:

Hypothesis 4b: Separatism is more likely among economically advantaged groups.

¹⁸ A Basque protest song put it quite clear that Spain is "a cow with its muzzle in the Basque country and its udder in Madrid." (Douglas and da Silva (1971) in Horowitz 2000: 250).

2.2.2 Group grievances and motivations

Another group of scholars has emphasized the *motivational* aspects of ethnic mobilization, arguing that deliberate discrimination and grievances caused by this provide ethnic groups with a motive to mobilize for collective demands (Davenport, Johnston, and Mueller 2005; Fox 2000; Gurr 1993; Moore and Jaggers 1990). Neglect, exploitation, domination, internal colonialism, repression, discrimination, and forced annexation serve as the triggering mechanisms of collective consciousness that is necessary for nationalist mobilization (Premdas 1990: 22). According to grievance theories, the motivations behind group claims are therefore not determined by structural inequality, but by relative deprivation and subjectively felt injustices that follow from differential treatment. Such theories have been applied for explaining different forms of conflict, including rebellions and protest (Fox 2000; Gurr 1993; Gurr and Moore 1997; Moore and Jaggers 1990) as well as in studies on civil war (Fearon and Laitin 2003; Collier and Hoeffler 2004).

In an effort to understand the driving forces behind communal political action Gurr (1993) developed a causal model that basically can be reduced to the following: Discrimination of ethnic minorities leads to group grievances and demands for extended economic or political rights. These grievances in turn serve as catalysts for minority mobilization for political action. Lastly, the higher the level of mobilization, the more likely the minority group will pursue its goals through radical political action such as protest or rebellion (Fox 2000; Gurr 1993; Gurr and Moore 1997).

However, I am not concerned with explaining the acts of protests or rebellions as final outcomes. My focus is instead on explaining autonomy grievances, which is perceived to be intermediate variables in Gurr's model. Despite different purposes, Gurr's model offers some plausible explanations for the formation of group grievances.¹⁹

Groups' political and economic disadvantages and their identities are seen as the sources for group grievances (Gurr 1993: 173) and these grievances are likely to originate from economic and political discrimination. This refers to "patterned social behaviours by other groups (and the state) that systematically restrict group members' access to desirable economic resources and opportunities, and to political rights and positions" (Gurr 1993: 173). With respect to the political and economic sphere, these restrictions may imply a lack of

¹⁹ Furthermore, as was mentioned in chapter one, section 1.2, separatist activity can be treated as a subcategory of contentious politics, thus it can be expected that some of the factors associated with protests, rebellions and the like also have an impact on separatist demands.

access to jobs (civil service, official higher office, police, military, and business), freedom of speech or movement, and rights to vote or organize.

A third set of group disadvantages is referred to as demographical stress factors and include high birth rates, poor public health conditions, migration and lastly land scarcity. Additionally, group grievance over a loss of historical autonomy is assumed to be a strong predictor of separatist demands (Gurr 1993: 174).

Besides grievances over political and economic rights, some authors have also investigated the effects of restrictions on cultural rights. As was discussed earlier in this chapter, the primordial sentiments that are treated as identity markers for ethnic groups are seen by some scholars to be an important prerequisite for separatist activism. A logical extension of this assumption would then be that *threats* to group identity will be a motivating force behind separatist mobilization. Cultural discrimination could thus be hypothesized to lead to the formation of group grievances in a similar manner as economic and political grievances (Fox 2000: 19).

As religions has major importance as points of reference for people's understanding of the world around them, a discriminatory challenge against the practice of religion will therefore be perceived as a threat to the religious adherents themselves. Additionally, the adherence to a specific religion often implies a set of behavioural customs and ways of living which also will be threatened by centrally directed discrimination (Fox 2000: 17-18).

Whereas the linguistic interests of the Uyghurs in the Xinjiang province in China have been fairly well accommodated by the central government, the accommodation of Islamic religious interests on the other hand has been relatively limited. As a consequence, discrimination on the basis of religion has led some religious groups to cultivate an anti-state discourse. A similar pattern has also been observed among the Sikhs in the Punjab region in India (Reny 2009: 515-516). It would thus be plausible to expect that perceived threats to ones identity, customs and way of life will lead to the desire for separation. Greater political freedom provides groups with more room to live their lives in a manner consistent with their culture. Therefore the following hypotheses will be tested:

Hypothesis 5: Groups faced with economic discrimination are more likely to be separatist.

Hypothesis 6: Groups faced with cultural discrimination are more likely to be separatist.

Hypothesis 7: Groups faced with political discrimination are more likely to be separatist.

Hypothesis 8: Severe problems with public health conditions are more likely to lead to separatism.

Hypothesis 9: Groups that suffer from restricted access to land are more likely to be separatist.

Hypothesis 10: Groups that have enjoyed historical autonomy are more likely to be separatist.

2.2.3 Group capacity and strategic power

Traditionally in the literature on ethnic conflict there has been a tendency to treat *states* as rational actors and *ethnic groups* as irrational primordially attached entities that do not calculate their capacities or potential gains (Toft 2002: 114). Furthermore, structuralist and institutionalist accounts of group claims often rely on predictors that are slow-moving for explaining a phenomenon that is dynamic and often changing. Grievance and motivational theories on the other hand tend to focus exclusively on defensive motivations. Hence, none of these approaches seem to grasp the possible cost and benefit calculations of ethnic claimmaking (Jenne 2004: 731-732).

An alternative approach is therefore offered by authors that emphasize the rational behaviour of both ethnic groups and states and the wider strategic environment these actors operate within (Jenne 2004; Jenne et al. 2007; Walter 2006b; Cetinyan 2002). These ethnic bargaining theories perceive the interaction between ethnic groups and their host states as a bargaining process over state institutions, where group demands are motivated by a goal of extracting concessions from the state (Cetinyan 2002; Jenne et al. 2007).

Faced with the central counter-response of either accommodation or repression, whether a group advances radical or moderate demands against the political centre depends on the groups' calculations of its own strategic leverage. In other words, groups that possess the strength to withstand a potential military response from their host state, either because of internal or external bases of power or both, are more likely to pursue a radical agenda and vice versa (Jenne et al. 2007: 541). Essentially, this boils down to a matter of credibility.

In order to launch a separatist threat against the political centre, an ethnic group should be able to portray itself as a worthy adversary. Group traits such as population size and settlement concentration may serve as internal power-bases of strategic leverage that facilitate ethnic mobilization and radicalization (Jenne et al. 2007: 541-542; Toft 2002; Gurr 1993; Saideman and Ayres 2000; Wood 1981). However, external sources of strategic power are also assumed to have an impact. Both Cetinyan (2002), Jenne (2004) and Jenne et al. (2007) argue that outside lobby-actors, whether they are states, organizations or ethnic kin national homelands, have a crucial impact on the bargaining process between ethnic minorities and the political centres over group demands.

This third-party influence can operate in different modes. Outside states or organizations may provide ethnic minorities with either political or military support. Another source of support may come from national homelands that can threaten to intervene on the minority's behalf (Jenne et al. 2007: 542). A recent example of such a scenario is the Russian intervention in South Ossetia when the latter's conflict with Georgia escalated during the summer of 2008.

Groups receiving foreign military support are expected to raise more radical separatist demands as they have higher strategic leverage (Jenne et al. 2007). However, as Cetinyan (2002: 659) argue in a convincing way, to measure external support by assessing whether or not a group receives military support, raises some potential difficulties with explaining whether the chicken precipitates the egg. In other words: Is military support a precondition for separatism or does separatism generate this kind of support? According to Cetinyan (2002) material support from external actors often tends to be launched after a conflict in fact has broken out. Measures of this type of support thus may not be that qualified for explaining why groups raise demands in the first place. As my focus is on explaining separatist *demands*, I follow Cetinyan, in that it is theoretically more relevant to focus on the *potential* for external support, rather than the actual support, as a predictor of separatist demands.

However, applying the bargaining model on the case of Hungarians residing in the Vojvodina province in the former Yugoslavia, Jenne (2004: 740, 744) concludes that this group radicalized its demands only when it found itself in a strategically favourable position to do so: when the Hungarian government officially stated its support for ethnic brethrens living abroad. This indicates that it is not only the potential support from outside actors that may influence separatist demands. The actual military or political support from external actors may serve as a catalyst for ethnic groups, making them more ambitious and self-assure to the degree that they challenge their host states.

Third-party intervention or support is often motivated by so-called ethnic ties, meaning that external states will provide support for a separatist group with which they share

an ethnic kinship (Saideman 1997: 726).²⁰ Kinship ties may exist between an ethnic group and its ethnic homeland where the kin is a dominant power or to ethnic groups of similar kinship, but where this group is not dominant. Ethnic kin dominance in a nearby state gives the group enhanced strategic power, because it signifies a potential for external political and military support.

The number of segments of a particular group may vary. Some groups are mainly based in one state while other groups are fragmented across a number of states.²¹ This may have an impact on ethnic demands as it potentially provides the group both with more supporters and more contenders. Whether the ethnic kindred groups in neighbouring states are separatists as well can also be assumed to have an impact (Saideman and Ayres 2000; Ayres and Saideman 2000b). This discussion leads me to propose the following hypotheses:

Hypothesis 11: Groups that have kindred groups that are dominant in a nearby state are more likely to be separatist.

Hypothesis 12: The higher the number of segments of ethnic kin groups in other countries the more likely a group will be separatist.

Hypothesis 13: Separatism among ethnic kin groups in other countries increases the likelihood that a group will be separatist.

2.2.4 Summary of the group-level theories and hypotheses

In this section, I have presented a broad set of theories on ethnic separatism that is connected to the ethnic groups, and categorized them according to theoretical content. Among the group-level explanations there are three categories of theories, the first focusing on characteristics of the groups, the second on grievances as a source of motivation, and the third on capacity and strategic power. Based on these theories fourteen hypotheses (counting 4a and 4b as two) were derived. TABLE 2.1 provides an overview of these different group-level theories and hypotheses to be tested in chapter four.

²⁰ Testing this theory against the "vulnerability theory" which postulates that a state's own vulnerability to separatism serves as a constraint on its will to practice external support, Saideman (1997) finds overall support for the "ethnic ties" theory when it comes to explaining third-party intervention in the secessionist conflicts of Katanga, Biafra and Yugoslavia.

²¹ The geographically divided Kurds is an example of a group with segments in different countries.

Group-level theories	Hypotheses
Group traits and characteristics	 The more ethnically distinct a group is the more likely it will be separatist. Relatively larger groups are more likely to be separatist. Groups that are concentrated in one region are more likely to be separatist. Separatism is more likely among economically disadvantaged groups. Separatism is more likely among economically advantaged groups.
Group grievances and motivations	 5. Groups faced with economic discrimination are more likely to be separatist. 6. Groups faced with cultural discrimination are more likely to be separatist. 7. Groups faced with political discrimination are more likely to be separatist 8. Severe problems with public health conditions are more likely to lead to separatism. 9. Groups that suffer from restricted access to land are more likely to be separatist. 10. Groups that have enjoyed historical autonomy are more likely to be separatist.
Group capacity and strategic power	 11. Groups that have kindred groups that are dominant in a nearby state are more likely to be separatist. 12. The higher the number of segments of ethnic kin groups in other countries the more likely a group will be separatist. 13. Separatism among ethnic kin groups in other countries increases the likelihood that a group will be separatist.

TABLE 2.1: The group-level theories and hypotheses.

2.3 State-level theories

Whereas group identities, characteristics, motives, capabilities and strategies, all are important factors for explaining minority demands, one must also take into account the wider context within which these demands are raised. Although the effect of institutional arrangements on ethnic conflict, and the various conflict-solving measures utilized in multiethnic states have been tested in previous accounts (Brancati 2006; Coakley 1992; Cohen 1997; Ishiyama 2000; Saideman, Lanoue, Campenni, and Stanton 2002; Hale 2004; Lustick et al. 2004; McGarry and O'Leary 1994), the effect on separatism has not been assessed with the same frequency. To investigate the effects of institutional designs on ethnic mobilization and conflict is important in order to understand under which contextual circumstances these conflicts are more likely to occur. It may also provide policy-makers with clearer guidelines as to which options that is to be preferred for appeasing potential separatist movements.

In the following part I discuss theories that focus on state-level institutions, such as modes of power sharing arrangements, regime type and regime durability. I also touch upon theories on state reputation with respect to previous behaviour towards internal challengers.

2.3.1 Power sharing arrangements

In this part I discuss theories that focus on the impact of various forms of power-sharing arrangements. In general, decentralization of power is expected to dampen ethnic tensions by "bringing the government closer to the people, increasing opportunities to participate in government, and giving groups control over their political, social, and economic affairs" (Brancati 2006: 652). Power sharing arrangements are therefore often put forward as options available for states in order to contain conflict and protest in ethnically fractionalized societies. However, the theories and empirical tests discussing the merits of federal systems and autonomy regimes are at best mixed. Some scholars have found power sharing arrangements to have a neutralizing impact on ethnic conflict, while others have found support for the opposite.²² Nevertheless, there has been an increase in the adoption, or at least the consideration of adopting, federal political structures among ethnically divided countries over the last decades; Spain, Belgium and Ethiopia have adopted a federal structure, whereas there has been debates of doing the same both in Italy, the United Kingdom, the Philippines, Indonesia, South Africa, Burma, Uganda and Afghanistan (Bermeo 2002: 97; Amoretti 2002).²³

There are a variety of definitions and typologies of federal systems. Riker (1964: 11) views federal systems as a result of a bargaining process and defines them by the existence of two levels of government that rule the same land and people, where each level has at least one area of action in which it is guaranteed autonomy. Stepan (1999: 20-22) criticizes this definition for being highly restricted to the U.S. model of federalism. He argues that we should separate between "coming-together" or symmetrical federations like the United States, Switzerland and Australia, "holding-together" or asymmetrical federations that were created in order to accommodate the ethnically divided populations of India, Spain and Belgium, and lastly "putting-together" federations that were created by coercion and force like the USSR.²⁴

²² As Hechter and Okamoto (2001: 203-204) points out, an additional third group of scholars argues that these arrangements neither promotes nor neutralizes ethnic conflict. Bakke and Wibbels (2006) offer a relevant critique; they state that the question is not as much whether federal systems are more prone to peace or not than unitary systems, but more about under what *conditions* federal systems serve to dampen or escalate ethnic conflicts.

²³ Federalism has even been suggested as a possible alternative for Iraq (Roeder 2009: 203).

²⁴ There are clear implications that follow from choosing between different conceptualizations. Consider the case of Canada; according to the different theorists it can be classified both as a "coming-together" federation, an asymmetrical federation and an ethnofederal state. Despite similarities in the formation process of the U.S. and the Canadian federations as "coming-together", there are nevertheless important differences. The Canadian federal system has an asymmetrical element as at least one of the federal units, Quebec, is based on nationality, whereas the U.S. federal units are regionally based (Kymlicka 1998: 128).

and *federations* (Hale 2004; Roeder 2009) For a state to be classified as ethnofederal, at least one constituent territorial governance unit is associated with an ethnic category (Hale 2004: 167). I will restrict my classification of federal systems and the expectations to be derived from this, to the distinction between ethnofederations (in the meaning of ethnically defined federal units) and federations (in the meaning of regionally defined units), which is also most commonly used in the literature.²⁵

As the different types of federal systems have their own defining features, one may expect them to have different implications and impacts on separatist activity. According to Stepan (1999: 20), countries like Indonesia, Russia, Nigeria, China, and Burma, that have been plagued by separatist movements, have to create federal systems that are able to accommodate cultural diversity, in order to become viable democracies. Such a solution is needed, even if this entails an arrangement of special autonomy for a certain group. Efforts at crafting ethnofederations are thus seen by many scholars as the most likely choice for countries faced with ethnic diversity.

Gurr (2000a: 55) sees the gradual decrease of ethnic conflicts in the last decades as a result of an increasing will to accommodate minorities' collective demands through devolution of power. In fact, the Organization for Security and Cooperation in Europe (OSCE) and the Council of Europe has adopted standards to "endorse autonomy for minorities within existing states" (Gurr 2000a: 55). Reluctance to grant autonomy on the other hand may be motivated by fears that minorities, once their demands have been accommodated, will radicalize further. However, Gurr (2000a: 56-57) argues that these expectations are not well supported by the empirical realities. The successful establishments of federal arrangements or autonomous regimes for the Mizos in India, Gaguaz' in Moldova and the Chakma tribe in Bangladesh in fact support the opposite outcome.²⁶

The success of such arrangements may be due to the reassuring effect such accommodating concessions have in deeply divided states, as demands for greater self-determination often are driven by fears of insecurity (Rothchild and Hartzell 1999: 259). Furthermore, goods that are valued by *one* segment of a society, for instance the provision of education in a distinct language or state support for a specific religion, are best provided for

²⁵ The former label thus incorporates the asymmetrical or "holding-together" federal systems, whereas the latter refers to symmetrical or "coming-together" federal systems.

²⁶ However, state concessions of special autonomy can also be fragile and reversible. McGibbon (2004: 3) argues that Aceh and Papua was granted autonomy under extraordinary circumstances when the Indonesian government was rendered weak by a number of crises. When the authority was rebuilt and the crises passed over the government loosened its commitment to the autonomy grants made in the post-Suharto era, fearing that such commitments would stimulate a domino-effect of regional demands.

locally. This is because the local provision of goods increases the likelihood that the goods produced are in line with the wants and identities of the particular segment. To devolve the provision of such goods to sub-national units in federal systems is therefore a way of handling this (Hechter 2000: 143).

Federal systems also provide multiethnic societies with political flexibility and minority groups with alternative arenas in which they can operate (Brass 1991: 60). Rothchild and Hartzell (1999: 268) finds, although relatively limited, empirical support for the proposition that including arrangements of territorial autonomy when negotiating settlements of intrastate conflicts increases the likelihood of these settlements being stable. Bermeo (2002: 105) states that federalization and the granting of special or asymmetrical autonomy in Spain and Belgium has served to check the support for separatism. Furthermore, whereas the positive effects associated with decentralization have been supported by the stabilizing effects such features have had in Canada, Switzerland, India and Nigeria, failure to provide federalist concessions on the other hand has, according to Bermeo (2002: 105-107), often served to stimulate separatist movements.

Similarly in Russia, despite threats of Tatar secessionism in the early 1990s, the negotiation over federalism and the power sharing agreement that was reached in February 1994 between Moscow and Tatarstan, has served to preserve Russia's territorial integrity rather than to disintegrate it (Walker 1998: 241, 244). This is supported by the findings of Lustick et al. (2004: 223): Increasing representation through autonomous power sharing arrangements significantly reduces secessionist activity.²⁷

Whereas the assumed strengths of ethnofederations are their ability to target and accommodate aggrieved ethnic minorities, federations with ethnically heterogeneous regions, on the other hand, may prevent the formation and institutionalization of ethnic identities at the periphery, and stimulate inter-ethnic cooperation rather than conflict (Roeder 2009: 217). Based on the preceding discussion the following hypotheses are derived:

Hypothesis 14a: Groups residing in federations are less likely to be separatist.

Hypothesis 15a: Groups residing in ethnofederations are less likely to be separatist.

²⁷ Their analysis is based on a computer simulation program employed on a virtual country, Beita. The results suggest that repression may serve to contain ethnopolitical mobilization, but not secessionist activity (Lustick et al. 2004: 223-224).

Hypothesis 16a: Autonomous groups are less likely to be separatist.

There is however a large group of scholars that suggests that decentralization of power does not reduce ethnic conflict, but quite the contrary serve to escalate such conflicts. Whereas some scholars have concluded that federalization and devolution of power may have had a stabilizing effect in many divided societies, it does not necessarily eliminate separatist sentiments. The breakdown of the communist regimes in the Soviet Union, Czechoslovakia and Yugoslavia, followed by the massive ethnic disturbances that was revoked when the ethnic pressure cooker exploded, did much to fuel the debate on the potential damaging effects of ethnofederalism.

The Soviet central leadership in Moscow created ethnically defined federal units led by ethnic cadres that were made dependent on and loyal to the centre. This strategy was initially aimed at neutralizing ethno-politics but as Roeder (1991: 199) puts it: "It was a strategy that achieved interethnic peace not so much by removing the root causes of ethnic grievances as by eliminating mobilizational opportunities for independent ethnic protest." A similar assessment has been made by Slezkine (1994: 434) who in a metaphoric manner states that: "If the USSR was a communal apartment, then every family that inhabited it was entitled to a room of its own." The Soviet communist state thus combined a simultaneous promotion of ethnic nationalism and union federalism based on a belief that by nurturing ethnic national autonomies, schools and languages, one would eventually eliminate distrust and discontent towards the federal centre (Slezkine 1994: 420).

The somewhat unintended consequences of the federal systems in the Soviet Union, Yugoslavia (post-revolution) and Czechoslovakia (post-1968), was however the construction and recognition of national diversity within the states. These federal systems therefore served to develop and reinforce already existing ethnic identities, but also to create a "common enemy – which, in the federal context, was inevitably the center" (Bunce 1999: 47-48). Federalism may therefore serve to create nations on the sub-state level that are equipped with strong symbolic resources like borders and various economic, cultural or political institutions. These institutions are expected to fuel nationalist and separatist aspirations (Bunce 1999: 84-85; Jenne et al. 2007: 542).²⁸

²⁸ Dorff (1994: 102) stresses the distinction between federal *structure* (the institutions) and federal *process* (cooperation between the partners of the federation), claiming that neither of the three communist federations met both of these criteria, thus questioning whether we at all can brand these regimes as federal. To discredit federal systems as tools for conflict-management on the sole basis of the failure of these regimes thus may be immature.

The organization of federal systems along ethnic lines may pose serious challenges to the conduct of federal process as it potentially heightens the conflict between ethnic groups. There is also a risk that the centre will be occupied by a dominant group that may aim to centralize the system and thereby inhibiting the proper federal process. The experience of ethnic federalism in Ethiopia since 1991 lends some support for this reasoning. Here the failure to contain ethnic strife, to a large degree has been ascribed to the lack of *real* decentralization of power and the continued government dominance by the Tigreans (Mengisteab 2001: 24).

Hale (2004: 167) points out that all the ethnofederations that have failed and broken up have had an ethnic core region, whereas this is not the case for those lacking a core region.²⁹ In Nigeria these problems became evident during the first Nigerian First Republic. The size and dominance of the northern region of the Hausa Fulani did much to bring about the collapse of the federal state structure (Suberu 1993: 40).

With reference to the Canadian federation Kymlicka (1998: 128) questions the flexibility of federal systems when they are built on asymmetrical relationships, observing that whereas federal units based on nationality have a tendency to seek ever greater powers, regionally based units does not.³⁰ This is illustrated by the fact that the regionally based federal system of the United States over time has become more centralized, while the ethnofederal Canadian system has become more decentralized (Kymlicka 1998: 128).³¹

The accommodation of national minorities may also have an unwanted effect of reinforcing ethnic identities rather than depoliticizing them. As minorities become empowered with self-governing institutions they may gain confidence in their pursuit for even greater concessions (Kymlicka 1998: 139). This argument is echoed by Cornell (2002: 250), who points out that the granting of autonomy to specific groups as a form of positive discrimination raises both moral and practical challenges. He further argues: "The institution of autonomous regions is conducive to secessionism because institutionalizing and promoting the separate identity of a titular group increases that group's cohesion and *willingness* to act, and establishing political institutions increases the *capacity* of that group to act" (Cornell 2002: 252). Providing groups with borders, identities, institutions, leadership, control of mass media, and potential external support, Cornell (2002: 275) concludes that ethno-federal

²⁹ A core region is defined by Hale (2004: 169) as follows: "An ethnofederal region is a core ethnic region if it contains either an outright majority of the population or makes up at least 20 percent more of the whole country's population than does the second largest region."

³⁰ Whereas Quebec is a federal unit based on nationality, the other nine provinces in Canada are regionally based units within the English-speaking majority (Kymlicka 1998: 128).

arrangements have been "a *source* rather than a solution" [emphasis added] to conflict in the Caucasian environment. The following alternative hypotheses are therefore proposed:

Hypothesis 14b: Groups residing in federations are more likely to be separatist.

Hypothesis 15b: Groups residing in ethnofederations are more likely to be separatist.

Hypothesis 16b: Autonomous groups are more likely to be separatist.

2.3.2 Regime type and durability

Whereas the preceding section discussed the possible merits and pitfalls of accommodating ethnic mobilization through the adoption of various forms of power sharing arrangements, there is also a large scholarly debate that more broadly discuss what regime type that is best suited for handling ethnic conflicts in deeply divided societies.

Some scholars maintain that it is a particular set of democratic institutional designs, rather than democracy in general, that are especially well-equipped for ethnically fractionalized countries. Lijphart (1977: 25) has for instance argued in favour of consociational democracy, grand coalition governments, "concurrent majority" rule, proportionality and segmental autonomy in order to make democracies stable in plural societies. Similarly, Cohen (1997: 628) has shown that among democracies, those that are built on proportional institutions are better at handling ethnic conflicts than those built on majoritarian institutions.

Furthermore, democracies, as opposed to especially semi-autocracies, but also autocracies, have been found to be less vulnerable to extreme forms of ethnic mobilization, such as political violence, rebellions, civil wars and armed conflict (Ellingsen 2000; Mousseau 2001; Hegre, Ellingsen, Gates, and Gleditsch 2001; Scarritt, McMillan, and Mozaffar 2001).

However, neither democratic nor autocratic regimes seem to be immune to ethnic separatism. In fact, building ethnically inclusive democratic governments with cross-cutting coalitions is not an easy task in severely divided societies. Some of the defining aspects of democratic systems may pose severe challenges to political stability in ethnically fractionalized states, and to the contrary make democracies more prone to separatism.

In democratic systems, the victorious political competitors are rewarded with inclusion in government. This inclusion is often accompanied with further rewards, such as access to, and distributive power over resources and other privileges. In divided societies, the mechanisms of inclusion and exclusion run the risk of coinciding with ethnic lines, which makes the potential rewards or losses associated with either inclusion or exclusion all the more serious. Exclusion from government may be synonymous with exclusion from society in general (Horowitz 1993: 18).

Democratic institutions may in fact facilitate various electoral outputs that are undemocratic and that potentially fuel the salience of ethnic cleavages further. In divided societies it is quite likely that one, in one way or the other, either ends up with some sort of tyranny of the majority. This majority could be of either an absolute or a simple form. The latter would in practice mean a tyranny of the minority, as first-past-the-post electoral systems, such as the Westminster system, brings to power the party with the highest vote share, regardless of how large this vote share is of the total turnout (Horowitz 1993: 29-30).

Competition between ethnic groups over access to political power may thus become a question of all or nothing. This creates a situation of uncertainty for the losers, as the losers cannot trust that the winners credibly intend to protect other than their own self-interest. When the impartiality of the state is at doubt, or when the state itself has collapsed, this creates what some theorists have labelled an *ethnic security dilemma* (Posen 1993; Saideman and Ayres 2000; Saideman 1998; Saideman et al. 2002).³² Faced with uncertainty, ethnic groups may come to rely even more on their own identity and kinship ties, as a source of trust and protection against neglect and exclusion (Horowitz 1993: 32). Ultimately, what better way of protecting ones own interests and security is there than to form ones own political entity? Ethnic groups that are excluded from the rewards of the democratic systems would therefore be more likely to see the separatist option as a way of obtaining security (Ayres and Saideman 2000b: 97; Saideman and Ayres 2000).

Furthermore, demands of ethnic separatism are not inherently associated with violence. Such goals may equally well be pursued through the democratic rules of the game.³³ The opportunities for non-violent ethnic mobilization are higher in democracies than in

³² Security here refers to economic, political and physical security. While economic security is determined by issues such as income and employment; physical security concerns the more basal need of not feeling threatened physically by another group in the state. Political security is gained through some form of political control (Saideman 1998).

³³ Some obvious examples of politically organized separatist are the Scottish National Party (SNP) in Scotland; Plaid Cymru (PC) in Wales; Euskadi in the Basque county; Parti Québecois (PQ) in Canada; and Lega Nord in Italy (Sorens 2005: 305).

autocracies, as democracies are more tolerant than autocracies. In that way democracies may provide ethnic separatists with both the relevant institutions and political channels, through which they can set forth their separatist demands in a legal way. This is opposed to autocracies which are insensitive to ethnic demands, unless the costs of repressing them outweigh the benefits (Gurr 1993: 177; Saideman and Ayres 2000: 1131; Gurr and Harff 1994: 103).

The act of putting forward separatist *demands* (which can be non-violent), should thus be more likely in democracies than in autocracies, as separatist demands are more likely to trigger large-scale conflict in autocracies, because the demands cannot be raised through political channels.

Autocracies may also remove some of the competitive uncertainty that is found in democracies, as they can be quite stable regimes, notwithstanding which methods of coercion that are employed to reach this stability (Saideman et al. 2002: 107). One could also expect democracies where the dominant group enjoys relatively limited legitimacy, to be more prone to ethnic unrest and separatism, than say an autocratic regime with a narrowly legitimized military leadership, which does not have to rely on support from ethnic groups for their legitimacy. Based on this discussion the following hypothesis are to be tested:

Hypothesis 17: Ethnic groups residing in democracies are more likely to be separatist.

It is not just the character of the regime that is assumed to influence the likelihood of separatist activity. The stability and durability of regimes also are expected to matter. According to the ethnic security dilemma theory, the situations that occur following a regime collapse are likely to be characterized by uncertainty and anarchy (Posen 1993).

The upsurge of separatist activism in the former post-communist world may thus be viewed as a consequence of a lack of state institutions that were able to handle ethnic mobilization once the beasts were released from their cages. In the wake of regime changes, ethnic groups are forced to rely on strategies that will maximize their self-interest and security. When no other alternative groups are viewed as credible, this would best be achieved through the creation of a state of their own. Regime change should therefore be positively correlated with increased ethnic unrest, independent of whether the direction of change is toward democracy or autocracy (Gurr 1993: 176-177; Hegre et al. 2001). Long established regimes, both democratic and authoritarian types, are more likely to have "worked things out, either satisfying the demands of competing groups or discouraging dissent through enduring

repressive institutions" (Saideman et al. 2002: 109). On the basis of these arguments, the following hypothesis is proposed:

Hypothesis 18: The longer a regime has endured, the less likely an inhabiting group will be separatist.

Regime durability and stability is hypothesized to restrain ethnic mobilization, but how is this stability achieved? There is a large scholarly debate addressing what type of executive institutions, presidential or parliamentarian, that is most likely to produce political stability, and therefore most successful in ethnically divided societies.

Some scholars argue that presidential systems have their strengths, first, in terms of *accountability*, as voters directly elect their executive, and may punish or reward the executive in the next election. Second, presidential systems provide higher levels of *identifiability*, in the meaning that presidential elections provides clearer cues to the voters in order for them to make a prospective choice and assuring that they know their alternatives. Third, presidential systems have a system of *mutual checks*, as executive and legislative power is separated. Fourth and last, encouraged by the separation of power, the president may function as an *arbiter*, placing himself above congressional party politics in order to ensure moderation (Shugart and Carey 1992: 44-49).

In ethnically divided societies this arbitrary element may motivate groups to cooperate, and to muster support behind a joint candidate, as cooperation is preferable to being excluded from politics (Ishiyama 2000: 54) For ethnic groups facing security dilemmas, the presidential principles should make them more confident that undesired policies will be blocked in a system of mutual checks and balances (Saideman et al. 2002: 111). Hence, the following hypothesis is set forth:

Hypothesis 19a: Groups in presidential systems are less likely to be separatist.

However, presidents are often elected in first-past-the-post procedures, creating zerosum games where the electoral winner takes all. In ethnically divided societies, this may serve to polarize ethnic cleavages, and lead to a hegemonic status for the largest ethnic group, thus enabling it to exercise a tyranny of the (simple) majority (Linz 1994: 44; 1990: 56). Alternatively, the following hypothesis is therefore proposed: *Hypothesis 19b:* Groups in presidential systems are more likely to be separatist.

2.3.3 State reputation building

Yet another approach is offered by Walter (2006b: 109). She argues that the strategic interaction between ethnic groups and their central counterparts must be viewed in light of the uncertainty that surrounds a government's willingness to accommodate a challenger. In other words, a government sits on private information about whether it will act in a conciliatory or repressive way when challenged.

This means that this information is not available for potential challengers. Instead, the groups must evaluate and calculate the information that is readily available and based on this make a guess of how the government in fact will act. This can be done by reviewing previous government behaviour. However, what complicates the matter is that governments, also conciliatory ones, thus have an incentive to act in a strategic way, so as to repress early challengers in order to avoid future challengers (Walter 2006b: 110). Building on theories from economics, Walter (2003, 2006a) argues that the decisions to fight or accommodate a challenger can not be reduced to evaluations of the strategic value of the territory at stake. Rather, governments exercise a form of reputation-building in order to deter future challengers.

Results from statistical analysis shows that states that face numerous future challengers will act more repressive towards early challengers, and states that repress early challengers will face fewer challengers in the future. Because of imperfect information about how a government will respond to challenges, groups therefore will have to rely on information on earlier challenges and earlier government responses to these. Hence, the following hypothesis will be tested:

Hypothesis 20: Groups that have observed state accommodation of earlier challengers are more likely to be separatist.

2.3.4 Summary of the state-level theories and hypotheses

In the preceding section I have presented three categories of state-level theories with eleven adhering hypotheses. The first theoretical perspective is that focusing on various forms of power sharing arrangements. The second focuses on the effect of democratic versus autocratic regime types, presidential versus parliamentary systems and regime durability. Lastly, there is the theory that discusses the impact of past state behaviour as a source of reputation building. These theories and hypotheses are summarized in TABLE 2.2.

State-level theories	Hypotheses
Power sharing arrangements	 14a. Groups residing in federations are less likely to be separatist. 15a. Groups residing in ethnofederations are less likely to be separatist. 16a. Autonomous groups are less likely to be separatist. 14b. Groups residing in federations are more likely to be separatist. 15b. Groups residing in ethnofederations are more likely to be separatist. 16b. Autonomous groups are more likely to be separatist.
Regime type and durability	17. Ethnic groups residing in democracies are more likely to be separatist.18. The longer a regime has endured, the less likely an inhabiting group will be separatist.19a. Groups in presidential systems are less likely to be separatist.19b. Groups in presidential systems are more likely to be separatist.
State reputation	20. Groups that have observed state accommodation of earlier challengers are more likely to be separatist.

 TABLE 2.2: The state-level theories and hypotheses.

3 METHOD OF ANALYSIS, DATA AND OPERATIONALIZATION OF VARIABLES

This chapter begins with a discussion of the choice of a quantitative research design in this thesis. Then, I proceed by presenting the specific method of analysis, the multilevel linear growth curve model. I continue by discussing the data used in the empirical analysis. Finally, I present the operationalization of the dependent and the independent variables used in the empirical analysis.

3.1 Research design: A quantitative approach

Skocpol (2003: 409) argue that social scientists are involved in a "doubly engaged" enterprise as we simultaneously aim to answer real-world questions as well as being engaged in a discussion of causal theoretical hypotheses and choice of optimal methods of empirical investigation. It is the latter aspect that is targeted in this chapter: What is the ideal methodological approach for *my* research question?

Traditionally, the methodological approaches available for political scientists have been dichotomized into a quantitative, variable-oriented approach with a large N and an aim of generalizing the results to a broad universe of cases, and a qualitative case-oriented approach focused on one or a smaller number of cases (King, Verba, and Keohane 1994: 3-4; Ragin 2004). This dichotomy has been, and still is accompanied with a high level of controversy between adherents to both approaches as to what techniques are best for causal inferences (King et al. 1994; Lijphart 1971; McKeown 1999; Skocpol 2003; Ragin 2004).

Rather than to throw myself into a debate of whether one methodological approach in general is superior to another, I instead argue that a quantitative approach is best for my research question. Firstly, ethnic separatist movements are active in every corner of the world. With this in mind, I intend to track which factors are the most important for predicting separatist demands by testing it on a largest possible sample of ethnic groups, thus maximizing the ability to generalize the results of my analysis. The choice of a quantitative design is further grounded in the fact that previous studies of separatism often has been done in either qualitative analyses of one or a limited number of cases (Gourevitch 1979; Keating 2001; Tiryakian and Rogowski 1985; Williams 1982), or on a higher number of cases, albeit restricted either to a specific geographic region or to separatist movements in democracies

(Emizet and Hesli 1995; Hale 2000; Ishiyama 2000; Treisman 1997; Sorens 2005). Although quantitative studies has been undertaken on a large N sample of ethnic groups, most of these have been concerned with explaining only the most radical forms of ethnic mobilization, especially which factors that are associated with strictly *secessionist* movements, or other types of ethnic conflicts like rebellion, protest or civil wars (Ayres and Saideman 2000a; Lustick et al. 2004; Saideman and Ayres 2000; Walter 2006b; Collier and Hoeffler 2002; Fearon and Laitin 2003).

Thus, I argue that there is a need for a test of the rich theoretical resources accumulated in previous studies, both on a wide spectre of cases and with an inclusive operationalization of separatist demands (which I argued in favour of in chapter two, section 2.1.1). I will now turn more specifically to the choice of a multilevel method of analysis.

3.2 Method of analysis

3.2.1 The need for a multilevel analysis of separatist demands: Theoretical and statistical motivations

Often, political scientists aim to answer research questions that involve multilevel data structures, also called hierarchical data. In fact, these types of data structures exists whenever a group of units can be considered as a subset of other units (Steenbergen and Jones 2002: 219). However, though so many of the phenomena we intend to explain involves a multilevel structure, relatively few attempts to address these questions through the statistical methods that are available for handling such nested data structures have been made (Steenbergen and Jones 2002; Luke 2004; Raudenbush and Bryk 2002)

The theoretical reasons for conducting multilevel analyses are numerous and convincing. As I have argued both in the introduction to this thesis and in the following theory chapter, I hypothesize ethnic separatism to be the outcome of both group-specific characteristics and factors associated with these groups' host states.

My argument is relatively straightforward, ethnic groups are *subunits* within their host states. Ethnic separatism is therefore clearly a phenomenon that is comprised of a multilevel data structure. Whenever a researcher employs a theoretical framework or hypotheses that "are composed of constructs operating and interacting at multiple levels, then the researcher should use multilevel statistical models" (Luke 2004: 23). However, more often than not multilevel theoretical frameworks are not tested in corresponding multilevel statistical

models. The study of ethnic separatism proves to be no exception to the rule in this respect.³⁴ My choice of research design is therefore driven by theoretical considerations, as I aim to explain a phenomenon comprised of a hierarchical data structure by utilizing the most appropriate method for doing so.

There are various risks associated with a lack of correspondence between theory and the method employed to test these theories. Often data on lower levels of analysis are analyzed at an aggregate level. This may lead to *ecological fallacies*, wrongly concluding that a relationship observed at an aggregate level of analysis also holds at a lower level of analysis. Alternatively one may be tempted to draw inferences about relationships at higher levels of analysis based on aggregated data, potentially causing *atomistic fallacies* (Luke 2004: 5-6; Hox 2002: 3-4). These classic examples of fallacies decrease our ability to construct correct theories and draw correct inferences. Multilevel models overcome these fallacies as they combine two or more levels of analysis into a single model where predictors are specified for each level (Steenbergen and Jones 2002: 219).

Additionally, multilevel models provide researchers with a tool to investigate *causal heterogeneity*, which is the possibility that causal patterns may vary between units at higher levels of analysis (Steenbergen and Jones 2002: 219; Western 1998: 1233-1234). Within the literature of political science, it is often assumed that "political processes play out differently in different settings" (Western 1998: 1234). Conventional statistical methods like OLS regression analysis does not take into account the effect of context and provides us but with one set of regression coefficients that is assumed to hold across different contexts (Luke 2004: 7). This assumption of causal homogeneity has been forcefully targeted by adherents to historical comparative analysis (Hall 2003; Goldstone 2003; Mahoney 2003). However, multilevel analyses make it possible to test whether the assumed relationships holds for different contexts. In other words we can more confidently judge the generalizability of our results (Steenbergen and Jones 2002: 219).

The statistical reasons for choosing multilevel models are also convincing. When faced with multilevel data political scientists often employ a set of dummy variables to capture the effect of contextual or subgroup differences within the framework of a single-level OLS regression analysis. However, these dummy variables does nothing more than to indicate differences, without explaining them (Steenbergen and Jones 2002: 220). Moreover, standard statistical tests are based on an "independence of observations" assumption. However,

³⁴ Hale (2008) has employed this method in a recent book on separatism, but the analysis is relatively limited both in terms of the explanatory variables included as well as the study is limited to cases in Eurasia.

whenever there exists a multilevel data structure with clustered data, this assumption is violated. Statistical tests thus end up biasing estimates of standard errors towards zero and providing the researcher with significant, but spurious results, causing type I errors (Hox 2002: 5; Steenbergen and Jones 2002: 219).³⁵

Additionally, by disaggregating information from a higher level of analysis to for instance the individual level, the contextual information that is not captured by the predictors in our model ends up in the same model error term. Consequently, clusters of individuals belonging to the same group leads to correlated error terms, thus violating one of the most basic assumptions to be met in the standard ANOVA or OLS regression analysis (Luke 2004: 7; Steenbergen and Jones 2002: 220).

Whereas the theoretical and statistical justifications for employing multilevel models provide me with relevant arguments for using a multilevel model to explain the roots of ethnic separatism, the most basic assumption must also hold: There has to be an actual link between the proposed multilevel nature of the theoretical hypotheses presented in chapter two and the actual empirical patterns to be analysed in chapter four. In the next chapter, which presents the results of the analysis, I will therefore begin with a preliminary look at my datasets to see if there is in fact a correspondence that justifies the use of a multilevel analysis to answer my research question. In order to do this, I first have to give an outline of the logics and construction of the specific method of analysis, the linear growth curve model.

3.2.2 The multilevel linear growth curve model: Logics and construction

As I aim to explain both separatist demands as well as changes over time in these demands the data structure in this thesis is not only multilevel, but also longitudinal. In multilevel models one can treat repeated measurements as nested within units. In my example this would be time periods nested within ethnic groups.³⁶

Multilevel growth curve modelling, because of its power and flexibility, is in fact one of the most suited methods for analysing longitudinal data as it can handle both missing data and designs where the observations occur at different times for different units (Luke 2008: 545; Hox 2002: 93; Raudenbush and Bryk 2002: 161). This is exactly the case for the dataset

³⁵ Type I error means incorrectly rejecting the null hypothesis, by concluding that there is a correlation when it actually is not (Hair Jr., Black, Babin, Anderson, and Tatham 2006).

³⁶ As we may expect individuals belonging to a certain group, for example students belonging to a classroom, to be clustered and more alike than individuals belonging to separate groups, we could also expect repeated measurements within the same unit to be more alike than repeated measurements across units (Luke 2008: 548).

used in this thesis (as will be discussed more in detail in section 4.2). In TABLE 3.1 an overview of this unbalanced panel is shown.

Number of groups	Pattern of observations over time				
	1990-1994	1995-1999	2000-2003		
219	Х	Х	Х		
54	-	Х	Х		
6	Х	Х	-		
3	Х	-	-		
1	-	Х	-		

TABLE 3.1: Overview of observations across the three time periods

Of the total of 283 groups, I have data for all three time periods for 219 of these groups. For 54 groups, I have data on the two latest periods (many of these groups are the found in the former Soviet republics and the post-communist states in Eastern Europe). For six groups I have data only for the two first periods. Lastly, for three groups I have data solely for 1990-1994, and for one group I have data only for 1995-1999. However, this poses no problems to my analysis.

The multilevel way of modelling longitudinal data makes it possible to track withingroup change over time. This means that I can detect the individual growth trajectory of separatist demands for each ethnic group.³⁷ This part of a growth curve model is called the intra-individual part (Luke 2008: 549). Have for instance the Kurds in Iraq or the Basques in Spain radicalized or de-radicalized their separatist demands throughout the 1990's and early 2000's? This, I will be able to answer as I track the individual rates of change among each ethnic groups, by assessing repeated measurements as nested within these groups. Each group is then allowed to display their own growth curve (Luke 2008: 549).

Additionally I can assess the *intergroup* differences in change by adding predictors at the level-2 (group characteristics) and level-3 (state characteristics) of the analysis (Singer and Willett 2003: 8) That is, why do ethnic groups display different growth trajectories in separatist demands and which factors can explain these differences? Are these differences the outcome of group characteristics, like for instance whether one group is concentrated in one region and another group is not? Alternatively, is it determined by one state being federal and the other not federal? In sum, these methodological opportunities make the multilevel method of analysis an ideal approach for my research question.

³⁷ Although the term "growth" seems to indicate an increase over time, the outcome may equally well be a decrease. Growth is thus just a substitute for the word "change" (Singer and Willett 2003: 4).

When the number of time observations per unit are few (one to three) as is the case in my dataset, growth curve model must be fitted in a *linear* model (Raudenbush and Bryk 2002: 163).³⁸ To summarize then, my model consists of three levels of analysis. The first level is the repeated measurements, the second level is the ethnic groups in which the repeated measurements are nested within, and the third level is the host states in which the ethnic groups are nested within.

3.2.3 The unconditional model

When building multilevel models, it is common to start out from simple unconditional models (without predictors), and then step by step build conditional models by adding predictors at the various levels. In this thesis, I will build a three-level, linear, growth curve model with predictors at level-1, -2 and -3.³⁹

The only predictor that is included in the unconditional growth curve model is the linear time variable *trend* at level-1. Next, the parameters in the level-1 part of the model become outcomes at the level-2 part of the model and the level-2 parameters become outcomes at the level-3 part of the model (Luke 2008: 549). For my unconditional model, the following equation is estimated at level-1:

$$Y_{tij} = \pi_{0ij} + \pi_{1ij} (trend)_{tij} + e_{tij}$$

In my three-level model the indices *t*, *i*, and *j* respectively denote *time*, *ethnic groups*, and *states* where there are (Raudenbush and Bryk 2002: 229):

 $t = 1, 2, ..., n_{ij}$ time observations within ethnic group *i* in state *j*; $i = 1, 2, ..., I_j$ ethnic groups within state *j*; and j = 1, 2, ..., J states.

In the level-1 equation, Y is the outcome at time t for group i within state j. $(trend)_{tij}$ is a time variable that is 0 at time period 1990-1994, 1 at time period 1995-1999, and 2 at time period 2000-2003. π_{0ij} is the initial score on the *separatism index* for group i within state j,

³⁸ In order to assess the exact *form* of change, i.e. whether it is linear or non-linear, over time one need three or more waves of data (Singer and Willett 2003: 9).

³⁹ In general, multilevel models can be denoted by separate equations for the models at each level. The equations for the level-1, -2 and -3 models may also be combined into a mixed model (Raudenbush and Bryk 2002: 23).

that is, the expected outcome for group *ij* in 1990-1994. π_{1ij} is the rate of change in separatist demands for group *i* within state *j*. e_{iij} is the random error at level-1. These effects are assumed normally distributed with a mean of 0 and variance σ^2 . The level-2 equation is denoted in the following way (Raudenbush and Bryk 2002: 238):

$$\pi_{0ij} = \beta_{00j} + r_{0ij}$$
$$\pi_{1ij} = \beta_{10j} + r_{1ij}$$

Here, the initial score on the *separatism index* π_{0ij} for group *i* within state *j* is predicted by the mean initial score on the *separatism index* β_{00j} within state *j*, and a random level-2 effect r_{0ij} . The change rate in separatist demands π_{1ij} for ethnic group *ij* is predicted by the mean change rate in separatist demands β_{10j} within state *j*, and a random level-2 effect r_{1ij} .

At level-3 the following equation is denoted (Raudenbush and Bryk 2002: 239):

$$\beta_{00\,j} = \gamma_{000} + u_{00\,j}$$
$$\beta_{10\,j} = \gamma_{100} + u_{10\,j}$$

Here, the mean initial score on the *separatism index* β_{00j} for state *j* is predicted by the overall mean initial score on the *separatism index* γ_{000} and a random level-3 effect u_{00j} . The mean change rate in separatist demands β_{10j} within state *j* is predicted by an overall mean change rate γ_{100} and a random level-3 effect u_{10j} . The equations for level-1, -2 and -3 can be combined into a single mixed equation:

$$Y_{iij}Separatism = \gamma_{000} + \gamma_{100} * trend + r_{0ij} + r_{1ij} * trend + u_{00j} + u_{10j} * trend + e_{iij}$$

Here, outcome *Y* on the *separatism index* at time *t* for group *i* within state *j* is predicted by the overall mean initial score on the *separatism index* γ_{000} as well as the mean overall change in separatist demands γ_{100} . Whereas e_{iij} , r_{ij} and u_{00j} are the unmodelled variability respectively at level-1, -2 and -3 for the initial score on the *separatism index*, r_{1ij} and u_{10j} are the equivalent variability for the rate of change in separatist demands at level-2 and -3. From this departure point, the unconditional model, one may add predictors at different levels in line with the theoretical expectations.

However, before adding predictors at the different levels it is useful to take a preliminary look at the empirical patterns in my data by calculating the intraclass correlation coefficient (ICC). This will give an indication of the appropriateness of using a multilevel analysis for my purpose (Luke 2004: 18). ICC can be calculated on the basis of the variance components that are obtained from running the unconditional model. The variance components σ_e^2 , $\sigma_{r_0}^2$ and $\sigma_{u_{00}}^2$ are estimates of the variance at level-1, -2 and -3 respectively (Hox 2002: 32). The intraclass correlation coefficient ρ measures the proportion of variance in the outcome that is between level-2 or level-3 units, that is, ethnic groups or states (Raudenbush and Bryk 2002: 36). I will give a more detailed presentation of the calculation and interpretation of the ICC at the start of the next chapter.

3.2.4 Moving from an unconditional to a conditional model

After having checked whether there is significant variance at both level-2 and -3, in my case with respect to initial score on the *separatism index* as well as the rates of change in separatist demands through examining the ICC, the next step in multilevel modelling is to add predictors at the different levels in order to explain this variance. Ethnic group predictors that are time-varying are added at level-1, whereas predictors that are fixed across time is added at level-2 (Luke 2004: 65). The level-1 equation is the same as the first one I presented, except for the addition of the $\pi_{pij}a_{pij}$ part, which reflects the inclusion of time-varying predictors at level-1:

$$Y_{iij} = \pi_{0ij} + \pi_{1ij} (trend)_{iij} + \dots + \pi_{pij} a_{pij} + e_{iij}$$

The level-2 equation with q = 1, ..., Q level-2 predictors X_{qij} is notated in the following way (Raudenbush and Bryk 2002: 231-232):

$$\pi_{0ij} = \beta_{00j} + \beta_{01j} X_{1ij} + \dots + \beta_{pqj} X_{qij} + r_{0ij}$$

$$\pi_{1ij} = \beta_{10j} + \beta_{11j} X_{1ij} + \dots + \beta_{pqj} X_{qij} + r_{1ij}$$

Here, both the initial score on the *separatism index* and the change rates in separatist demands for ethnic group *ij* is predicted by the mean initial score and the mean change rate in state *j*, as well as the level-2 predictors X_{qij} . For a model with s = 1, ..., S level-3 predictors W_{sj} , the level-3 equation is notated as follows:

$$\beta_{00j} = \gamma_{000} + \gamma_{001}W_{1j} + \dots + \gamma_{pqs}W_{sj} + u_{00j}$$

$$\beta_{10j} = \gamma_{100} + \gamma_{101}W_{1j} + \dots + \gamma_{pqs}W_{sj} + u_{10j}$$

I have now provided a brief introduction to the logics behind and the composition of the multilevel model, as well as the procedure for moving from an unconditional to a conditional model via the calculation of the ICC.

3.2.5 Model estimation, model fit and deviance

The most typical form of estimation of multilevel models is some variant of Maximum Likelihood (ML) estimation (Luke 2004: 26; Luke 2008: 555). Maximum Likelihood estimation means "maximizing a likelihood function that assesses the joint probability of simultaneously observing all of the sample data, assuming a certain set of fixed and random effects" (Luke 2008: 555). The method is robust and generally produces consistent and efficient estimates (Hox 2002: 37). ML provides me with the *likelihood* statistics, which can be employed for checking the model fit to the data. This is done by transforming this likelihood to *deviance* by multiplying the natural log of the likelihood by minus two (-2LL) (Luke 2004: 34; Luke 2008: 555).

Deviance, in turn, is a measure of the "discrepancy between the observed data and the fitted model" (Luke 2008: 556). This measure may be employed to contrast different models against each other, i.e. two models with unequal numbers of predictors, in order to see what model best fit the data. This is ideal for my purpose, as I will test different theoretical categories of variables, and evaluate if the inclusion of a new set of variables serve to improve the model fit. The drawback with the deviance statistic is that takes a lower value (which is a sign of good model fit) with the inclusion of more variables. However, one may use a

different fit measure that incorporates a degree of freedom control, the Akaike Information Criterion (AIC) (Luke 2008: 556).⁴⁰

Furthermore, there is an important distinction between Full Maximum Likelihood (FML) and Restricted Maximum Likelihood (RML). In FML both the fixed and the random part of the model is included in the likelihood function, whereas in RML only the random part is included. This causes the FML estimates to be more biased than the RML estimates, although these differences are usually not that large (Hox 2002: 38). Nevertheless, the computation of FML is easier. The inclusion of both the fixed and the random part of the model in the likelihood function makes it possible to employ a chi-square test, also called a likelihood-ratio test, in the comparison of two models that contain different predictors in the fixed part of the model (Hox 2002: 38). This means that through FML I can compare different theoretical models and see which of them performs best. Hence, I will use a FML estimation method in my analysis.

3.3 The multilevel data

3.3.1 The Minorities at Risk dataset

In order to conduct a multilevel analysis of ethnic separatism, I have had to find data on both ethnic groups as well as their host states. The data on ethnic groups is exclusively based on the Minorities at Risk dataset which is available for download from the MAR project website.⁴¹ The MAR dataset provides information about a broad set of variables on 283 currently politically active ethnic groups around the world, and is therefore one of very few resources available for research on ethnic groups. Furthermore it is probably one of the most widely used sources for large-N statistical analyses of ethnic groups, which can be seen as an indication of its validity for these purposes.

⁴⁰ These measures are not provided by the statistical software I use in this thesis, HLM, but can be calculated manually by the following equations. *p* denotes the number of parameters and N is the sample size (Luke 2004: 34): AIC = -2LL + 2p.

⁴¹ The MAR project was initiated by Ted Robert Gurr in 1986 and is currently based at the University of Maryland's Center for International Development and Conflict Management (CIDCM/MAR 2008). MARGene was used to generate the Minorities at Risk data on ethnic groups (Bennett and Davenport 2007). This program can be downloaded from the MAR website, and was produced with the intent of making the MAR data more easily available for various statistical software programs. The data was imported into SPSS where I created three separate data files, one for each level of analysis. These files were then imported into HLM 6, which is a specialized statistical software program developed by Raudenbush, Bryk and Congdon (2004) intended for multilevel analyses.

This analysis will be restricted to cover the years from 1990 to 2003, as these are the only years for which there is information available on all of the variables I require for my analysis. The dependent variable is coded for five-year periods, which means that there are three different time periods, 1990-1994, 1995-1999 and 2000-2003. In sum, this gives me an N of 781 time units at level-1. These time units are nested within ethnic groups.

The units of analysis in the MAR dataset are ethno-political groups, which are nonstate communal groups that are politically important because of their status and political actions. These groups are included on the basis of fulfilling at least one of the following two criteria:

The group collectively suffers, or benefits from, systematic discriminatory treatment vis-à-vis other groups in a society; and/or the group is the basis for political mobilization and collective action in defence or promotion of its self-defined interests (MAR 2009).⁴²

According to Gurr (2000b: 6), the salience of ethnic identities depends on the extent to which this very identity determine a group's security, status, well-being or access to power. This means that groups that are treated differently than other groups within a state tend to become more conscious about their identity, whereas groups that are not treated differently tend to deemphasize their identities. These defining criteria limit my empirical analysis to a total of 283 ethnic groups spread across 117 countries.

To summarize then, my multilevel analysis will be undertaken on 781 time units (level-1 units) nested within 283 ethnic groups (level-2 units) nested within 117 states (level-3 units).

Limitations and reliability of the MAR data

There are some problematic issues associated with the use of the MAR dataset that is worth mentioning. Firstly, I intend to track separatist demands over time and to discover which factors that is associated with a change in such demands. Ideally, one should therefore have

⁴² There are also seven additional selection criteria (CIDCM/MAR 2008):

^{1.} Only groups in countries with at least 500.000 inhabitants.

^{2.} Only group that has a population of at least 100.000 or make up at least 1 percent of the country population.

Groups are included separately if residing in different countries.
 Advantaged minorities are included but not advantaged majorities.

^{5.} Temporary refugee and immigrant groups are excluded.

^{6.} Groups are coded at the highest within-country level of aggregation (i.e. Hispanics is coded as one group in the United States).

^{7.} The widest demographic definition is used to estimate membership in a group.

information on the groups over a large time-span in order to get a grasp of long-term trends. However, the dataset has been developed over four phases with different time spans, 1945-1990, 1990-1996, 1996-1999 and 1998-2003, each covering a varying number of ethnic groups and variables (CIDCM/MAR 2008). Because of the criteria for inclusion in the dataset, some groups were added as a new phase started, while others disappeared from the dataset depending on a shift in group status. The same goes for some of the variables, some were added in the newer phases as better information on the groups has become available and not all of the previous variables have been updated in newer versions. These factors complicate a longitudinal study of separatism using the MAR dataset.

Secondly, the selection criteria employed in the MAR dataset are clearly not random, nor does it cover the complete universe of ethnic groups, and the dataset therefore has some potential problematic aspects. Though the minimum condition of variance in the dependent variable is satisfied in the dataset (King et al. 1994), the dataset include only ethnic groups that are politically mobilized and "at risk". Groups that are not considered to be "at risk", such as the Saami minority in the Nordic countries is thus omitted from this dataset. This might cause a selection bias.

As Fearon (2003: 196) points out: "If we consider only oppressed or disadvantaged groups, we are truncating variation on the independent variable, and thus making it harder to detect a relationship between (say) discrimination and rebellion." Economic or political discrimination is often hypothesized to have an impact also on separatism. Based on the selection criteria in the MAR dataset, one possibly runs the risk of biasing the coefficients of these predictors toward zero.

However, if selection bias is unavoidable (as it is in this case), we should aim to ascertain the direction and magnitude of this bias (King et al. 1994: 133). At the least, one should therefore be cautious about rejecting discrimination predictors solely based on statistically insignificant coefficients, before control groups that are not "at risk" is included in the dataset.⁴³ The selection criteria employed in the dataset thus limits the scope of generalizations to be made from the results of this analysis to groups that are defined to be "at risk".

On the other hand, for the purpose of studying ethnic separatism and specifically why ethnic groups radicalize or moderate such demands, I draw support from Jenne et al. (2007:

⁴³ In fact, work is being undertaken to solve the problems of selection bias by the MAR project coordinators. Unfortunately, at the moment of writing, this update is still not available for researchers to be employed in statistical analysis.

545). They argue that the dataset includes all politically relevant groups that plausibly can raise collective demands against their host states. Thus, I do not consider the bias to be harmful for the inferences that is drawn based on the analysis.

In terms of reliability, there are two types, intra-observer and inter-observer. The first refers to the degree of consistency between measurements performed by different observers on the same units. The other type refers to the degree of consistency between repeated measurements on the same units performed by the same observers (Pennings, Keman, and Kleinnijenhuis 2006: 68).⁴⁴ The coding is performed by well-trained students, and reviewed by senior staff. Despite minor adjustments, it is argued in the codebook that all in all, the reliability and validity of the variable coding should be satisfactory. Therefore, I consider these arguments as well as the extensive use of the dataset for quantitative studies (Ayres and Saideman 2000b; Brancati 2006; Fox 2000, 2004; Gurr 1993; Gurr and Moore 1997; Ishiyama 2000; Jenne et al. 2007; Saideman and Ayres 2000), as a sign of its quality and reliability.

3.3.2 State-level data

Data on host states has mainly been obtained from the Quality of Government (QoG) dataset (Teorell, Holmberg, and Rothstein 2008).⁴⁵ A vast number of variables has been compiled from widely used datasets and then put together in two different QoG datasets; one is a cross-sectional dataset for 2002, and the other is a time-series dataset covering the years from 1946 to 2002. As I trace ethnic separatism over time I have used the latter. This dataset covers all the 192 nations that was recognized by the UN as of 2002, plus 13 historical nations that have ceased to exist during the interval, which gives a total of 205 nations (Teorell et al. 2008). I have data on all 117 states that is relevant for this thesis, i.e. the states that host one or more minorities at risk as defined in the MAR dataset during the years from 1990 to 2003. For a classification of federal systems I have used the categorization offered by Roeder (2009).

⁴⁴ Although neither inter-coder reliability nor the internal consistency of the MAR indicators has yet been screened systematically, this work is under progress. An external review of the internal consistency has been made and discovered some coding flaws that were adjusted immediately by the MAR project staff.

⁴⁵ The QoG is a compilation of various cross-national data on a wide range of variables covering aspects such as democracy; human rights; forms of government; electoral systems; corruption; and ethno-linguistic or religious fractionalization, to mention some.

Upon request, I was also fortunate enough to get access to Barbara F. Walter's (2006b) data on, amongst other aspects, state accommodation of ethnic groups.⁴⁶

In instances when states split up or two states merge into one, this always poses challenges for time-series analyses. In other words, how should one treat these states before and after a schism or merger, as continuous or separate units? In my dataset, the potentially problematic cases are the People's Republic of Yugoslavia pre-1992, Czechoslovakia pre-1993, the USSR, and Ethiopia pre-1993. However, with respect to Czechoslovakia and the USSR this problem becomes somehow irrelevant, as there is non-existent data in the MAR dataset on ethnic groups in these states for the years 1990-1994. I instead trace ethnic groups in the successor states of the Czech Republic, Slovakia and the former Soviet Republics from 1995 to 2003.

Yugoslavia in my dataset refers to the remainder of the pre-1992 federation, Serbia and Montenegro. The secessionist republics of the former Yugoslav federation, Croatia, Bosnia and Herzegovina, and Macedonia are included from 1995 to 2003, as data is missing also for ethnic groups in these states in the MAR dataset from 1990 to 1994. Ethiopia pre and post 1993 (that is, before and after the secession of Eritrea) is treated as a continuation of the same state.

3.4 Operationalization of the dependent and independent variables

The operationalization of data is defined as the efforts to "obtain an acceptable operational definition, which renders a *valid* transformation that can be *reliably* measured" (Pennings et al. 2006: 62). In other words, the validity of data measurements concerns as to what degree there is a an actual link between what we actually measure empirically and the concepts we intend to measure (Pennings et al. 2006: 67; Adcock and Collier 2001: 530). I will now present the operationalization of the variables that will be used to test hypotheses that were proposed in chapter two, and discuss the measurement validity of these variables.

⁴⁶ These data were used in her article "Information, uncertainty and the decision to secede". In order to measure data on state behavior in dealings with ethnic groups, Walter (2006b: 130) has collected data from sources like the Keesings Record of World Events, Encyclopedia Britannica, Lexis/Nexus, New York Times, The Economist, Agence France Presse, CNN, BBC, and group profiles from the MAR data project.

3.4.1 The dependent variable: the separatism index

Notwithstanding the clearly related character of different separatist claims, quantitative studies of separatism most often have focused on either purely secessionist demands or other radical forms of ethnic mobilization like rebellion, protest or civil war. Studies with a narrow focus, however, runs the risk of presenting incomplete causal explanations. Moreover, predictors associated with secessionism or ethnic extremism also tend to be present at periods of relative moderation (Jenne et al. 2007: 540). Acknowledging the dynamic nature of different separatist demands is therefore essential to get a better understanding of the causal links. This thesis therefore adopts a continuum-based conceptualization of separatism.

Efforts at quantifying separatist demands along a scale, using the Minorities at Risk dataset as well, is also present in the literature (Ishiyama 2000; Jenne et al. 2007). However, there are some differences between my approach and earlier contributions. By comparing my way of measuring separatism quantitatively with earlier contributions, my aim is solely to highlight potential problems with respect to measurement validity for the purpose of the *present* study and how I deal with these challenges.

In a study on various institutional arrangements' effects on separatist demands, Ishiyama (2000: 58) has constructed an index measuring what he calls political demands. The different indicator variables are weighted; each variable is recoded into dummy variables and then multiplied by one, two or three respectively according to how radical the demands are. Occasionally, however, some groups raise several claims simultaneously. Despite weighting the different indicator variables, by simply being an additive index, without controlling for the number of demands being raised at the same time, this index is, in my opinion, not that good at capturing either radicalization or moderation of separatist claims. I can offer an example with data from the MAR dataset to illustrate the potential problems this may cause. A group like the native Hawaiians in the USA would get the top score of six points. This means that this group raises all three forms of separatist demands. However, this does not necessarily make it more radical than a group like the Chechens in Russia that only claims political independence and gets a score of three points. Quite the contrary, I would argue that a group that raises several demands at the same time displays a certain will to compromise, whereas a group that sticks to the sole claim for independence is an uncompromising one. For the present study, aimed partly at tracking which factors that are associated with a radicalization or moderation of separatist claims, this operationalization is clearly not that suitable.

The dependent variable used by Jenne et al. (2007: 545) is somewhat different, measuring whether a group seeks in ascending order: *Affirmative action or protection from discrimination, cultural or linguistic autonomy, regional/territorial autonomy, or secession or irredentism.* Only the most radical demand is reported at any time. Hence, this measure does not take into account the fact that some groups raise several demands at the same time. To use the same example as above, by employing this index, the native Hawaiians and the Chechens would get the same score of four points, as these groups both have raised the most radical demand, despite that the former group seems to be more compromising than the other.

Separatism has also been quantified in alternative ways. In an analysis of secessionism in advanced democracies, Sorens (2005: 314) operationalizes his dependent variable as vote share for secessionist parties, arguing that the main advantage of this approach is its comparability. However, my main objection to measuring separatism with vote share is that not all separatist movements are represented by a political party. This would at first restrict the analysis to democracies, thus limiting the ability to generalize to a broad universe of ethnic groups. Furthermore, it runs the risk of biased results, as a group may potentially be separatist despite the absence of a political party voicing this sentiment. This point is also made by Hecther (1992: 268), who further argues that regional interests may also be promoted by national parties, which makes the vote share for regional secessionist parties an inadequate measure of this phenomenon. Finally, I aim to explain the presence of separatist *demands* in the first place, not the support for or success of political parties.

On the basis of these observations, I will offer an alternative way to measure separatism that may compensate for potential weaknesses in the abovementioned alternatives for the purpose of the present study. I have constructed an index⁴⁷ on the basis of four ordinal scale variables from the MAR dataset.⁴⁸ These variables measure the salience of autonomy grievances with respect to whether a group has voiced demands for *limited autonomy*, *greater regional autonomy*, *political independence (secessionism)* or *union with kindred groups* (*irredentism*).⁴⁹ According to the MAR codebook, the salience of such demands has been

⁴⁷ The separatism index used in this analysis is a new construct and should therefore not be confused with the separatism index (SEPX) that is listed in the MAR dataset.

⁴⁸ This variable is thus not metric, like for instance an *income* variable is. Whereas the values in metric variables are *actual* numbers which may be exposed to all common mathematical operations, the values in ordinal variables are categories which may be ranked as *bigger than* or smaller than. However, they tell us nothing about the distance between the different categories of values. Nonetheless, some scholars argue that ordinal variables with six or more values may be treated as metric and therefore are applicable in analyses that presupposes metric variables (Midtbø 2007: 32-33).

⁴⁹ Respectively these variables are named AUTGR5, AUTGR4, AUTGR3 and AUTGR2 in the original MAR dataset. For a more detailed description of these variables see the Codebook available at the MAR website.

coded "based on statements and actions in the period coded by group representatives, members, and outside observers who are knowledgeable about group objectives."

This index is based on the argument that a separatism index that is supposed to measure both radical and moderate demands must be weighted according to both how intense the demands are felt among the ethnic groups, and the number of demands raised by the group at any time. It is theoretically plausible to expect that a group that raises several demands simultaneously show certain will to meet half-way in their dealings with host state regimes. On the contrary, a group that claims nothing short of independence seems to be more radical and thus unwilling to settle for less than separate statehood.

The *separatism index* employed in this thesis thus gives the groups scores based on how radical the demands are, and how intense they are supported. Then the score is divided by the number of demands that are raised. To once more use my example groups, in this index the native Hawaiians would get a score of three points (5 + 3 + 1 / 3), as all three types of demands are coded as *issue significant*.

The Chechens on the other hand get a score of six, as they raise the most radical demand and at the same time it is coded as *issue important for most*. These points are given based on the scheme shown in TABLE 3.2.

Indicator variables	Issue important for most	Issue significant	Lesser salience/ Issue not important
Secessionist / Irredentist demand	6	5	0
Demand for widespread regional autonomy	4	3	0
Demand for limited regional autonomy	2	1	0

 TABLE 3.2: Separatism index score sheet

On the basis of this discussion, I argue that my operationalization of the dependent variable provides me with a valid measurement of separatist demands for the purpose of this analysis.

3.4.2 Group-level variables

All variables at level-1 and -2 are sampled from MAR. Level-1 variables are variables that display variation across time points, while level-2 variables are time-constant variables. What they have in common is that they measure characteristics that are specific to the *groups*.

Group traits and characteristics

To test hypothesis 1, whether it is the more ethnically distinct group that is the most likely separatists I will use the variable *ethnic distinctiveness*.⁵⁰ This is a composite measure of various variables measuring difference with respect to language, religion, social customs and race. The variable has values from a low of 0 (no differentials) to 11. With respect to measurement validity, this variable should cover the theoretical concept in a highly satisfactory way, as it is a relatively direct measurement of group distinctiveness. This variable does not vary over time and is therefore included in the level-2 part of the analysis.

To measure the effect of the relative population size for the ethnic groups (hypothesis 2), the variable *group population size* is used.⁵¹ This variable measures the group proportion of the wider country population in 1990. This is the starting year of my analysis which should provide me with a fairly accurate measure of the population size. Although I do not have estimates for each year of analysis, population trends in general are relatively slow-moving, perhaps with the exception of the incidence of major population flows caused by wars or changes in international borders. As a consequence this variable will be added at level-2. I am also here highly confident with respect to the measurement validity of this variable.

The ethnic group's geographic or spatial distribution (hypothesis 3) is measured by using *geographic concentration*.⁵² This dichotomous variable measures if a group is concentrated in one region (1) or not (0). This variable will be included at level-2. As is the case with group population size, one should expect spatial distribution to be a relatively slow-moving measure, unless extraordinary changes in habitant patterns occur as a cause of for instance war. I am also tracing a relatively limited range of years in my analysis which makes the possibility of large-scale changes in such patterns over these years less likely. Hence this variable should have high validity. The variable will be included at level-2 as a variable with time-constant effect.

⁵⁰ ETHDIFXX in MAR.

⁵¹ GPROP in MARDIS. MARDIS is an acronym for the Minorities at Risk Discrimination Dataset which also is available on the MAR project website (CIDCM/MAR 2008).

⁵² GROUPCON in MAR.

The effect of structural inequality on separatism (hypothesis 4a and 4b) is tested by using the variable *economic differentials*.⁵³ This is a composite variable that measures socially significant inequalities (which means differences that is seen as a distinguishing factor among the minority as well as the majority group) with respect to *income*, *land/property*, *higher education*, *presence in commerce*, *official positions* and *professions*. The variable may take the following values: -2 = advantaged (the group has three or more checked advantages), -1 = some advantages (the group has one or two checked advantages), 0 = no socially significant differences, 1 = slight differentials (differences on one or two specified qualities), 2 = substantial differentials (differences with respect to four specified qualities) and finally 4 = extreme differentials (differences with respect to five or six specified qualities).

This variable does not imply that the inequality that is measured is a result of direct discrimination, but rather an assessment of objective group differences as best as the MAR coders can judge. For that reason I argue that the variable should be highly valid for my investigation of the effect of structural inequality between minority and majority groups on separatist demands. This variable is coded for the period immediately preceding the inclusion of a group in the MAR dataset and is not updated. For that reason, I simply use the first available year in which a group has a value on this variable in order to give a score on this variable. Thus, this variable will be included at level-2 of the analysis.

Group grievances and motivations

In order to measure economic, cultural and political discrimination (respectively hypothesis 5, 6 and 7) I will use a set of dichotomous variables.⁵⁴ *Economic discrimination* is time-varying and will be included at level-1. The variable separates between no discrimination (0) and discrimination (1), and is a macro coding of the role of public policy and social practice in maintaining or redressing economic inequalities. In other words, this variable traces deliberate positive or negative discrimination as a contrast to the structural inequality variable *economic differentials*.

Cultural discrimination is measured by seven dichotomous variables: *Restrictions on religion, restrictions on use of language, restrictions on language instruction, restrictions on ceremonies, restrictions on appearance, restrictions on family life and restrictions on cultural organizations.* A value of 1 means that groups are discriminated, while 0 means no

⁵³ ECDIFXX in MAR.

⁵⁴ These dummy variables are recoded versions of ECDIS, CULPO1-CULPO7 and POLIC1-POLIC8 in MAR.

discrimination. Also, these variables show some variation over time and are included at level-1.

To measure political discrimination, I use eight different dichotomous variables separating between no discrimination (0) and discrimination (1). These variables cover a broad set of aspects of political discrimination: *Freedom of expression, freedom of movement*, *rights in judicial proceedings, restrictions on organizing, restrictions on voting rights, police/military recruitment, civil service access* and *access to higher office*. All these variables display none or limited variation over time and are therefore included at level-2.

To measure the effect of poor health conditions (hypothesis 8) and access to land (hypothesis 9), I use two different ordinal scale variables, *health conditions* and *land conditions*.⁵⁵ *Health conditions* is constructed by adding the values from two different variables, measuring the presence or absence of high birth-rates and poor public health conditions.⁵⁶ *Health conditions* have a value range from 0 (condition not present) and 6 (condition serious). *Land conditions* is constructed by adding three variables measuring the presence or absence of competition for vacant land, dispossession from land and forced internal resettlement.⁵⁷ This gives the variable a value range from 0 (condition not present) and 9 (condition serious). The mean values for each of the three time periods are used, and the variables are included at level-2.

In order to measure the effect of previous autonomy (hypothesis 10), the dummy variable *historical autonomy* is used. ⁵⁸ Here, 0 means no previous experience of autonomy, while 1 indicates the opposite. This variable is included at level-2, as it does not show variation over time.

I contend that the variables employed to measure economic, cultural and political discrimination, as well as the variables measuring health and land conditions are highly valid as they are relatively direct measures of the concepts that I intend to measure.

Group capacity and strategic power

Hypothesis 11 is tested by using the variable *kindred groups in power*.⁵⁹ This is a dummy variable, where 1 means that kindred groups are a dominant political power in a neighbouring state, and 0 means that there are no kindred groups in power. Hypothesis 12 is tested with the

⁵⁶ DMBIRTH (high birth-rate) and DMSICK (poor public health conditions) in MAR.

⁵⁷ DMCOMP (competition for vacant land), DMEVICT (dispossession from land) and DMRESET (forced internal resettlement) in MAR.

⁵⁸ AUTON in MAR.

⁵⁹ GC11 in MAR.

variable *number of segments in adjoining countries.*⁶⁰ To measure separatist activity among ethnic kin groups (hypothesis 13), the dummy variable *active separatism among kindred*, is used, where 1 indicates that there is active separatism and 0 indicates no such activity. Each of these variables are highly valid with respect to what I intend to measure. All of these variables will be included at level-2 of the analysis.

3.4.3 State-level variables

The variables that are presented in this section are state-level variables to be included at level-3 of the analysis. There is one exception, and that is *group autonomy status*. This will be explained more in detail in the succeeding section.

Power sharing arrangements

The test the effect of the various power sharing arrangements that were proposed in hypothesis 14a, 14b, 15a, 15b, 16a and 16b, three variables are used. The two variables that cover federal systems, *federations* and *ethnofederations* (hypothesis 14a, 14b, 15a and 15b) are coded on the basis of the very recent classification of federal systems offered by Roeder (2009). They are both dummy variables where 1 means that a state is either a federation or an ethnofederation, and 0 means they are not.⁶¹ These variables measure what is intended. *Federations* allow me to test the effect of territorially based federal systems, whereas *ethnofederations* tests federal systems in which the federal units are ethnically based.

To address hypothesis 16a and 16b of the effect of territorial autonomy, I will use a variable called *autonomy status*.⁶² This dummy variable gives a score of 1 for groups that enjoyed an autonomous status during 1990-1995, and 0 for groups that did not enjoy such a status. This variable is well suited for targeting whether a group that already possesses an autonomous status is more prone to demand further separation than groups that does not enjoy this privilege. Although this variable measures a group-level phenomenon, and hence will be included at level-2 of the analysis, I have and will consistently present it together with the other power sharing variables, as it is theoretically related to this group of variables.

⁶⁰ NUMSEGX in MAR.

⁶¹ The present federations in my dataset are: USA, Switzerland, Argentina, Venezuela, Germany, Brazil, Australia, Mexico and Malaysia. The ethnofederations are: Canada, Pakistan, India, Nigeria, Tanzania, Spain, Russia, Yugoslavia (Serbia and Montenegro), and Bosnia & Herzegovina (Roeder 2009: 205).

⁶² AUTON2 in MAR.

Regime type and durability

There are a variety of alternative measures available for testing the effect of regime types and democracy (hypothesis 17), and there is a heated debate as to which alternatives offer the best results in terms of conceptual validity and methodological reliability (for reviews and discussions of these matters see Bollen and Paxton (2000); Elkins (2000); Munck and Verkuilen (2002) and Hadenius and Teorell (2004)).

The discussion centres on whether one should use dichotomous or graded measures. Both Elkins (2000) and Hadenius and Teorell (2004) argue that graded measurements of democracy like those of the Freedom House and Polity indices, despite that both of these indices have been shown to suffer from some methodological and conceptual flaws, nonetheless performs superior to dichotomous measurements with respect to both construct validity and measurement reliability.⁶³ Arguably, this is so because dichotomous measures are sensitive to where cut points are set, as well as the potential loss of information ultimately decreases the reliability of such measures (Hadenius and Teorell 2004: 12-13; Elkins 2000).⁶⁴ I will therefore use this combined score of these variables which will be called *regime type*, which is a scale ranging with values ranging from democracy to authoritarian regimes.⁶⁵ It is constructed as a composite measure of the average scores on the Freedom House variables of Civil liberties and Political rights, and the Revised Combined Polity Score. Both these components have been transformed to a scale ranging from 0 to 10, and then they are averaged into a new variable with values from 0 (least democratic) to 10 (most democratic). I will use the mean score on *regime type* across all years of the analysis for each state. The validity of this variable should be regarded as high.

To test the effect of regime duration (hypothesis 18), the variable *regime durability* is used.⁶⁶ This variable measures the number of years since the most recent regime change (understood as change of three or more points on the Polity score over three years or less) or the end of a transition period (which is defined by the lack of stable political institutions). The first year in which a new polity has been established is given a score of 0, and then for each consecutive year this new polity still remains one point is added to the score. I use the country

⁶³ Hadenius' and Teorell's (2004) conclusion is based on a test of the following five leading indices: Vanhanen, Freedom House, Polity, ACLP and Reich.

⁶⁴ Having first concluded that Freedom House and Polity are the two best alternatives; Hadenius and Teorell (2004: 26) runs a test of the two indices over a selection of cases in which there is a large discrepancy between them. Although Polity performs slightly better than Freedom House in this test, the overall conclusion is that "the highest degree of credibility is provided by a combination of the Polity and Freedom House scores." (Hadenius and Teorell 2004: 29)

⁶⁵ In the QoG dataset this variable is called *fh_ipolity2*.

⁶⁶ In the QoG dataset this variable is called p durable.

scores in the year they are included in the analysis. Also this variable is consistent with the content of the theories and hypothesis.

The variable *presidentialism* is used to the effect of presidential systems on separatism (hypothesis 19a and 19b).⁶⁷ The variable is originally found in the Database of Political Institutions (Beck, Clarke, Groff, Keefer, and Walsh 2001), and also available in the QoG dataset. A value of 0 means *direct presidential*, a value of 1 means *strong president elected by assembly* and 2 means *parliamentary* (Beck et al. 2001: 172).⁶⁸ Then I have recoded the variable into a dummy variable by merging the scores of 0 and 1 into 1 (presidential), and 2 into 0 (parliamentary).

State reputation

In order to test whether previous state accommodation of ethnic group demands has an influence on separatist activism (hypothesis 20), I will use a variable that has been compiled by Barbara F. Walter (2006b). *Proportion of previous challenges accommodated*, contains the number of previous accommodations divided by the number of groups that had challenged the government between 1940 and the year under observation. For this variable I use the values observed in 1990, which is the starting year of my analysis. The variable directly measure what was proposed in the hypothesis, and therefore should be regarded as highly valid.

TABLE 3.3 provides a summary of the variables that are used to test the hypotheses in the next chapter. In total, there are ten level-1 variables, seventeen level-2 variables and six level-3 variables.

information on (a), (b), (c), then (d).

⁶⁷ This variable is called *dpi_system* in the QoG dataset.

⁶⁸ According to the DPI codebook, in cases where there is both a prime minister and a president the following criteria defines presidentialism:

a) Veto power: president can veto legislation and the parliament needs a supermajority to override the veto.

b)Appoint prime minister: president can appoint *and* dismiss prime minister and / or other ministers.

c) Dissolve parliament: president can dissolve parliament and call for new elections.

d) Mentioning in sources: If the sources mention the president more often than the PM then this serves as an additional indicator to call the system presidential (*Romania, Kyrgyzstan, Estonia, Yugoslavia*). The system is presidential if (a) is true, or if (b) **and** (c) are true. If no information or ambiguous

Level-1 variables	Level-2 variables	Level-3 variables
Level-1 variables Economic discrimination Restrictions on religion Restrictions on use of language instruction Restrictions on ceremonies Restrictions on appearance Restrictions on family life Restrictions on cultural organizations Health conditions Land conditions	Level-2 variables Historical autonomy Group autonomy status Group population size Ethnic distinctiveness Economic differentials Geographic concentration Number of segments in adjoining countries Active separatism among kindred Kindred groups in power Freedom of expression Freedom of movement Rights in judicial proceedings Restrictions on organizing Restrictions on voting rights Police/military recruitment Civil service access Access to higher office	Level-3 variables Ethnofederations Federations Regime type Regime durability Presidentialism Proportions of previous challenges accommodated

TABLE 3.3: Summary of the predictors at level-1, level-2 and level-3.

4 EMPIRICAL ANALYSIS AND RESULTS

In this chapter I present the results from the empirical analysis of the thesis. Firstly, I comment briefly on the descriptive statistics for each variable included in the analysis. Secondly, the results from the unconditional model are presented. Based on these results, the ICC, which serves to justify empirically whether a multilevel model is appropriate in the first place, is calculated. This is followed by a series of tests of eight different explanatory models including different categories of predictors at level-1, -2 and -3, in line with the theoretical framework and the hypotheses that were set forth in chapter two. After having tested the different theoretically anchored variables, the ultimate goal of the analysis is then to construct a model which includes the predictors at each level of analysis, that best accounts for both initial levels of separatism, as well as changes in separatist demands over time.

4.1 Descriptive statistics

In this part, I will provide a brief presentation and some comments on the descriptive statistics for the dependent and independent variables. In TABLE 4.1, I have listed the minimum and maximum values, mean values, standard deviation (S.D.) and N for each variable.⁶⁹

Separatism index, obviously, is the dependent variable. As explained in chapter three, section 3.4.1, this variable is a construction based on four different ordinal level variables, which gives the variable a minimum score of 0 and a maximum score of 6. The mean for the *separatism index* is 1.68, which shows that the average score for the sum of time measurements is *demands for limited regional autonomy*. The standard deviation of 2.05 indicates that there is considerable dispersion around the mean.

⁶⁹ Although mean and standard deviation are measures of respectively the central tendency and dispersion for metric variables, I have not included separate measures for ordinal variables, as all variables in the analysis are treated like metric variables.

	Minimum	Maximum	Mean	S.D.	N
Dependent variable					
Separatism index	0	6	1.68	2.05	781
Level-1 predictors					
Economic discrimination	0	1	.15	.35	781
Restrictions on religion	0	1	.15	.36	781
Restrictions on use of language	0	1	.18	.39	781
Restrictions on language instruction	0	1	.25	.43	781
Restrictions on ceremonies	0	1	.12	.32	781
Restrictions on appearance	0	1	.12	.32	781
Restrictions on family life	0	1	.04	.19	781
Restrictions on cultural organizations	0	1	.19	.39	781
Health conditions	0	6	1.14	1.57	781
Land conditions	0	6	.94	1.47	781
Trend variable	0	2	1.06	.80	781
Level-2 predictors					
Historical autonomy	0	1	.20	.40	283
Group autonomy status	0	1	.24	.43	283
Group population size	.00	.87	.12	.15	283
Ethnic distinctiveness	0	11	5.77	2.65	283
Economic differentials	-2	4	1.75	1.91	283
Geographic concentration	0	1	.51	.50	283
Number of segments in adjoining countries	0	4	1.34	1.25	283
Active separatism among kindred	0	1	.18	.39	283
Kindred groups in power	0	1	.30	.46	283
Freedom of expression	0	1	.27	.44	283
Freedom of movement	0	1	.31	.46	283
Rights in judicial proceedings	0	1	.28	.45	283
Restrictions on organizing	0	1	.40	.49	283
Restrictions on voting rights	0	1	.23	.42	283
Police/military recruitment	0	1	.35	.48	283
Civil service access	0	1	.38	.49	283
Access to higher office	0	1	.46	.50	283
Level-3 predictors					
Ethnofederations	0	1	.08	.27	117
Federations	0	1	.08	.27	117
Regime type	.06	10.00	5.62	3.04	117
Regime durability	0	181	20.80	30.13	117
Presidentialism	0	1	.73	.45	117
Proportions of previous challenges accommodated	.00	1.00	.02	.12	117

TABLE 4.1: Descriptive statistics for the dependent and independent variables.

Economic discrimination and all the *cultural restrictions* variables (ranging from *restrictions on religion* to *restrictions on cultural organizations*) at level-1 are dummy variables. The mean value for dummy variables may intuitively be interpreted as the proportion of units that is assigned with the value 1 (Midtbø 2007: 44). This means that 15 percent of the groups face economic discrimination, and meet restrictions on religious conduct, 18 percent on use of language, 25 percent on language instruction, 12 percent each

on ceremonies and appearance, 4 percent on family life, and finally, 19 percent on cultural organizations.

Both *health conditions* and *land conditions* have a value range from 0 to 6, where the maximum score of 6 means that the sufferings on health conditions are *serious* relative to other groups. For *land conditions* this maximum value of 6 indicates that no group suffers from *serious* conditions on more than two of the three indicator variables (as this variable has a possible maximum score of 9). The mean values for both of these variables are quite small, respectively 1.14 and 0.94, indicating that on average, most groups do not suffer seriously from poor health or land conditions relative to other groups in society. However, the standard deviations of 1.57 and 1.47 are relatively large. That indicates that there is a substantial amount of dispersion in the data. The *trend* variable is a measure used to model change in separatist demands, and further comments are therefore needless. Lastly, all variables at level-1 have an N of 781.

At level-2, historical autonomy, group autonomy status, geographic concentration, active separatism among kindred, kindred groups in power are all dummy variables. This means that 20 percent of the groups have had previous experience with autonomy, 24 percent enjoyed an autonomous status in 1990-1995, 51 percent are concentrated in one region, 18 percent have kindred groups in other countries that are also separatist, and, 30 percent of the groups have kindred that are in power in other states. Also, the political discrimination variables (listed from *freedom of expression* to access to higher office) are dummy variables, which means that 27 percent of the groups have suffered from restrictions on their freedom of expression during the years from 1990 to 2003 (as the political discrimination variables are temporally aggregated for the whole period of analysis). Furthermore 31 percent have faced restrictions on freedom of movement, 28 percent on their rights in judicial proceedings, 40 percent on restrictions on organizing, 23 percent on voting rights, 35 percent on police/military recruitment, 38 percent on access to civil service and 46 percent on access to higher office.

Group population size enumerates the proportion a group population makes up of the larger state population, and thus has values between 0 and 1. As we can see from the maximum value, the largest group relative to the entire state population constitutes 87 percent (which is the Shi'is in Bahrain). However, the mean value is considerably lower at 12 percent, which suggests that most of the groups are quite small in relative numbers. *Ethnic distinctiveness* is a scale based on a set of ordinal variables with a minimum score of 0 and maximum score of 11. The mean here is 5.77 and the standard deviation is 2.65, which shows

that most groups are found in the middle range of the scale, with a relatively large amount of dispersion surrounding the mean. The *economic differentials* variable is a scale that has a value range from -2 to 4 (where the minus scores means that groups have an advantaged position, 0 means no differences, and 4 means extreme disadvantages). The mean value of 1.75 suggests that most groups are moderately differentiated in a negative substantial way, while the standard deviation of 1.91 signifies a considerable amount of dispersion in the data. For all variables at level-2 there are 283 units.

The level-3 predictors have an N of 117 states on each variable. *Ethnofederations*, *federations* and *presidentialism* are all dummy variables. The mean values signals that there are 73 percent presidential systems and 8 percent each of the two types of federal systems among the 117 states. *Regime type* is a scale with a value range from 0 to 10. The minimum value here is .06 and the maximum value is 10. The mean value of 5.62 suggests that there is a small majority of democratic states, however with a relatively large amount of dispersion, as the standard deviation is 3.04. *Regime durability* lists consecutive years a regime has survived, and has a minimum value of 0, and a maximum score of 181 (which is the United States). The average age of regimes is 20.8 years, and the standard deviation is 30.13. *Proportion of previous challenges accommodated*, just like the group population size variable, varies between 0 and 1, where a score of 1 indicates that all previous challenges from separatist groups has been met by accommodation from their host states. The mean here is .02, which tells us that very few, only 2 percent of the states, in fact has accommodated a previous challenger.

4.2 Exploratory analysis

4.2.1 The unconditional model

As I mentioned in the previous chapter, there are theoretical, statistical, as well as empirical justifications applicable for assessing whether a multilevel analysis is the appropriate tool for a specific research question (Luke 2004). I have argued heavily in favour of such a methodological tool based on the theoretical framework surrounding the study of ethnic separatism (see chapter three, section 3.2.1). Now, it is time to check whether these expectations also hold for the actual empirical patterns in my data. A common procedure to check this is by calculating the intraclass correlation coefficient (ICC), ρ , which is obtained

through fitting an unconditional model in HLM (Luke 2004: 19).⁷⁰ This means that I first have to run an analysis of a simple model without predictors at the various levels. The results from fitting this model are presented in TABLE 4.2.

Fixed effect		Coefficient	Robust SE	P-value
Average initial separatism score, γ_{000} (***)		1.634	.145	.000
Average trend rate, γ_{100}		.018	.052	.731
Random effect	Variance component	<i>d.f.</i>	Chi-square	P-value
Level-1 variation				
Temporal variation, e _{tij}	.355			
Level-2 (groups within states)				
Group initial score, r_{0ij} (***)	3.470	163	1754.46	.000
Group trend rate, r_{1ii} (***)	.209	163	316.25	.000
Level-3 (between states)				
State mean score, u_{00i} (***)	.634	115	160.14	.004
State mean trend rate, u_{10j} (***)	.095	115	189.59	.000
Model fit	Observations			
Deviance = 2587.85	N (level-1) = 781			
Number of estimated parameters $= 9$	N (level-2) = 283			
AIC = 2605.85	N (level-3) = 117			

TABLE 4.2: The unconditional model of average initial separatism score and average trend rate.

Significance levels: (*) = p < .10, (**) = p < .05, (***) = p < .01 (two-tailed tests) Number of iterations (Maximum Likelihood estimation) = 19

The first part of the table shows the *fixed effects*, and the adhering standard errors for these effects. I have reported the *robust standard errors*, which compared to regular standard errors are better able to correct for heteroscedasticity, as well as handling non-normally distributed error terms (Hox 2002: 201).⁷¹ The intercept coefficient, γ_{000} , of 1.63 is interpreted as the average score on the *separatism index* for all ethnic groups in the period 1990-1994. As we can see, the intercept is significant with a p-value well below the .01 level. The average score in 1990-1994 is thus *demand for limited regional autonomy*, somewhere in the midst

⁷⁰ For a presentation of the ICC, see chapter three, section 3.2.3.

⁷¹ An examination of the residuals from the final model revealed that they were neither perfectly normally distributed nor homoscedastic. Whenever the residuals do not follow a normal distribution, the asymptotic standard errors are inconsistent and inaccurate, compared to the robust standard errors. This means that inferences based on the robust standard errors relaxes the dependency on the normality assumption, however, at the expense of some statistical power (Cora and Hox 2004: 130). The robust standard errors also provide more accurate significance tests and confidence intervals than asymptotic standard errors, when heteroscedasiticity is present (Hox 2002: 201). In order to work well the robust standard errors need a relatively large sample size at the highest level of analysis (Raudenbush and Bryk 2002: 276) Long and Erwin (1998) (in Hox 2002: 201) have suggested at least 100. In my case this should not be a problem as there is an N of 117 states at level-3.

between *issue important for most* and *issue significant*. The score is low due to the fact that there is a majority of groups that in fact is not separatist at all.

The second row shows the coefficient, γ_{100} , for the *trend* variable. This tells us that for each new time period, i.e. moving from 1990-1994 to 1995-1999 and 1995-1999 to 2000-2003, there is an average increase of .018 points on the *separatism index* for all groups.⁷² However, with a p-value of .731, the coefficient is not significant. The effect is clearly both weak and insignificant, which indicates that there is not a clear developmental trend in separatist demands across the entire selection of ethnic groups from 1990 to 2003. This is not that surprising, one should expect that some ethnic groups radicalize their demands over time, whereas others de-radicalize their demands, and yet others maintain a status quo. In other words, groups pursue separate agendas, and there is no evidence of a global trend of relaxation or escalation of ethnic separatist sentiment.

The next block of the table displays the *random effects*, respectively the level-1, -2 and -3 variance components. These components show us the amount of unmodelled variation at each level. As I mentioned in the previous chapter, these variance components may be used to calculate the ICC, which is a measure of the proportion of variance in the outcome that is found at the different levels of analysis. The level-2 unmodelled variance for the average initial separatism score is 3.47, and for the *trend* rate .21. There is thus a great deal of variation left to be explained with respect to average score in 1990-1994. The unmodelled variation on change is much lower. The equivalent values for the level-3 variance components are .63 and .10. This tells us that, there is considerably less variation to be explained at level-3 than at level-2.

The deviance statistic of 2587.8 provides me with a measure of the lack of fit between the observed data and the fitted model, and may be used as a baseline value with which to compare against different explanatory models (Hox 2002: 51). I also mentioned in the methods chapter that this provides me with an opportunity to test pairs of models against each other in a likelihood-ratio test (LR-test). This test compares the difference in deviance statistics of two different models, which has a chi-square distribution and degrees of freedom that equals the difference in the number of parameters in the models being estimated. Thus, it tests whether the inclusion of more predictors, moving from one model to another, is

 $^{^{72}}$ The *trend* variable has the values 0 = 1990-1994, 1 = 1995-1999 and 2 = 2000-2003, which means that the intercept shows the average separatism score in 1990-1994 (when the *trend* variable has the values of 0) because the *trend* variable is centred at 0. Alternatively, I could have substituted the values of 0 by -2, 1 by -1 and 2 by 0, and instead estimated the average separatism score in 2000-2003. However, I want to model the score in 1990-1994 and the changes in separatist demands from this period.

associated with a significant decrease in the deviance statistics, which would imply a better explanatory performance. In the ensuing analyses, I will compare the various models both against the baseline unconditional model (that was presented in TABLE 4.2) and the immediately preceding models.

The AIC value of 2605.85 is also a measure of model fit, but in contrast to the deviance, it is adjusted for number of parameters added. I have also reported the number of iterations needed in the Maximum Likelihood estimation of the model, which in this case are 19. Basically, the fewer iterations needed to estimate a model, the better (Hox 2002: 39).⁷³

4.2.2 The intraclass correlation coefficient (ICC)

Based on the following equation I can find the proportion of variance that lies between ethnic groups on initial score on the *separatism index* (Raudenbush and Bryk 2002: 239):

$$\frac{\sigma_{r_{0ij}}^2}{\sigma_{r_{0ij}}^2 + \sigma_{u_{00j}}^2} = \frac{3.47}{3,47 + .63} = .84$$

This gives an ICC of .84, which means that ethnic group accounts for about 84 percent of the variation in initial score on the *separatism index* (Luke 2004: 21). The same can be calculated for the level-3 variance:

$$\frac{\sigma_{u_{10j}}^2}{\sigma_{r_{1ij}}^2 + \sigma_{u_{10j}}^2} = \frac{.63}{3.47 + .63} = .15$$

This gives an ICC of .15, indicating that states account for about 15 percent of the variation in initial score on the *separatism index*. Clearly, most variance is accounted for by groups rather than states. What then about the rate of change in separatist demands? Based on the following equation we can find the percentage of variance that lies between ethnic groups on rate of change (Raudenbush and Bryk 2002: 239):

$$\frac{\sigma_{r_{1ij}}^2}{\sigma_{r_{1ij}}^2 + \sigma_{u_{10j}}^2} = \frac{.21}{.21 + .10} = .67$$

⁷³ Although the number of iterations is reported, I will not comment on this for the succeeding models, unless there were specific problems associated with the estimation process.

This gives an ICC of .67 for level-2, which is lower than the proportion of variance in initial separatism score at level-2. The same calculation may be applied to the level-3 variance:

$$\frac{\sigma_{u_{10j}}^2}{\sigma_{r_{1ij}}^2 + \sigma_{u_{10j}}^2} = \frac{.10}{.21 + .10} = .32$$

This gives an ICC of .32 at level-3, which indicates that states accounts for a substantially higher proportion of the variation on rate of change, than they do for initial separatist demands in 1990-1994.

These preliminary findings suggest that there are good empirical reasons for conducting a multilevel analysis of separatist demands; TABLE 4.2 shows that the variance components, both for initial score on the *separatism index* and for rate of change at both level-2 and level-3 are significant in a chi-square test.⁷⁴ Furthermore, the calculation of the ICC has shown that, while predictors associated with the ethnic groups seem to be substantially more important than state-level predictors in order to account for initial scores on the *separatism index*, this relative difference in proportion of variance decreases considerably with respect to change in separatist demands over time. Both group-level and state-level predictors are therefore needed to explain ethnic separatism.

4.3 Explanatory analysis: The conditional models

There is no single optimal way of extending a multilevel analysis from a simple unconditional model to more complex explanatory models. However, it is a common strategy to build the model stepwise, by adding predictors at the lowest level of analysis first, and then proceed by adding predictors at the higher levels of analysis (Luke 2004: 23). In an analysis that is as comprehensive as the present one, with respect to number of predictors to be included, I deem it necessary to remove insignificant variables as they appear underway in the analysis, and before moving to a new theoretical model. This will also make the analysis more parsimonious and easier to follow, as I proceed to test the different models. Furthermore, this enables me to construct a final combined model with the predictors that best explain ethnic

⁷⁴ It has been pointed out that one should be careful of putting too much weight on the fact that a variance component is significant, and what this actually tells us. The sizes of the variance components is more important than the p-values (Luke 2008: 551).

separatism. The analysis will therefore proceed in a series of steps, where the first step already has been performed through the examination of the unconditional model.

Next, I will examine a model were I include all level-1 predictors, which in my growth curve analysis means the linear time variable *trend*, and the other variables that are time-variant.⁷⁵ Then I will add the level-2 predictors also belonging to the same group of theoretical variables. The analysis proceeds by stepwise extending the models with level-2 predictors according to the theoretical categories of variables. After having tested the different variables at level-2, I will do the same with the level-3 predictors.

In general, whereas the intercept is allowed to vary, it is common to, at least initially treat the predictor slopes as fixed. This is called an *intercepts-as-outcome* model (Luke 2004: 23) or *intercept-only* model (Hox 2002: 51). It means that I expect an explanatory variable such as for example *geographic concentration* to have a similar effect across the entire sample of ethnic groups. However, in my model there is one exception in this application, and that is with respect to the time variable *trend*. As I aim to model not just *level* of separatism in 1990-1994, but also change in separatist demands for each ethnic group, the *trend* slope must also be allowed to vary across groups. Therefore, I will estimate what is termed an *intercepts-and-slopes-as-outcomes* model (Hox 2002: 53; Luke 2004: 14, 23), which means that I will add predictors at level-2 and -3 in order to predict both the intercept and the *trend* slope.⁷⁶

4.3.1 The level-1 predictors

Model 1: Group grievances and motivations part I

In this first explanatory model, I will include all predictors that are time-varying, which in my dataset is the variables measuring economic and cultural discrimination, and conditions of public health and access to land. Thus, in this first explanatory model, I will test hypothesis 5, 6, 8 and 9. Hypothesis 5 postulates that groups facing economic discrimination are more likely to be separatist. Hypothesis 6 expected that cultural discrimination increases the likelihood of separatism. Hypothesis 8 set forth that groups that suffer from poor public health conditions are more eager separatists, and finally, hypothesis 9 proclaimed that severe

⁷⁵ These variables represent the theories on *group grievances and motivations*; presented in chapter two, section 2.2.2. Although this group of variables is presented second to the theories on group traits in chapter two, I test this group of variables first in the analysis, as it is the only group of variables that includes time-variant predictors at level-1.

 $^{^{76}}$ The *trend* slope (change in separatist demands) can not be modelled by predictors at the same level. When I include predictors at level-2 and -3 however, I will be able to model the change overt time. In the multilevel terminology, this means that I will model cross-level interaction between predictors at level-2 or -3 and the *trend* variable at level-1.

restrictions on access to land and resources increases the likelihood of separatism. The results from this first explanatory model are presented in TABLE 4.3.⁷⁷

TABLE 4.3: Model 1: Effects of level-1 predictors of group grievances and motivations on initial
separatism score.

Fixed effect		Coefficient	Robust SE	P-value
Model for initial separatism score, π_{0ij}				
Model for mean separatism score within sta	ate j , β_{00j}			
Intercept, γ_{000} (***)		1.621	.169	.000
Trend slope, γ_{100}		.030	.050	.550
Economic discrimination, γ_{200}		041	.224	.854
Restrictions on religion, γ_{300}		135	.129	.298
Restrictions on language use, γ_{400}		.057	.193	.766
Restrictions on language instructions, γ	500	025	.194	.898
Restrictions on ceremonies, γ_{600} (**)		.448	.191	.020
Restrictions on appearance, γ_{700}		304	.242	.210
Restrictions on family life, γ_{800} (**)		703	.299	.019
Restrictions on cultural organizations, y	$v_{900}(**)$.321	.134	.017
Health conditions, γ_{1000}		036	.048	.447
Land conditions, γ_{1100}		.020	.043	.634
Random effect	Variance component	d.f.	Chi-sauare	P-value
<i>Random effect</i>	Variance component	<i>d.f.</i>	Chi-square	P-value
Level-1 variation		<i>d.f.</i>	Chi-square	P-value
Level-1 variation Temporal variation, e _{tij}	Variance component .338	<i>d.f</i> .	Chi-square	P-value
Level-1 variation Temporal variation, e _{tij} Level-2 (Groups within states)	.338	<i>d.f.</i> 163	<i>Chi-square</i> 1756.07	<i>P-value</i> .000
Level-1 variation Temporal variation, e _{tij} Level-2 (Groups within states) Group initial score, r _{0ij} (***)			-	.000
Level-1 variation Temporal variation, e_{tij} Level-2 (Groups within states) Group initial score, r_{0ij} (***) Group trend rate, r_{1ij} (***)	.338 3.348	163	1756.07	
Level-1 variation Temporal variation, e_{tij} Level-2 (Groups within states) Group initial score, r_{0ij} (***) Group trend rate, r_{1ij} (***) Level-3 (between states)	.338 3.348 .218	163	1756.07 335.24	.000 .000
Level-1 variation Temporal variation, e_{tij} Level-2 (Groups within states) Group initial score, r_{0ij} (***) Group trend rate, r_{1ij} (***)	.338 3.348	163 163	1756.07	.000 .000 .004
Level-1 variation Temporal variation, e_{tij} Level-2 (Groups within states) Group initial score, r_{0ij} (***) Group trend rate, r_{1ij} (***) Level-3 (between states) State mean score, u_{00j} (***) State mean trend rate, u_{10j} (***)	.338 3.348 .218 .610 .095	163 163 115	1756.07 335.24 159.08	.000
Level-1 variation Temporal variation, e_{tij} Level-2 (Groups within states) Group initial score, r_{0ij} (***) Group trend rate, r_{1ij} (***) Level-3 (between states) State mean score, u_{00j} (***) State mean trend rate, u_{10j} (***)	.338 3.348 .218 .610 .095 <i>Observations</i>	163 163 115	1756.07 335.24 159.08	.000 .000 .004
Level-1 variation Temporal variation, e_{tij} Level-2 (Groups within states) Group initial score, r_{0ij} (***) Group trend rate, r_{1ij} (***) Level-3 (between states) State mean score, u_{00j} (***) State mean trend rate, u_{10j} (***) Model fit Deviance = 2565.60	.338 3.348 .218 .610 .095 Observations N (level-1) = 781	163 163 115	1756.07 335.24 159.08	.000 .000 .004
Level-1 variation Temporal variation, e_{tij} Level-2 (Groups within states) Group initial score, r_{0ij} (***) Group trend rate, r_{1ij} (***) Level-3 (between states) State mean score, u_{00j} (***) State mean trend rate, u_{10j} (***)	.338 3.348 .218 .610 .095 <i>Observations</i>	163 163 115	1756.07 335.24 159.08	.000 .000 .004

Number of iterations (Maximum Likelihood estimation) = 18

Here, the intercept of 1.62 is the separatism score in 1990-1994 when all predictors at level-1 have the value of 0. Thus, the coefficient is interpreted as the score for an ethnic group that is not suffering from any kind of economic or cultural discrimination, poor public health conditions nor restrictions on access to land. The *trend* slope is still positive, with an increase of .03 points on the *separatism index* (a slight increase from the unconditional model) for each new time period, although not statistically significant. As can be seen from the p-values,

⁷⁷ The postscripts that follow each variable name (the γ 's) have different numbers attached to them, ₁₀₀ (when the numerator 1, comes first) this means it is a level-1 predictor. When extending the analysis with predictors at level 2 and 3, ₀₁₀ means it is a level-2 predictor and ₀₀₁ means it is a level-3 predictor (respectively, the numerator 1 comes second and third in the postscript).

three of the explanatory variables have a significant effect at the .05 level, and all three of them are measures of cultural discrimination. Whereas restrictions on ceremonies and restrictions on cultural organizations have a positive impact, in other words is associated with more radical separatist demands, *restrictions on family life* has an opposite effect. All these are dummy variables which separate between no restrictions and any level of restrictions. This means that groups that suffer from restrictions with respect to ceremonial activity have a .45 points higher score on the separatism index in 1990-1994 than groups that do not suffer from these restrictions. Groups that suffer from restrictions on cultural organizational activity have a .32 points higher score. To the contrary, groups that face restrictions on family life have a .70 points lower initial score, compared to groups that do not face these restrictions. Comparatively, restrictions on family life have the most profound effect, followed by restrictions on ceremony and restrictions on cultural organizations. Neither economic discrimination, health conditions nor land conditions seems to have an impact on separatist demands. The same applies to restrictions on language use, restrictions on language instructions and restrictions on appearance.

A closer look at the random effects reveals that the unmodelled variation for average separatism score in 1990-1994 at level-2 has decreased from 3.47 in the unconditional model to 3.35 in the model with all level-1 predictors. This is the desired outcome, as it indicates that a higher portion of the variance is accounted for by the explanatory model than by the unconditional model. There is also a slight decrease in the level-3 variance component for the initial separatism score from .63 to .61. With respect to the variance components for the trend variable, this model does not perform better than the unconditional model. However, this is not unexpected, as I have not added predictors of this change variable yet.

The results from the likelihood-ratio test of the difference in deviance (model fit) between this explanatory model and the baseline model is presented in TABLE 4.4.

unconditional model.	
Chi-square statistic (**)	22.24
Degrees of freedom	10
P-value	.014

TABLE 4.4: Likelihood ratio-test of Model 1 and the

Significance levels: (*) = p < .10, (**) = p < .05, (***) = p < .01

The chi-square statistic of 22.24 is significant at the .05 level, which tells us that Model 1 has a better model fit compared to the model without predictors. This is furthermore supported by the decrease in AIC from 2605.85 to 2603.60, despite the addition of ten new variables.

However, it should be noted that the reduction is quite small, and only three of the level-1 predictors had a significant effect.

With respect to the hypotheses, this analysis finds no support for hypothesis 5; *economic discrimination* has no significant effect on separatist demands. For hypothesis 6, the results are mixed. Some predictors of cultural discrimination are significant whereas others are insignificant. Additionally, while *restrictions on ceremonies* and *restrictions on cultural organizations* perform in line with the hypothesis, *restrictions on family life* has an opposite effect. This may suggest that the predictors of cultural discrimination represent separate phenomena, rather than being indicators of a larger one-dimensional phenomenon. Neither hypothesis 8 nor hypothesis 9 is supported by this analysis; the effect of public health conditions and land access is not significant.

4.3.2 The level-2 predictors

Model 2: Group grievances and motivations part II

In this model, I have kept the variables that turned out to be significant in Model 1 (the three variables measuring cultural discrimination) and then added the level-2 variables adhering to the same theoretical perspective of *group grievances and motivations*.⁷⁸ In hypothesis 7, it was claimed that groups that suffer from political discrimination are more likely to be separatist. Hypothesis 10 suggested that groups that historically have enjoyed an autonomous status should be more disposed to separatism. The results from testing these hypotheses are presented in TABLE 4.5.

⁷⁸ Basically, the only reason for separating this large group of predictors into level-1 and level-2 predictors, was as I mentioned previously, that the variables at level-1 describes group-level characteristics that varies over time, whereas the predictors at level-2, which also taps group characteristics, show little or no variance over time. I have also run an analysis where I included all the *group grievances and motivations* variables at the same time, but it had no drastic effects on coefficients or p-values, and therefore no consequences for the inclusion or exclusion of significant variables from the models.

Fixed effect		Coefficient	Robust SE	P-value
Model for initial separatism score, π_{0ij}				
Model for mean separatism score within s	state j, β_{00i}			
Intercept, γ_{000} (***)		1.431	.208	.000
Restrictions on ceremonies, γ_{100} (*)		.356	.200	.076
Restrictions on family life, γ_{200} (**)		680	.315	.031
Restrictions on cultural organizations,	γ ₃₀₀	.157	.153	.308
Historical autonomy, γ_{010} (*)	1500	.532	.311	.088
Freedom of expression, γ_{020} (*)		.599	.322	.063
Freedom of movement, γ_{030}		.018	.358	.959
Rights in judicial proceedings, γ_{040}		374	.337	.270
Restrictions on organizing, γ_{050} (***)		1.294	.275	.000
Restrictions on organizing, γ_{050} ()		.422	.302	.164
		.050	.154	.104
Police/military recruitment, γ_{070}				
Civil service access, γ_{080}		563	.414	.175
Access to higher office, γ_{090} (**)		817	.348	.020
Model for trend rate in separatist demands, π	lij			
Model for mean trend rate within state <i>j</i> , (B_{10i}			
Intercept, γ_{100}	5	027	.070	.702
Historical autonomy, γ_{110}		.070	.091	.439
Freedom of expression, γ_{120}		.077	.117	.511
Freedom of movement, γ_{130}			.100	.840
Rights in judicial proceedings, γ_{130}		020 .164	.151	.280
Restrictions on organizing, γ_{140}		191	.120	.113
Restrictions on voting rights, γ_{150} (**)		249	.103	.016
Police/military recruitment, γ_{160}		142	.120	.237
Civil service access, γ_{170}		.225	.120	.135
Access to higher office, γ_{180}		.118	.113	.299
Access to higher office, 7180		.110	.115	.277
Random effect	Variance component	<i>d.f.</i>	Chi-square	P-value
Level-1 variation	2.4-			
Temporal variation, e _{tij}	.345			
Level-2 (Groups within states)				
Group initial score, r _{0ij} (***)	2.964	154	1637.16	.000
Group trend rate, $r_{1ij}(***)$.205	154	328.09	.000
Level-3 (between states)				
State mean score, u_{00j} (***)	.424	115	145.07	.030
State mean trend rate, u_{10j} (***)	.060	115	161.55	.003
Model fit	Observations			
Deviance = 2515.88	N (level-1) = 781			
Number of estimated parameters $= 30$	N (level-1) = 781 N (level-2) = 283			
AIC = 2575.88	N (level-2) = 203 N (level-3) = 117			
AIC = 2313.00	10(10001-3) - 117			

TABLE 4.5: Model 2: Effects of level-2 predictors of group grievances and motivations on initial separatism score and change in separatist demands.

Significance levels: (*) = p < .10, (**) = p < .05, (***) = p < .01 (two-tailed tests) Number of iterations (Maximum Likelihood estimation) = 18

The first block of the table presents the coefficients for the predictors of the mean initial separatism score. Again, the intercept of 1.43 is the expected separatism score in 1990-1994 when all predictors has the value of 0. Notice that the level-1 predictor *restrictions on cultural organizations* has lost its significance after the inclusion of the new level-2 variables.

The other two cultural discrimination variables at level-1, *restrictions on ceremonies* and *restrictions on family life*, do still have respectively positive and negative effects at the .10 and .05 level. However, with coefficients of .35 and -.68, both of these variables' effects have lost some strength from the previous model.

Historical autonomy has a significant positive effect at the .10 level. Groups that have experienced historical autonomy have a .53 points higher initial score on the *separatism index*. Of the variables that measure various aspects of political discrimination, *freedom of expression* and *restrictions on organizing* have significant positive effects respectively at the .10, .001 level and *access to higher office* a significant negative effect at the .05 level. Each of these variables are dichotomous, which means that groups that suffer from a lack of freedom of expression have a .59 points higher initial score on the *separatism index*, while groups that face limited opportunities to organize politically have a 1.29 points higher score on the *separatism index*. Contrastingly, groups that are denied access to higher office have a .82 points lower initial score. *Freedom of movement, rights in judicial proceedings, restrictions on voting rights, police/military recruitment* and *civil service access* on the other hand do not have significant effects on the initial score.

The second block of the fixed effects part of the table present the coefficients, robust standard errors and significance levels of the level-2 predictors' effect on the *trend* slope, that is, the rate of change in separatist demands over time. The *trend* slope has become negative, which means that on average, controlled for the predictors in Model 2, separatist demands decreases by .027 points for each new time period. However, this coefficient is still not significant. Of all the predictors at both level-1 and level-2, only *restrictions on voting rights* have a significant negative effect at the .05 level. For each increase in the *trend* variable, from 1990-1994 to 1995-1999 and from 1995-1999 to 2000-2003, groups that face restrictions on voting rights have a .25 point higher decrease in separatist demands for each new time period than groups that does not face such restrictions. In other words, restricting voting rights has a de-radicalizing effect on separatist demands over time. It should be noted that *restrictions on organizing* and *civil service access* have p-values right above the .10 level, and must be further assessed before they can be rejected as predictors of changes in separatist demands.

The next block of the table presents the unmodeled variance at the different levels. For the initial separatism score at level-2 this variance has now decreased from 3.35 in Model 1 to 2.96 in Model 2, which is a relatively substantial decrease. With respect to the variance component of the *trend* slope at level-2 there is only a minimal decrease from .22 in Model 1 to .205 in Model 2. This is only logical, as only *one* of the variables included in Model 2 had a

significant effect on the *trend* slope. In other words, other predictors are needed to decrease this unmodelled variance. The level-3 variance component for the initial score displays a decrease to .42 from .61. This is a bit surprising, as I have not included any level-3 predictors yet. One could therefore expect that this component should decrease even further in later models. Finally, the level-3 variance component for the *trend* slope has decreased to .05.

The deviance statistics is reduced from Model 1, which is a sign of better model fit. The same goes for the AIC value of 2575.88, compared to 2603.60 in Model 1. The results from the likelihood-ratio tests presented in TABLE 4.6, shows that this model offers a significant improvement (with p-values well below the .01 level) from both the baseline unconditional model and Model 1.

 TABLE 4.6: Likelihood-ratio test of Model 2 versus

 the unconditional model and Model 1.

Unconditional	Chi-square statistic (***)	71.97
model	Degrees of freedom	21
comparison	P-value	0.000
Model 1 Comparison	Chi-square statistic (***) Degrees of freedom P-value	49.72 11 0.000

Significance levels: (*) = p < .10, (**) = p < .05, (***) = p < .01

When considering the results against the hypotheses, both hypothesis 7 and 10 reaches some support. With respect to the latter, the analysis shows that groups that have previously experienced an autonomous status are more likely to be separatist in 1990-1994. However, the support for hypothesis 7 is somewhat less clear-cut. This is due to the fact that *freedom of expression* and *restrictions on organizing* serve to increase the likelihood of separatism, while *access to higher office*, performs in the opposite direction of what was hypothesized. *Restrictions on voting rights* similarly have a negative effect on rate of change in separatist demands. Just like the cultural discrimination variables it thus seems that these political discrimination variables are not one-dimensional.

To summarize then, although some of the variables have performed differently than what was expected beforehand, the results from testing the first group of theoretical variables leave me with seven predictors to be included in the succeeding analyses: *restrictions on ceremonies*, *restrictions on family life*, *historical autonomy*, *freedom of expression*, *restrictions on voting rights*, *access to higher office* as predictors of the average separatism score in 1990-1994 and *restrictions on voting rights* as a predictor of change in separatist demands.

Model 3: Group traits and characteristics

In Model 3, the various defining aspects of group identities that were presented under the heading *group traits* in chapter two are tested.⁷⁹ I will thus test hypothesis 1, 2, 3, 4a and 4b. In hypothesis 1 it was argued that ethnically distinct groups are more likely to be separatist. Hypothesis 2 suggested that separatist demands are more likely among groups that are large relative to other groups in a state. Hypothesis 3 proposed that groups that are geographically concentrated in *one* region are more prone to be separatist. While hypothesis 4a proclaimed that it is the economically disadvantaged groups (groups differentiated in a negative way) that are the most eager separatist, hypothesis 4b set forth an opposite assumption, that rather it is the wealthier groups that will have most valid incentives to opt for separatism. The results from this analysis are presented in TABLE 4.7.

⁷⁹ Presented in chapter two, section 2.2.1.

TABLE 4.7: Model 3: Effects of group traits and characteristics on initial separatism score and change	e in
separatist demands.	

Fixed effect		Coefficient	Robust SE	P-value
Model for initial separatism score, π_{0ij}				
Model for mean separatism score within sta	ate j , β_{00i}			
Intercept, $\gamma_{000}(***)$		1.003	.375	.009
Restrictions on ceremonies, γ_{200} (**)		.387	.190	.041
Restrictions on family life, γ_{300} (**)		669	.294	.023
Historical autonomy, γ_{010}		.494	.311	.113
Freedom of expression, γ_{020} (*)		.557	.285	.052
Restrictions on organizing, γ_{030} (***)		1.096	.249	.000
Access to higher office, γ_{040} (***)		843	.239	.001
Group population size, γ_{050}		923	.884	.298
Ethnic distinctiveness, γ_{060}		020	.052	.690
Economic differentials, γ_{070}		.064	.064	.315
Geographic concentration, γ_{080} (***)		.728	.228	.002
Model for trend rate in separatist demands, π_{1ii}				
Model for mean trend rate within state <i>j</i> , β_1				
Intercept, γ_{100}	Uj	030	.111	.785
Restrictions on voting rights, γ_{120} (*)		180	.109	.099
Group population size, γ_{120}		369	.468	.431
Ethnic distinctiveness, γ_{130}		.010	.016	.548
Economic differentials, γ_{140}		.010	.010	.315
Geographic concentration, γ_{150}		026	.086	.763
Random effect	Variance component	<i>d.f.</i>	Chi-square	P-value
Level-1 variation	Variance component	u.j.	Chi-square	1-value
Temporal variation, e_{tij}	.346			
Level-2 (Groups within states)	.540			
Group initial score, r _{0ii} (***)	2.683	155	1444.60	.000
	.206	155	322.63	.000
Group trend rate, r_{1ij} (***)	.200	138	522.05	.000
Level-3 (between states)	.674	115	173.87	.000
State mean score, u_{00j} (***)				
State mean trend rate, u_{10j} (***)	.077	115	172.92	.001
Model fit	Observations			
Deviance = 2507.90	N (level-1) = 781			
Number of estimated parameters $= 24$	N (level-2) = 283			
AIC = 2555.90	N (level-3) = 117			
Significance levels: $(*) = p < .10, (**) = p < .0$		ailed tests)		

Significance levels: (*) = p < .10, (**) = p < .05, (***) = p < .01 (two-tailed tests) Number of iterations (Maximum Likelihood estimation) = 18

The intercept coefficient has decreased further from Model 2 to 1.00 in Model 3, when all predictors, except for *group population size*, have the value of $0.^{80}$ The *trend* slope is now - .03, suggesting that for each new time period there is a decrease of .03 points on the

⁸⁰ *Group population size* is grand mean centred, which means that is has been transformed by subtracting the grand mean of the variable. Centering can be useful for a number or reasons (Luke 2004: 52-53) as for instance when a variable has no meaningful zero-point. I have centred the population variable, because it makes little sense to interpret the intercept, when the population size is held at zero (which in practice would imply that the group does not exist at all). The coefficient for this variable is instead interpreted as the deviation from the grand mean (Luke 2004: 48).

separatism index, although its p-value is over the .10 level. With respect to explaining initial separatism score, the level-1 predictors of cultural discrimination do still have significant effects in the same direction and with roughly the same strength. All but one of the level-2 predictors from the preceding model still has significant effects in the same directions. *Historical autonomy* has lost its statistical significance, with a p-value just above the .10 level. As this may be due to sensitivity with respect to the addition of new variables, it should be tested also in the next model. The other level-2 predictors' effects are roughly the same as in Model 2. *Restrictions on organizing* has the most notable decrease in coefficient strength from 1.29 in Model 2 to 1.09 in Model 3. The only significant predictor of changes in separatist demands in Model 2, *restrictions on voting rights*, still has a significant negative effect, although this time at the .10 level. The coefficient has also decreased from -.25 to -.18.⁸¹

Of the four newly added variables, only one of them has a significant effect. *Group population size, ethnic distinctiveness* and *economic differentials* all fail to obtain significant effects on the initial separatism score. *Geographic concentration*, on the other hand, has a significant positive effect at the .01 level. Ethnic groups that are geographically concentrated in one region, thus have a .73 point higher score on the *separatism index* in 1990-1994, than groups that are more geographically dispersed.

The level-2 variance component for the average initial score has decreased further from 2.96 in Model 2 to 2.68 in Model 3. This indicates that Model 3 better accounts for the variation at level-2 than Model 2. However, the level-2 variance component for the *trend* slope stays the same. As the model failed to add variables with predictive capacity on the rate of change, this is not unexpected. The level-3 variance component for the initial score has in fact increased from .42 to .67, whereas the variance component for the *trend* slope also has increased to .07. This suggests that level-3 variables are needed in order to decrease the unexplained variance at this level.

The results from the likelihood-ratio tests presented in TABLE 4.8 show that Model 3 is significantly better than the baseline model, with a chi-square of 79.94. Although the deviance statistic has decreased from Model 2 to Model 3, the likelihood-ratio test shows that this decrease is not significant. However, one of the predictors that were added in Model 3

⁸¹ *Restrictions on organizing* and *civil service access* (TABLE 4.5) had a p-value just above the .10 level in Model 2 as predictors of rate of change in separatist demands. I therefore reran Model 3 in a separate test with these predictors included, to see if the p-values changed from Model 2 to Model 3. While *restrictions on organizing* got a p-value of .455, and hence well above the .10 level, *civil service access* on the other hand had a p-value of .061 which is significant at the .10 level. This variable therefore needs further testing also in the next model.

had a significant effect on initial separatism score, and for that reason it is still justifiable to consider Model 3 a better model than Model 2. This is supported by the AIC value that has decreased from 2575.88 in Model 2 to 2555.90 in Model 3.

unconditional	model and Model 2.	
Unconditional	Chi-square statistic (***)	79.95
model	Degrees of freedom	15
comparison	P-value	.000
Model 2	Chi-square statistic	7.97
	Degrees of freedom	6
comparison	P-value	.239

TABLE 4.8: Likelihood-ratio test of Model 3 versus the

Significance levels: (*) = p < .10, (**) = p < .05, (***) = p < .01

When considering the results against the hypotheses, it becomes clear that only hypothesis 3 is supported by the analysis: Groups that are geographically concentrated in one region are more likely to be separatist. Hypothesis 1, 2, 4a and 4b on the other hand, are not supported by the analysis.

Model 4: Group capacity and strategic leverage

In this part of the analysis, I will evaluate the impact of variables relating to group capacities as well as sources of strategic power, for predicting separatist demands. This means that I will add a new a group of variables at level-2: Number of segments in adjoining countries, active separatism among kin groups and kindred groups in power.

Hypothesis 11 suggested that having ethnic kin dominance in a nearby state will lead to more radical separatist demands. Hypothesis 12 proposed that the higher the number of segments a group has in other countries the more likely it is itself will be separatist. Finally, hypothesis 13 proclaimed that separatism among ethnic kin groups in other countries is likely to lead to radical separatist demands. The results from this analysis are presented in TABLE 4.9.

TABLE 4.9: Model 4: Effects of group capacity and strategic power on initial separatism score and change in separatist demands.

	Coefficient	Robust SE	P-value
tate j , β_{00j}			
·	.997	.224	.000
	.404	.184	.029
	675	.298	.024
	.529	.277	.057
Restrictions on organizing, γ_{020} (***) Access to higher office, γ_{030} (***)		.220	.000
	788	.240	.002
	.770	.203	.000
tries, γ_{050}	155	.096	.107
(**)	.889	.390	.023
	.446	.290	.126
ii			
10]	.063	.068	.360
Intercept, γ_{100} Restrictions on voting rights, γ_{110}		.097	.143
tries, γ_{120}	.048	.031	.123
			.680
	269	.111	.016
Variance component	<i>d.f.</i>	Chi-square	P-value
-			
.347			
2.730	156	1538.77	.000
.201	159	321.39	.000
.506	115	158.14	.005
.072	115	171.09	.001
Observations			
N (level-1) = 781			
10101011 = 701			
N (level-2) = 283			
	ttries, γ_{050} (**) ij 10j ttries, γ_{120} Variance component .347 2.730 .201 .506 .072 Observations	tate j, β_{00j} .997 .404 675 .529 1.029 788 .770 .155 (**) .889 .446 ij 10j .063 143 .446 .143 .048 052 269 Variance component d.f. .347 2.730 .347 2.730 .506 .115 .072 .155 .529 .555 .529 .529 .529 .529 .529 .555 .529 .529 .555 .529 .529 .555 .529 .529 .555 .529 .506 .115 .072 .115	tate j, $β_{00j}$ 997 . 224 .404 .184 675 .298 .529 .277 1.029 .220 788 .240 .770 .203 .155 .096 (**) .889 .390 .446 .290 ij 10j

Significance levels: (*) = p < .10, (**) = p < .05, (***) = p < .01 (two-tailed test Number of iterations (Maximum Likelihood estimation) = 18

The intercept has decreased slightly from Model 3 to .99, when all the predictors have the value of 0. The *trend* slope has a positive effect of .06. However, the p-value is not below the .10 level. The level-1 predictors of cultural discrimination remain significant predictors of initial separatism score with roughly the same strength also when controlled for the group capacity variables. The same applies to the level-2 predictors of political discrimination on initial separatism score.⁸²

⁸² I also here ran a separate test of Model 4 including *historical autonomy* (which was just above the .10 level in Model 3) as a predictor of initial separatism score, and *civil service access* as a predictor of change in separatist

Among the newly added variables, *active separatism among kindred* has a significant positive effect at the .05 level on the initial separatism score. Groups that have kindred groups in other countries that also pursue a separatist agenda have a .89 points higher initial score on the *separatism index*. Neither *kindred groups in power*, nor *number of segments in adjoining countries* have a significant effect on initial separatism score. However, both of these variables' coefficients have a p-value slightly above the .10 level. Further testing is therefore needed in order to decide whether they should be considered as important predictors of initial separatism score or not.

The previously significant predictor of the *trend* slope, *restrictions on voting rights*, has lost some strength and also has reached a p-value over the .10 level. However, since it has already proven to be a relatively stable predictor of change in separatist demands in the preceding models, one should be cautious of eliminating it. I will therefore include it in the next model, in order to see if it still is insignificant. Of the group capacity variables, only *kindred groups in power* have a significant *negative* effect, which is in the opposite direction of what was hypothesized. For each increase in the *trend* variable, groups that have kindred in power in a neighbouring state relaxes their separatist demands by -.27 points, compared to an increase of .06 points for those groups that does not have kindred in power. The other two predictors are insignificant.

The level-2 variance component for the intercept and the *trend* slope is relatively stable, although the former has in fact increased from 2.68 in Model 3 to 2.73 in Model 4. However, the level-3 variance component for the intercept has decreased from .67 to .50. Although both the deviance statistic and the AIC values have improved marginally, the results from the likelihood-ratio tests shown in TABLE 4.10, suggests that Model 4 is not significantly better than Model 3. Nevertheless, both *active separatism among kindred* and *kindred groups in power* are both significant predictors of respectively level and change in separatist demands.

demands, to see if there occurred a change in p-values. Both of them now turned out to be insignificant with p-values of respectively .187 and .115, indicating that these variables perform inconsistent across various models.

Unconditional	Chi-square statistic (***)	83.64
model	Degrees of freedom	13
comparison	P-value	.000
Model 3 Comparison	Chi-square statistic Degrees of freedom P-value	3.70 2 .155

 TABLE 4.10: Likelihood-ratio test of Model 4 versus

 the unconditional model and Model 3.

Significance levels: (*) = p < .10, (**) = p < .05, (***) = p < .01

Hypothesis 13 is supported by the results from the test of Model 4, having separatist kin groups in neighbouring states increases the likelihood of a group being separatist at the onset of the analysis. Hypothesis 11 on the hand is not supported, as *kindred groups in power* had a negative instead of a positive effect: Having kindred groups in power serve to deradicalize these separatist demands over time. Hypothesis 12 is neither supported by the analysis. I have now tested all the variables that are tied to group-level theories at level-1 and -2 of the analysis. Now, I will turn to the level-3 predictors associated with the host states.

4.3.3 The level-3 predictors

Model 5: Power sharing arrangements

In this model, I will test the level-3 part of the theories on power sharing arrangements. In chapter two I set forth hypotheses that related to two different types of federal systems, *ethnofederations* and *federations*, and both will be tested here. I also discussed the effect of autonomy regimes, and although this effect is measured with a level-2 predictor, I have included in Model 5, as it is theoretically related to the other two types of power-sharing arrangements.⁸³

Whereas hypothesis 14a argued that *federations*, distinguished by symmetry and territorially based federal units, should have a neutralizing impact on separatism, hypothesis 14b launched an opposite expectation. Hypothesis 15a proclaimed that *ethnofederations*, with federal units organized around ethnic identity, are more likely to temper separatism as they serve to accommodate ethnic demands, while hypothesis 15b instead expected such arrangements to have an inflammable effect on separatism. Lastly, hypothesis 16a proposed that the granting of autonomy would hamper ethnic separatism, while hypothesis 16b

⁸³ This was discussed more in detail in chapter two, section 2.3.1.

expected such granting to have the unwanted effect of stimulating further separatism. The results from testing Model 5 are presented in TABLE 4.11.

TABLE 4.11: Model 5: Effects of power sharing arrangements on initial separatism score and change in
separatist demands.

Fixed effect		Coefficient	Robust SE	P-value
Model for initial separatism score, π_{0ii}				
Model for mean separatism score within s	tate j , β_{00i}			
Intercept, $\gamma_{000}(***)$.694	.231	.004
Restrictions on ceremonies, γ_{200} (***)		.516	.175	.004
Restrictions on family life, γ_{300} (**)		671	.282	.018
Freedom of expression, γ_{010} (*)		.525	.269	.051
Restrictions on organizing, γ_{020} (***)		.885	.205	.000
Access to higher office, γ_{030} (***)		628	.235	.008
Geographic concentration, γ_{040} (**)		.526	.207	.012
Active separatism among kindred, γ_{050}	(**)	.671	.303	.027
Group autonomy status, γ_{060} (***)		1.884	.297	.000
Ethnofederations, γ_{001}		.027	.371	.942
Federations, γ_{002} (**)		635	.317	.047
Model for trend rate in separatist demands, π_1 Model for mean trend rate within state <i>j</i> , β				
Intercept, γ_{100} (*)	10j	.070	.053	.191
Restrictions on voting rights, $\gamma_{110}(*)$		163	.089	.069
Kindred groups in power, $\gamma_{120}(*)$		193	.099	.009
Group autonomy status, γ_{120} (**)		269	.107	.013
Ethnofederations, γ_{101} (**)		.272	.112	.013
Federations, γ_{102} (**)		.615	.287	.034
Random effect	Variance component	<i>d.f.</i>	Chi-square	P-value
Level-1 variation				
Temporal variation, e _{tij}	.353			
Level-2 (Groups within states)				
Group initial score, r _{0ij} (***)	2.321	157	1288.87	0.000
Group trend rate, r_{1ij} (***)	.177	160	296.79	0.000
Level-3 (between states)				
State mean score, $u_{00j}(***)$.403	113	158.55	.003
State mean trend rate, u_{10j} (***)	.052	113	165.00	.001
Model fit	Observations			
Deviance = 2447.07	N (level-1) = 781			
Number of estimated parameters $= 24$	N (level-2) = 283			
AIC = 2495.07	N (level-3) = 117			

Significance levels: (*) = p < .10, (**) = p < .05, (***) = p < .01 (two-tailed tests)

Number of iterations (Maximum Likelihood estimation) = 22

When all the predictors in this model have the value of 0, the initial separatism score is .69. The *trend* rate is positive with a coefficient of .07. Compared to the results for Model 4, there are only minor changes in the coefficients for the level-1 and level-2 predictors that

were added in the previous models. The p-values show that all these variables still have significant effects, after including two predictors at level-3 and one predictor at level-2.⁸⁴

The three newly added variables, *ethnofederations*, *federations* and *group autonomy status*, display dissimilar directions with respect to their effect on initial separatism score; the first one has a positive effect, the second a negative effect, and the third a positive effect. However, only the latter two have statistically significant impacts. Groups residing in federations, have a .63 points lower initial score on the *separatism index* than groups residing in non-federations. Groups that enjoy an autonomous status on the other hand have a 1.88 points higher score in 1990-1994 than groups not enjoying such a status.

When it comes to predicting change in separatist demands, *ethnofederations* and *federations* both have positive effects that are significant at the .05 level, although the coefficients tells us that the *federations* predictor has a stronger impact on this trend over time than *ethnofederations*. For each increase in the *trend* variable, groups that reside in federations increase their separatist demands by .61 points more than groups residing in non-federations, whereas groups residing in ethnofederations increase their demands by .26 points more. Groups that have an autonomous status display an opposite pattern, as they decrease their demands by .26 points more than groups that are not autonomous over time.

The level-2 variance component for the intercept and *trend* slope has decreased from 2.73 and .20 in Model 4 to 2.32 and .17 in Model 5, which indicates that *group autonomy status* has reduced the unmodelled variance at level-2. The level-3 variance components have also decreased from .50 to .40 and from .07 to .05 respectively for the state mean initial separatism score, and the state mean rate of change. In other words, in Model 5 the unmodelled variation at level-3 has been reduced after the inclusion of *ethnofederations* and *federations*.

This is also reflected in a lower deviance statistic of 2447.07 compared to 2504.21 in Model 4. The AIC value has similarly decreased from 2548.21 in Model 4 to 2495.07 in Model 5. TABLE 4.12 presents the results from the likelihood-ratio tests of Model 5 versus the unconditional model and Model 4. The tests confirm that Model 5 offers a significant improvement compared to Model 4 without any level-3 predictors.

⁸⁴ Also here, I have performed a separate test of Model 5 which included variables that had p-values in the borderline of the .10 level in preceding models. *Historical autonomy* now got a p-value of .313 and therefore is eliminated from the rest of the analysis. *Number of segments in adjoining countries* similarly performs badly on explaining initial score, but is significant at the .10 level for explaining changes in demands (although the effect is relatively weak). *Kindred groups in power* now perform better, and turn out to be a significant predictor of both initial score and change in demands. This variable will therefore be included in the next model. *Civil service access* fails to become significant again, and therefore is given less attention in the succeeding analysis.

Unconditional	Chi-square statistic (***)	140.77
model	Degrees of freedom	15
comparison	P-value	.000
Model 4 Comparison	Chi-square statistic (***) Degrees of freedom P-value	57.14 2 .000

TABLE 4.12: Likelihood-ratio test of Model 5 versusthe unconditional model and Model 4.

Significance levels: (*) = p < .10, (**) = p < .05, (***) = p < .01

The results provide mixed and contradictory evidence rather than clear-cut support for any of the hypothesis. Hypothesis 14a is supported in that groups residing in *federations* display lower levels of separatism at the start of the analysis. However, hypothesis 14b is also supported as groups residing in federations radicalize their demands more than groups residing in non-federations. Hypothesis 15a is not supported by the analysis. To the contrary, hypothesis 15b finds support: Groups residing in *ethnofederations* are more likely to radicalize their demands over time. Hypothesis 16b is supported as autonomous groups are more separatist at the onset of the analysis. At the same time, hypothesis 16a is supported as autonomous groups de-radicalize their demands over time.

Power sharing arrangements, especially federations and autonomy regimes, therefore seem to have oppositional effects: While groups residing in federations start out lower on the *separatism index*, they radicalize over time, autonomous groups to the contrary start out higher and instead de-radicalizes over time. This may have implications for which power-sharing arrangement should be introduced as a conflict-management tool in countries challenged by ethnic separatism.

Model 6: Regime type and durability

Model 6 extends the preceding model with three variables that test the impact of *regime type* (democracy versus autocracy), *regime durability* and *presidentialism* on separatist demands. Hypothesis 17 argued that ethnic groups in democracies should be more prone to separatism as they face the threat of ethnic competition, security dilemmas and fear of exclusion. Hypothesis 18 proposed that the longer a regime has been consolidated, the less likely it will foster ethnic separatism. Finally, hypothesis 19a proclaimed that presidential systems are less likely to lead to separatism as they, whereas hypothesis 19b set forth the opposite expectation. The results from testing this model are shown in TABLE 4.13.

Fixed effect		Coefficient	Robust SE	P-value
Model for initial separatism score, π_{0ij}				
Model for mean separatism score within	n state j, β_{00i}			
Intercept, γ_{000}		.627	.431	.148
Restrictions on ceremonies, γ_{200} (***	^k)	.546	.193	.005
Restrictions on family life, γ_{300} (**)		673	.271	.013
Freedom of expression, γ_{010} (**)		.536	.265	.044
Restrictions on organizing, γ_{020} (***)	.875	.205	.000
Access to higher office, γ_{030} (***)	, ,	657	.233	.006
Geographic concentration, γ_{040} (***))	.572	.205	.006
Active separatism among kindred, γ		.604	.301	.045
Kindred groups in power, γ_{060}		.451	.277	.104
Group autonomy status, γ_{070} (***)		1.868	.265	.000
Federations, γ_{001} (***)		887	.256	.001
Regime type, γ_{002}		.010	.048	.832
Regime durability, γ_{003}		.004	.003	.175
Presidentialism, γ_{004}		290	.265	.276
1 1051dentrali511, 7004		.290	.205	.270
Model for rate of change in separatist dema	inds, π_{1ij}			
Model for mean rate of change within s	tate j , β_{10i}			
Intercept, γ_{100}	J	223	.147	.132
Restrictions on voting rights, γ_{110}		137	.083	.100
Kindred groups in power, γ_{120} (**)		236	.109	.031
Group autonomy status, γ_{130} (**)		255	.104	.015
Ethnofederations, γ_{101} (***)		.346	.091	.000
Federations, γ_{102} (***)		.783	.249	.003
Regime type, γ_{103}		.024	.017	.167
Regime durability, γ_{104} (***)		005	.001	.002
Presidentialism, γ_{105} (***)		.340	.108	.003
Random effect	Variance component	d.f.	Chi-square	P-value
Level-1 variation	vanance component	ч.у.	eni square	I futut
Temporal variation, e_{tij}	.356			
Level-2 (Groups within states)	.550			
Group initial score, r _{0ii} (***)	2.343	156	1269.41	0.000
Group trend rate, r_{1ij} (***)	.182	160	294.02	0.000
	.182	100	294.02	0.000
Level-3 (between states)	260	111	150.40	0.009
State mean score, u_{00j} (***)	.269	111	150.40	0.008
State mean trend rate, u_{10j} (***)	.006	110	139.08	0.001
Model fit	Observations			
Deviance = 2424.29	N (level-1) = 781			
Number of estimated parameters $= 30$	N (level-2) = 283			
AIC = 2484.29	N (level-3) = 117			

TABLE 4.13: Model 6: Effects of regime type, presidentialism and regime durability on initial
separatism score and change in separatist demands.

Significance levels: (*) = p < .10, (**) = p < .05, (***) = p < .01 (two-tailed tests) Number of iterations (Maximum Likelihood estimation) = 23

The initial separatism score is now .62 when all predictors have the value of 0. However, the intercept has a p-value above the .10 level. The *trend* rate has now become negative with a coefficient of -.22, but also this coefficient has a p-value above the .10 level.

The level-1 and level-2 predictors that were significant in the previous analyses, remain significant and with relatively unchanged coefficients with respect to direction and strength. There are two exceptions: Firstly, the effect of *kindred groups in power* crosses the .10 significance level slightly with a p-value of .104. Secondly *restrictions on voting rights* also reach the .10 level with a p-value of .100. However, both predictors has been influential when testing previous models, and I therefore argue that one should not rush to disclaim these variables' effects altogether. It may be that they are just sensitive to the addition of the three new variables. Before excluding them from the analysis, it is therefore necessary to evaluate how the newly added variables perform.

When it comes to explaining initial separatism score, the new variables *regime type*, *regime durability* and *presidentialism* performs rather poor. Neither of these variables have a significant impact on separatist demands in 1990-1994. However, their performances are enhanced considerably with respect to explaining changes in separatist demands, although the effect of *regime type* is statistically insignificant also here. *Regime durability* and *presidentialism* on the other hand both obtain significant effects on change in separatist demands, the former in a negative direction and the latter in a positive. For each increase on the *trend* variable from 1990-1994 to 1995-1999 to 2000-2003, groups residing in presidential systems increases their separatist demands by .34 points more than groups that does not.

Regime durability has a negative effect, which indicates that the higher the number of years a regime has survived, the lesser the score on the *separatism index* will be. The effect of a *one* year addition to regime durability is reflected in a .0045 points lower score on the *separatism index*. One should not be tempted to discard the effect based on the low value of the coefficient. To exemplify, for a group within a state with a regime that has endured for 50 years, the separatism score decreases by 50*.0045 = .225 points (for each increase in the *trend* variable) more than for a group in a regime that has endured 0 years.

The level-2 variance components show that the unmodelled variance for both the group initial score and the rate of change has increased respectively from 2.32 to 2.34 and from .17 to .18 from Model 5 to Model 6, which basically can be explained by the fact that I have not added new predictors at level-2. More importantly, the decrease for the level-3 variance components for the average state separatism score from Model 5 to Model 6 is over .1 from .40 to .27. Also, a similar decrease in unmodelled variance has occurred for the state mean rate of change from Model 5 to Model 6 from .05 to .006. This indicates that the inclusion of the *regime durability* and *presidentialism* variables at level-3 has enhanced the explanatory power of the model.

The deviance statistic has also decreased from 2447.07 in the previous model to 2424. 28 in Model 7. Furthermore, the AIC value has been reduced from 2495.07 to 2484.29. The results from the likelihood-ratio tests of Model 6 versus Model 5 and the unconditional model are shown in TABLE 4.14. These tests show that Model 6 clearly offers a significantly better model fit than both Model 5 and the unconditional model.

unconditional	unconditional model and Model 5.			
Unconditional	Chi-square statistic (***)	163.56		
model	Degrees of freedom	21		
comparison	P-value	.000		
Model 5 Comparison	Chi-square statistic (***) Degrees of freedom P-value	22.78 6 .001		

TABLE 4.14: Likelihood-ratio test of Model 6 versus the

Significance levels: (*) = p < .10, (**) = p < .05, (***) = p < .01

Hypothesis 17 is not supported by the analysis, whether a regime is democratic or autocratic does not seem to influence separatist demands. *Regime durability* does not explain level of separatism in 1990-1994, but the analysis has shown that the longer a regime stays alive the more the separatist demands will de-radicalize over time, thus lending support to hypothesis 18. Although *presidentialism* fails to explain *level* of separatism at the onset of analysis, hypothesis 19b nonetheless reaches some support by the present analysis, as groups residing in presidential systems become more separatist over time, than groups residing in parliamentary systems. This also means that hypothesis 19a is not supported by the results.

Model 7: State reputation building

The last level-3 predictor to be added is proportion of previous challenges accommodated. Hypothesis 20 proposed that ethnic groups that observe an accommodating behaviour by their host state regime towards previous separatist challengers are more likely to be separatist, as they have reason to believe that the state will be accommodating also in their dealings with future challengers. The results from testing this hypothesis are presented in TABLE 4.15.

TABLE 4.15: Model 7: Effect of state reputation building on initial separatism score and change in separatist demands.

Fixed effect		Coefficient	Robust SE	P-value
Model for initial separatism score, π_{0ii}				
Model for mean separatism score within state	j, β_{00i}			
Intercept, γ_{000} (***)	U I 00J	.594	.213	.007
Restrictions on ceremonies, γ_{200} (***)		.526	.185	.005
Restrictions on family life, γ_{300} (**)		635	.270	.019
Freedom of expression, γ_{010} (*)		.461	.270	.088
Restrictions on organizing, γ_{020} (***)		.858	.200	.000
Access to higher office, γ_{030} (***)		698	.227	.003
Geographic concentration, γ_{040} (***)		.546	.203	.008
Active separatism among kindred, γ_{050} (**	*)	.607	.297	.042
Kindred groups in power, γ_{060} (*)	,	.482	.265	.069
Group autonomy status, γ_{070} (***)		1.919	.274	.000
Federations, γ_{001} (**)		663	.277	.018
Proportion of previous challenges accom	modated, γ_{002}	.111	.385	.774
Model for rate of change in separatist demands, a	π			
Model for mean rate of change within state j ,				
Intercept, γ_{100}	r 10j	050	.097	.606
Restrictions on voting rights, γ_{110} (*)		150	.088	.087
Kindred groups in power, γ_{120} (**)		248	.106	.020
Group autonomy status, γ_{130} (**)		266	.107	.014
Ethnofederations, γ_{101} (***)		.302	.105	.005
Federations, γ_{102} (***)		.805	.262	.003
Regime durability, γ_{103} (**)		004	.001	.010
Presidentialism, γ_{104} (***)		.257	.092	.006
Proportion of previous challenges accom	modated, γ_{105}	.228	.305	.456
Random effect	Variance component	d.f.	Chi-square	P-value
Level-1 variation				
Temporal variation e	356			

Level-1 variation				
Temporal variation, e _{tij}	.356			
Level-2 (Groups within states)				
Group initial score, r_{0ij} (***)	2.329	156	1277.00	.000
Group trend rate, $r_{1ij}(***)$.181	160	293.68	.000
Level-3 (between states)				
State mean score, u_{00i} (***)	.322	113	153.73	.007
State mean trend rate, u_{10i} (**)	.010	110	141.66	.022
,				

Observations	
N (level-1) = 781	
N (level-2) = 283	
N (level-3) = 117	
	N (level-1) = 781 N (level-2) = 283

Significance levels: (*) = p < .10, (**) = p < .05, (***) = p < .01 (two-tailed tests)

Number of iterations (Maximum Likelihood estimation) = 23

The initial separatism score when holding all predictors constant at 0 is .59, and the coefficient is significant at the .01 level. The *trend* rate is now -.05 and has a p-value way above the .10 level. The most obvious changes from Model 6 to Model 7 regarding the already included variables, is that the p-values for *kindred groups in power* as a predictor of initial separatism score, and for *restrictions on voting rights* as a predictor of rate of change in

separatist demands, have sunken below the .10 level again. For the other variables at level-1 and level-2, the coefficients remain significant and with approximately the same strength. ⁸⁵

The newly added variable *proportion of previous challenges accommodated* does not obtain a significant effect on neither initial separatism score nor changes in these demands. Hypothesis 20 is thus weakened by the analysis. This analysis suggests that the occurrence of separatist demands does not seem to be influenced by the proportion of previous challenges a state has accommodated. This is further confirmed by the lack of improvement in model fit illustrated by the variance components at level-2 or -3, and the deviance statistic which actually has increased from Model 6 to Model 7. Although the likelihood-ratio test presented in TABLE 4.16 suggests that there is a significant improvement from Model 6 to Model 7, this is due to the fact that there are fewer parameters estimated in Model 7 than in Model 6. The AIC of 2484.98 in Model 7 compared to 2484.29 in Model 6 underpins this observation. Nevertheless, the newly added variable, *proportions of previous challenges accommodated*, is not significant and therefore are not included in the final model.

TABLE 4.16: Likelihood-ratio test of Model 7 versus theunconditional model and Model 6.

uncontantional	unconditional model and model of			
Unconditional	Chi-square statistic (***)	158.86		
model	Degrees of freedom	19		
comparison	P-value	0.000		
Model 7 Comparison	Chi-square statistic (*) Degrees of freedom P-value	4.70 2 0.093		

Significance levels: (*) = p < .10, (**) = p < .05, (***) = p < .01

4.3.4 The final model

I have now tested and evaluated a large amount of variables related to all three levels of analysis. Based on these results, I have ended up with a final model that best accounts for variation both in initial separatism score and rate of change in separatist demands over time. This model consists of variables that represent the whole range of theories that were presented in chapter two. The *group grievance and motivations* theories are represented by variables measuring cultural and political discrimination. The *group traits and characteristics* theories

⁸⁵ I also ran Model 7 with a test of *regime durability* as predictor of initial score, and *regime type* as a predictor of change in demands, as both of these had p-values not that far above the .10 level in Model 6. However, none of them experienced a drastic improvement in the p-values in Model 7, with .157 for the former and .124 for the latter.

are represented solely by *geographic concentration*. With respect to the *capacity and strategic power* variables both *active separatism among kindred* as well as *kindred groups in power* are included. Among the level-3 variables, the theories on power sharing are represented by *federations, ethnofederations* and *group autonomy status*. Furthermore, *regime durability* and *presidentialism* are included. The results from this final analysis are shown in TABLE 4.17.

Fixed effect		Coefficient	Robust SE	P-value
Model for initial separatism score, π_{0ii}				
Model for mean separatism score within	state <i>j</i> , β_{00i}			
Intercept, γ_{000} (***)	5 7 1 00j	.597	.210	.006
Restrictions on ceremonies, γ_{200} (***	⁽)	.525	.184	.005
Restrictions on family life, γ_{300} (**)	·	632	.274	.021
Freedom of expression, γ_{010} (*)		.469	.268	.080
Restrictions on organizing, γ_{020} (***))	.856	.200	.000
Access to higher office, γ_{030} (***)	, ,	703	.225	.002
Geographic concentration, γ_{040} (***)		.550	.203	.008
Active separatism among kindred, γ_0		.600	.297	.044
Kindred groups in power, γ_{060} (*)		.481	.265	.070
Group autonomy status, γ_{070} (***)		1.917	.271	.000
Federations, γ_{001} (**)		666	.274	.017
Model for rate of change in separatist dema Model for mean rate of change within st				
Intercept, γ_{100}		037	.093	.690
Restrictions on voting rights, γ_{110} (*)	1	147	.087	.091
Kindred groups in power, γ_{120} (**)		249	.106	.020
Group autonomy status, γ_{130} (**)		260	.107	.015
Ethnofederations, γ_{101} (***)		.344	.090	.000
Federations, γ_{102} (***)		.802	.263	.003
Regime durability, γ_{103} (***)		004	.001	.009
Presidentialism, γ_{104} (***)		.243	.087	.006
Random effect	Variance component	<i>d.f.</i>	Chi-square	P-value
Level-1 variation				
Temporal variation, e _{tij}	.356			
Level-2 (Groups within states)				
Group initial score, r_{0ii} (***)	2.328	156	1278.36	.000
Group trend rate, $r_{1ii}(***)$.182	160	294.11	.000
Level-3 (between states)				
State mean score, $u_{00i}(***)$.323	114	153.81	.008
State mean trend rate, u_{10j} (**)	.011	111	142.14	.025
Model fit	Observations			
Deviance = 2429.63	N (level-1) = 781			
Number of estimated parameters $= 26$	N (level-1) = 781 N (level-2) = 283			
AIC = 2481.63	N (level-2) = 283 N (level-3) = 117			
AIC = 2401.03	1N(10V01-3) = 117			

TABLE 4.17	: Model 8:	The final me	odel.
-------------------	------------	--------------	-------

Significance levels: (*) = p < .10, (**) = p < .05, (***) = p < .01 (two-tailed tests)

Number of iterations (Maximum Likelihood estimation) = 23

The initial separatism score for a group with the value of 0 on all predictors is .59, and this coefficient has a p-value below the .01 level. The *trend* rate is now -.03, but not significant. Overall, there are no drastic changes in the coefficients or the p-values for any of the predictors at any level. Neither is there much change in the variance components.

The deviance statistic has in fact increased from 2424.29 in Model 6 and 2428.98 in Model 7 to 2429.63 in the final model, thus a likelihood-ratio test of the final model versus both Model 6 and Model 7 would not represent a significant improvement. However, the deviance statistic does not punish models with a higher number of predictors added. The final model is more parsimonious than both Model 6 and Model 7, and this should also be taken into account. This is reflected in the AIC value of 2481.63, which is lower than both the AIC value in Model 6 and Model 7. Hence I conclude that this final model is the best model for explaining ethnic separatism.⁸⁶

4.4 Summary of the analysis

The aim of this empirical analysis has been twofold, by both assessing which factors can explain *level* of separatist demands at the onset of the analysis, in 1990-1994, and modelling change in these demands throughout the late 1990's and the early 2000's. Before adding explanatory variables, I performed an exploratory analysis of the data. This analysis showed that there is most variance to be found at the group-level both with respect to initial levels of separatism and change in these demands. Although the group-level variance are relatively more important than the state-level variance, the exploratory analysis also signalled that the state-level is proportionally more important for explaining change than it is for explaining initial separatism score. These patterns are reflected in the tests of the various group-level and state-level predictors. While group-level predictors have the most explanatory leverage for the initial level of separatism, state-level predictors gains added importance for explaining changes in separatist demands.

⁸⁶ I also tested the final model with some extra control variables included: *GDP per capita, state population size* (both of these are found in Gleditsch's (2002) expanded data on trade and GDP, and which I downloaded through the Quality of Governance dataset); *proportion of the country that is mountainous* (a variable that was compiled by Fearon and Laitin (2003) and *ethnic fractionalization* (which was compiled by Fearon (2003)). However, neither of these had a significant effect on either initial separatism score or change in separatist demands.

4.4.1 Explaining initial separatism score

The first group of theoretical variables was the one measuring group grievances and motivations. Two predictors of cultural discrimination (restrictions on ceremonies and restrictions on family life) and three predictors of political discrimination (freedom of expression, restrictions on organizing and access to higher office) had a significant effect on initial separatist demands. Among the variables measuring group traits, only geographic concentration had a significant effect. Of the capacity and strategic power variables both active separatism among kindred and kindred groups in power had a significant effect. Among the state-level theories, only federations and group autonomy status seemed relevant for explaining initial separatist demands.

Although the coefficients presented in TABLE 4.17 are not standardized and therefore not readily comparable, it still possible to make some notes on their strength. All the cultural and political discrimination variables are dummy variables (0 = no discrimination, 1 = discrimination). Judging by the sizes of the coefficients, it thus seems that of the *group* grievances and motivations variables, restrictions on organizing (.85) is the most important predictor, followed by access to higher office (-.70), restrictions on family life (-.63), restrictions on ceremonies (.52) and freedom of expression (.46). The difference between being autonomous (plus 1.92 points on the separatism index all other variables held constant at 0) and not autonomous is perhaps the most striking effect. Active separatism among ethnic kindred (0 = no separatism, 1 = active separatism), kindred groups in power (0 = not in power, 1 = in power), and geographic concentration (0 = not concentrated, 1 = concentrated in one region) are also dummy variables, and have fairly even sizes on their coefficients, respectively with .60, .48 and .55. The federations variable is also dichotomous, and with a coefficient size (-.67) approximately the same as the three last variables.

TABLE 4.19 summarizes the significant predictors of initial separatist demands in 1990-1994, the direction of their effects and if they performed in line with the theoretical expectations.

Theories	Predictors	Hypothesized effect	Actual effect	Evaluation of hypotheses
	Restrictions on ceremonies	Hypothesis 6: Cultural discrimination associated with higher levels of separatism.	Associated with higher initial levels of separatism	Hypothesis 6 supported
	Restrictions on family life	Hypothesis 6: Cultural discrimination associated with higher levels of separatism	Associated with lower initial levels of separatism	Hypothesis 6 not supported
Group grievances and motivations	Freedom of expression	Hypothesis 7: Political discrimination associated with higher levels of separatism	Associated with higher initial levels of separatism	Hypothesis 7 supported
	Restrictions on organizing	Hypothesis 7: Political discrimination associated with higher levels of separatism	Associated with higher initial levels of separatism	Hypothesis 7 supported
	Access to higher office	Hypothesis 7: Political discrimination associated with higher levels of separatism	Associated with lower initial levels of separatism	Hypothesis 7 not supported
Group traits and characteristics	Geographic concentration	Hypothesis 3: Geographic concentration associated with higher levels of separatism	Associated with higher initial levels of separatism	Hypothesis 3 supported
Group capacity and strategic	Kindred groups in power	Hypothesis 11: Kindred groups in power in nearby state associated with higher levels of separatism	Associated with higher initial levels of separatism	Hypothesis 11 supported
power	Active separatism among kindred	Hypothesis 13: Kin separatism associated with higher levels of separatism	Associated with higher initial levels of separatism	Hypothesis 13 supported
	Federations	Hypothesis 14a: Federations associated with lower levels of separatism	Leads to lower initial levels of separatism	Hypothesis 14a supported
Power sharing		Hypothesis 14b: Federations associated with higher levels of separatism		Hypothesis 14b not supported
arrangements	Group autonomy status	Hypothesis 16a: Autonomy associated with lower levels of separatism	Associated with higher initial levels of	Hypothesis 16a not supported
		Hypothesis 16b: Autonomy associated with higher levels of separatism	separatism	Hypothesis16b supported

TABLE 4.18: Predictors of initial separatism score, direction of effects and evaluation of hypotheses.

The testing of group-level theories yielded ambiguous results when evaluating the results against the hypotheses. Overall, the most surprising findings, perhaps, is that predictors assumed to have a similar effect, as they are supposed to represent indicators of the very same theoretical phenomenon, such as the various predictors of cultural and political discrimination, display dissimilar causal effects. The results from the analysis suggest that cultural or political discrimination in fact are not one-dimensional phenomena with unison and one-directional effects. This means that some of the hypotheses proposed in chapter two at the same time is supported and not supported by the results. For instance, while *freedom of expression* and *restrictions on organizing* have a positive effect in line with hypothesis 7, *access to higher office*, has a negative effect contrary to the hypothesis.

4.4.2 Explaining change in separatist demands

The group-level predictors fared worse in explaining changes in separatist demands. Only three predictors proved to be stable and significant predictors of the *trend* slope. The *group grievances and motivations* theories are represented by *restrictions on voting rights*. However, *restrictions on voting rights* have a negative effect on separatist demands over time, quite the opposite of what was expected in hypothesis 7. Among the *group capacity and strategic power* theories, *kindred groups in power* have an influence on change in separatist demands. This variable also performed in the opposite direction of what was expected in hypothesis 11. Within the state-level theories, all three variables measuring power sharing arrangements, *federations, ethnofederations* and *group autonomy status*, have a significant impact on change in separatist demands. Lastly, within the regime type theories, both *regime durability* and *presidentialism* had significant effects.

Group autonomy status and *kindred groups in power* have relatively similarly sized negative coefficients of respectively -.26 and -.25. *Restrictions on voting rights* has a slightly smaller coefficient of -.15. Among the dichotomous state-level variables, *federations* (.80), *ethnofederations* (.34) and *presidentialism* (.24), the first one seems to be most influential followed by *ethnofederations* and *presidentialism*. *Regime durability* is not comparable to the three dichotomous variables, as of the differences in level of measurement. Nonetheless, the older a regime is, the more groups de-radicalize their demands over time. TABLE 4.20 provides equivalent information as TABLE 4.19 with respect to the significant predictors of change of separatist demands.

Theories	Predictors	Hypothesized effect	Actual effect	Evaluation of hypotheses
Group grievances and motivations	Restrictions on voting rights	Hypothesis 7: Political discrimination associated with higher levels of separatism	De-radicalizing effect on separatist demands over time	Hypothesis 7 not supported
Group capacity and strategic power	Kindred groups in power	Hypothesis 11: Kindred groups in power in nearby state associated with higher levels of separatism.	De-radicalizing effect on separatist demands over time	Hypothesis 11 not supported
Power sharing arrangements	Federations	Hypothesis 14a: Federations associated with lower levels of separatism Hypothesis 14b: Federations associated with higher levels of separatism	Radicalizing effect on separatist demands over time	Hypothesis 14a not supported Hypothesis 14b supported
	Ethnofederations	Hypothesis 15a: Ethnofederations associated with lower levels of separatism Hypothesis 15b: Ethnofederations associated with higher levels of separatism	Radicalizing effect on separatist demands over time	Hypothesis 15a not supported Hypothesis 15b supported
	Group autonomy status	Hypothesis 16a: Autonomy associated with lower levels of separatism Hypothesis 16b: Autonomy associated with higher levels of separatism	De-radicalizing effect on separatist demands overt time	Hypothesis 16a supported Hypothesis16b not supported
Regime type, presidentialism and regime durability	Regime durability	Hypothesis 18: Established regimes associated with lower levels of separatism	De-radicalizing effect on separatist demands over time	Hypothesis 18 supported
	Presidentialism	Hypothesis 19a: Presidential systems associated with lower levels of separatism Hypothesis 19b: Presidential systems associated with higher levels of separatism	Radicalizing effect on separatist demands over time	Hypothesis 19b supported

 TABLE 4.19: Predictors of change in separatist demands, direction of effects and evaluation of hypotheses.

5 CONCLUSION

5.1 Answering the research question

My aim for this thesis was to answer the following research question: *Which factors make separatist demands among ethnic minorities more likely, and which factors are associated with either a moderation or radicalization of separatist demands over time?*

In order to investigate this topic, I first needed to define the content of ethnic separatism and who the ethnic claim-makers are. Thereafter, drawing on previous research, both qualitative and quantitative, I presented the theoretical framework to be employed in the empirical analysis. I have argued heavily that ethnic separatism is a complex phenomenon that cannot be understood unless one takes into account the wider context in which such activism takes place. In other words, separatism involves two set of actors, the claim-makers and the host states that is targeted by the claims. In chapter four, I ran a series of tests of different models with variables measuring group-level and state-level theories in a multilevel analysis.

The findings offer clear-cut support for the theoretical point of departure. Firstly, factors associated with the groups, such as geographic concentration, political and cultural discrimination, and external bases of power are all important predictors for explaining why groups are disposed to separatism. Secondly, the institutional features of the host states, such as the use of federal systems, regime endurance, and presidential versus parliamentary systems also have major importance for explaining why groups become separatist. Through the use of a multilevel analysis, I have been able to detect this complexity. No set of theoretical explanations are sufficient on their own. Rather it is the combination of both group-level and state-level explanatory variables that best accounts for separatist demands. The method of analysis has also enabled me to discover that explaining initial *levels* and *rates of change* in separatist demands, involve a complex dynamic. It turned out that some of the variables performed in opposite directions, depending on whether they were set to predict initial demands as opposed to rate of change in these demands over time.

Regarding initial demands, the results from the analysis have shown that separatism is *more likely* among ethnic minorities when the following conditions are present: Restrictions on cultural ceremonial activity, lack of freedom of expression and limited possibilities for organized activity. I have also shown that it is more likely when groups are geographically concentrated in one region, when their ethnic brethren have dominant political power in

neighbouring states, when their ethnic kin are separatist activists in neighbouring countries themselves, and, when a group already has been granted an autonomous status. To the contrary, I found that separatism is *less likely* if a group meet restrictions in its conduct of family life, is denied access to higher official positions, and when the group's host state has a territorially based federal system.

I found the following factors important for explaining change: Groups are more likely to *radicalize* their separatist demands from their initial demands in 1990-1994 if they reside in federal states, regardless of whether the federal units are territorially or ethnically organized, or when they reside in presidential regimes. Conversely, they are more likely to *de-radicalize* their initial demands if they have restricted access to voting rights, and have kindred groups in power in neighbouring states. This is also the case when they already have been accommodated through the granting of political autonomy. Finally, the longer a regime has survived, the more likely groups will *de-radicalize* their demands, regardless of whether the regimes are democratic or autocratic.

5.2 Implications of my findings

Grievance theories have achieved mixed results when it comes to explaining separatist claims in previous accounts. Whereas some studies have concluded that these grievances do not have a significant effect on separatist claims at all (Jenne et al. 2007; Saideman and Ayres 2000); others have found that frustration generated by lack of access to political positions, as well as a loss of historical autonomy, motivate ethnic groups to raise separatist demands (Gurr 1993); and yet others has demonstrated that restricted access to political participation is negatively correlated with separatism (Ayres and Saideman 2000b: 107).

My findings show that some types of discrimination seem to "work": Discrimination of ethnic minorities on areas such as family life, access to jobs in higher office or voting rights are effective measures to reduce ethnic separatism. However, it is hardly viable from a normative perspective to recommend such practice. That being said, restricting rights to perform ceremonial activities, to participate in organizational activity and the right to speak freely, on the other hand functions as a motivating factor behind separatist demands. Thus, my findings have shown that the causal link between discrimination and separatism are not of a one-dimensional character. The implications of these findings is that the actual *content* of whatever cultural or political restrictions employed is more important for predicting why

some groups are separatist, than the more general expectations that *cultural* or *political discrimination* leads to more separatism.

Geographic concentration has been found to be an important predictor of separatist demands also in earlier studies (Jenne et al. 2007; Saideman and Ayres 2000), and this is supported by my findings. A regional base gives groups a strong card, and makes it easier to credibly raise separatist claims.

The importance of potential external sources of power, such as the presence of separatist or politically dominant kin groups in neighbouring states, have been found to increase the likelihood that a group is separatist in earlier studies. My findings mostly comply with these. However, I found that despite being associated with higher initial levels of separatism, having kindred in power in a neighbouring state has a de-radicalizing effect on separatism over time. This is the opposite of what was found in an earlier account (Jenne et al. 2007). One possible interpretation could be that the presence of, and prospective military support from, politically dominant ethnic kindred groups in the immediate nearby, may function as a safeguard against harassing treatment from their host states, thereby removing potential motivation for separatism in the first place.

Furthermore, the sometimes enthusiastic recommendation for adopting federal or ethnofederal power sharing arrangements in divided societies is not warranted by my findings (Bermeo 2002). Although groups in federations have lower levels of separatism in 1990-1994, they radicalize their demands over time. The results of the analysis therefore provide support to those who argue that federal systems are reinforcing mechanisms for institutionalizing ethnic identities at the sub-state level (Cornell 2002; Kymlicka 1998; Roeder 2009; Treisman 1997; Hale 2000, 2004).

However, I also found that groups that are autonomous at the onset of the analysis relax their demands over time. These somewhat contradictory findings concerning power sharing arrangements on a whole may indicate that power sharing accommodation targeted at *one* particular group, serve to make *that specific group* content, whereas both federal or ethnofederal systems serve to increase the aggregate levels of separatism in a state. First, *ethnofederal* systems are asymmetrical in the way that they provide some sort of special concessions to at least one specific ethnic group. However, when *one* group is accommodated, this will lead to intensified demands among those groups that have not been accommodated in the same way, as they will come to desire a similar privileged status, causing a domino effect of group demands. Second, assuming that some form of special concession is the desired outcome for an ethnic group, it becomes clear that neither *federations* are capable of

accommodating this desire, as these systems are based on principles of territoriality and symmetry. These principles per definition therefore provide no room to make special concessions to *one* group. The best way to accommodate separatism would thus be to grant *all* ethnic minorities some sort of autonomy.

Lastly, that politically stable regimes, referring to those regimes that have survived for many consecutive years, are more likely to see a de-radicalization of ethnic separatism over time, contradicts earlier findings by Saideman et al. (2002: 124), who found that younger democracies are less likely to have problems with ethnic conflict, and even less so when political change is headed towards democratization. Based on my findings I instead argue that it is regime stability and durability, and not regime type (democracy versus autocracy) or the direction of political change per se, that is most important for either promoting or discouraging separatism.

Furthermore, in ethnically divided societies, one should consider choosing parliamentary systems instead of presidential systems if one is to avoid a radicalization of separatist demands. This finding contradicts the effect of presidential systems on ethnic protest and conflict found in earlier studies (Ishiyama 2000; Saideman et al. 2002).

5.3 Suggestions for future research

Earlier studies has shown that parliamentary systems have a three times higher survival rate than presidential systems (Stepan and Skach 1993: 11). Keeping this in mind, I have shown that regime endurance is associated with a relaxation of separatist demands over time.

However, perhaps another possible perception of the link between regime durability and separatism also should be considered. Turning the picture upside down: What are the expected effects of separatism on regime durability and stability? As I mentioned in the introduction, separatist movements undoubtedly have the potential to both brake and make states, and therefore separatist activism is directly linked to both regime stability and durability. Perhaps the most plausible way to assess this link is by viewing the causal relationship between separatism and regime durability as one that operates both ways. In other words, there is an interaction between separatist activism and regime endurance, where the two elements may influence each other. Explaining exactly how this interaction between separatism and regime durability be an interesting task for future research. In order to do this there is first a need to build a theoretical framework that specifies how this two-way process operates.

REFERENCES

- Adcock, R., and D. Collier. 2001. "Measurement validity: A shared standard for qualitative and quantitative research." *American Political Science Review* 95 (3):529-46.
- Amoretti, Ugo M. 2002. "Italy Decentralizes." Journal of Democracy 13 (2):126-40.
- Anderson, Benedict. 2006. *Imagined communities: reflections on the origin and spread of nationalism*. London: Verso.
- Ayres, R. W. and , and S.M. Saideman. 2000a. "Is separatism as contagious as the common cold or as cancer? Testing international and domestic explanations." *Nationalism and Ethnic Politics* 6 (3):91-113.
- Ayres, R. William, and Stephen Saideman. 2000b. "Is separatism as contagious as the common cold or as cancer? Testing international and domestic explanations." *Nationalism and Ethnic Politics* 6 (3):91 - 113.
- Bakke, Kristin M., and Erik Wibbels. 2006. "Diversity, Disparity, and Civil Conflict in Federal States." *World Politics* 59 (1):1-38.
- Bates, R. H. 1974. "Ethnic Competition and Modernization in Contemporary Africa." *Comparative Political Studies* 6 (4):457-84.
- Beck, Thorsten, George Clarke, Alberto Groff, Philip Keefer, and Patrick Walsh. 2001. "New Tools in Comparative Political Economy: The Database of Political Institutions." *World Bank Econ Rev* 15 (1):165-76.
- Bennett, D. Scott, and Christian Davenport. 2009. MARGene: Minorities at Risk Data Generation and Management Program. V1.05, Documentation. University of Maryland. 2007 [cited January 2009]. Available from http://www.cidcm.umd.edu/mar.
- Bermeo, Nancy. 2002. "The Import of Institutions." Journal of Democracy 13 (2):96-110.
- Bollen, Kenneth A., and Pamela Paxton. 2000. "Subjective Measures of Liberal Democracy." *Comparative Political Studies* 33 (1):58-86.
- Brancati, D. 2006. "Decentralization: Fueling the fire or dampening the flames of ethnic conflict and secessionism?" *International Organization* 60 (3):651-85.
- Brass, Paul R. 1991. Ethnicity and nationalism: theory and comparison. New Delhi: Sage.
- Bunce, Valerie. 1999. Subversive institutions: the design and the destruction of socialism and the state. Cambridge: Cambridge University Press.
- Calhoun, Craig. 2009 Dictionary of the Social Sciences. "Separatism" Oxford University Press 2002 [cited 16 April 2009]. Available from <u>http://www.oxfordreference.com/views/ENTRY.html?subview=Main&entry=t104.e15</u> 13.
- Cetinyan, Rupen. 2002. "Ethnic Bargaining in the Shadow of Third-Party Intervention." *International Organization* 56 (3):645-77.
- Chalk, Peter. 2001. "Separatism and Southeast Asia: The Islamic Factor in Southern Thailand, Mindanao, and Aceh." *Studies in Conflict & Terrorism* 24 (4):241-69.
- CIDCM/MAR. *Minorities at Risk Project*. Center for International Development and Conflict Management 2008 [cited. Available from <u>http://www.cidcm.umd.edu/mar</u>
- Coakley, John. 1992. "The Resolution of Ethnic Conflict: Towards a Typology." *International Political Science Review / Revue internationale de science politique* 13 (4):343-58.
- ———. 1997. "Cultural Differentiation and Political Separatism." In *Separatism : Culture counts, resources decide*, ed. B. Bull, K. Duvold, T. Andresen and Chr. Michelsens institutt. Fantoft: Chr. Michelsen Institute.
- Cohen, Frank S. 1997. "Proportional versus majoritarian ethnic conflict management in democracies." *Comparative Political Studies* 30 (5):607-30.

- Collier, Paul, and Anke Hoeffler. 2002. "On the Incidence of Civil War in Africa." *The Journal of Conflict Resolution* 46 (1):13-28.
- Collier, Paul., and and Anke Hoeffler. 2004. "Greed and Grievance in Civil War." *Oxford Economic Papers* 56:563-95.
- Connor, Walker. 1994. *Ethnonationalism: the quest for understanding*. Princeton, N.J.: Princeton University Press.
- Cora, J. M. Maas, and Joop J. Hox. 2004. "Robustness issues in multilevel regression analysis." *Statistica Neerlandica* 58 (2):127-37.
- Cornell, Svante E. 2002. "Autonomy as a source of conflict: Caucasian conflicts in theoretical perspective." *World Politics* 54 (2):245-76.
- Davenport, Christian, Hank Johnston, and Carol McClurg Mueller. 2005. *Repression and mobilization*. Minneapolis: University of Minnesota Press.
- de Silva, K. M. 1990. "Separatism in Sri Lanka: The 'Traditional Homelands' of the Tamils." In *Secessionist Movements in Comparative Perspective*, ed. R. R. Premdas, S. W. R. d. A. Samarasinghe and A. B. Anderson. London: Pinter.
- Dorff, Robert H. 1994. "Federalism in Eastern Europe: Part of the Solution or Part of the Problem?" *Publius* 24 (2):99-114.
- Elkins, Zachary. 2000. "Gradations of Democracy? Empirical Tests of Alternative Conceptualizations." *American Journal of Political Science* 44 (2):293-300.
- Ellingsen, Tanja. 2000. "Colorful Community or Ethnic Witches' Brew? Multiethnicity and Domestic Conflict during and after the Cold War." *The Journal of Conflict Resolution* 44 (2):228-49.
- Emizet, K. N., and V. L. Hesli. 1995. "The Disposition to Secede an Analysis of the Soviet Case." *Comparative Political Studies* 27 (4):493-536.
- Fearon, James D. 2003. "Ethnic and Cultural Diversity by Country*." *Journal of Economic Growth* 8 (2):195-222.
- Fearon, James D., and David D. Laitin. 1999. "Weak States, Rough Terrain, and Large-Scale Ethnic Violence Since 1945." In *Annual Meetings of the American Political Science Association*. Atlanta, GA.
 - ———. 2003. "Ethnicity, Insurgency, and Civil War." *The American Political Science Review* 97 (1):75-90.
- Fox, Jonathan. 2000. "The Effects of Religious Discrimination on Ethno-religious Protest and Rebellion." *Journal of Conflict Studies* 20 (2):16-43.
 - ———. 2004. " The Rise of Religious Nationalism and Conflict: Ethnic Conflict and Revolutionary Wars, 1945-2001." *Journal of Peace Research* 41 (6):715-31.
- Geertz, Clifford. 1963. "The Integrative Revolution: Primordial Sentiments and Civil Politics in the New States." In *Old Societies and New States: the Quest for Modernity in Asia and Africa*, ed. C. Geertz. New York: The Free Press.
- Gellner, Ernest. 1983. Nations and nationalism. Oxford: Blackwell.
- Gleditsch, Kristian Skrede. 2002. "Expanded Trade and GDP Data." *Journal of Conflict Resolution* 46 (5):712-24.
- Goldstone, Jack A. 2003. "Comparative Historical Analysis and Knowledge Accumulation in the Study of Revolutions." In *Comparative Historical Analysis in the Social Sciences*, ed. J. Mahoney and D. Rueschemeyer. Cambridge: Cambridge University Press.
- Gorenburg, Dmitry. 1999. "Regional Separatism in Russia: Ethnic Mobilisation or Power Grab?" *Europe-Asia Studies* 51 (2):245-74.
- Gourevitch, P. A. 1979. "Reemergence of Peripheral Nationalisms Some Comparative Speculations on the Spatial-Distribution of Political-Leadership and Economic-Growth." *Comparative Studies in Society and History* 21 (3):303-22.

- Gurr, Ted Robert. 1993. "Why Minorities Rebel: A Global Analysis of Communal Mobilization and Conflict Since 1945 " International Political Science Review 14 (2):161-201.
 - —. 2000a. "Ethnic Warfare on the Wane." Foreign Affairs 79 (3):52-64.
 - ———. 2000b. *Peoples versus states: minorities at risk in the new century*. Washington, D.C.: United States Institute of Peace Press.
- Gurr, Ted Robert, and Barbara Harff. 1994. *Ethnic conflict in world politics*. Boulder, Colo.: Westview Press.
- Gurr, Ted Robert, and Will H. Moore. 1997. "Ethnopolitical Rebellion: A Cross-Sectional Analysis of the 1980s with Risk Assessments for the 1990s." *American Journal of Political Science* 41 (4):1079-103.
- Hadenius, Axel, and Jan Teorell. 2009. Same, Same -- But Different: Assessing Alternative Indices of Democracy. Paper presented at the annual meeting of the American Political Science Association, Hilton Chicago and the Palmer House Hilton, Chicago, IL 2004 [cited August 21st 2009]. Available from

http://www.allacademic.com/meta/p59513_index.html.

- Hair Jr., Joseph F., William C. Black, Barry J. Babin, Rolph E. Anderson, and Ronald L. Tatham. 2006. *Multivariate Data Analysis*. Sixth ed. New Jersey: Pearson Prentice Hall.
- Hale, Henry E. 2000. "The parade of sovereignties: Testing theories of secession in the soviet setting." *British Journal of Political Science* 30 (1):31-56.
- ———. 2004. "Divided We Stand: Institutional Sources of Ethnofederal State Survival and Collapse." *World Politics* 56:165.

—. 2008. The foundations of ethnic politics : Separatism of states and nations in Eurasia and the world. Cambridge: Cambridge University Press.

- Hall, Peter A. 2003. "Aligning Ontology and Methodology." In *Comparative Historical Analysis in the Social Sciences*, ed. J. Mahoney and D. Rueschemeyer. Cambridge: Cambridge University Press.
- Harbom, L., E. Melander, and P. Wallensteen. 2008. "Dyadic dimensions of armed conflict, 1946-2007." *Journal of Peace Research* 45 (5):697-710.
- Hechter, M., and D. Okamoto. 2001. "Political Consequences of Minority Group Formation." *Annual Review of Political Science* 4 (1):189-215.
- Hechter, Michael. 1975. Internal colonialism: the Celtic fringe in British national development, 1536-1966. London: Routledge & Kegan Paul.
 - ——. 1992. "The Dynamics of Secession." Acta Sociologica 35 (4):267-83.
 - ——. 2000. Containing nationalism. Oxford: Oxford University Press.
- Hegre, Håvard, Tanja Ellingsen, Scott Gates, and Nils Petter Gleditsch. 2001. "Toward a Democratic Civil Peace? Democracy, Political Change, and Civil War, 1816-1992." *The American Political Science Review* 95 (1):33-48.
- Horowitz, Donald L. 1981. "Patterns of Ethnic Separatism." *Comparative Studies in Society and History* 23 (2):165-95.
- . 1993. "Democracy in divided societies." *Journal of Democracy* 4 (4):18-38.
- . 2000. *Ethnic groups in conflict*. Berkeley, Calif.: University of California Press.
- Hox, J. J. 2002. *Multilevel analysis techniques and applications*. Mahwah, N.J.: Lawrence Erlbaum Associates.
- Inglehart, Ronald F., and Margaret Woodward. 1967. "Language Conflicts and Political Community " *Comparative Studies in Society and History* 10 (1):27-45.

Ishiyama, John. 2000. "Institutions and ethnopolitical conflict in post-communist politics." *Nationalism and Ethnic Politics* 6 (3):51-67.

- Jenne, E. K. 2004. "A bargaining theory of minority demands: Explaining the dog that did not bite in 1990s Yugoslavia." *International Studies Quarterly* 48:729-54.
- Jenne, E. K., S. M. Saideman, and W. Lowe. 2007. "Separatism as a bargaining posture: The role of leverage in minority radicalization." *Journal of Peace Research* 44 (5):539-58.
- Kaufmann, Eric, and Daniele Conversi. 2007. "Ethnic and Nationalist Mobilisation." In *Ethnic Groups and Politics: Recent Analytical Developments*, ed. J. T. a. A. Guelke. Berlin: VS-Verlag.
- Kearney, Robert N. 1978. "Language and the Rise of Tamil Separatism in Sri Lanka." *Asian* Survey 18 (5):521-34.
- Keating, Michael. 1992. "Regional autonomy in the changing state order: A framework for analysis." *Regional & Federal Studies* 2 (3):45-61.

——. 2001. *Plurinational democracy: stateless nations in a post-sovereignty era*. Oxford: Oxford University Press.

- King, Gary, Sidney Verba, and Robert O. Keohane. 1994. *Designing social inquiry : scientific inference in qualitative research*. Princeton, N.J.: Princeton University Press.
- Kymlicka, Will. 1998. "Is Federalism a Viable Alternative to Secession?" In *Theories of Secession*, ed. P. B. Lehning. London and New York: Routledge.
- Lijphart, A. 1971. "Comparative politics and comparative method." *American Political Science Review* 65 (3):682-&.
- Lijphart, Arend. 1977. *Democracy in plural societies: a comparative exploration*. New Haven: Yale University Press.
- Linz, Juan J. 1990. "The Perils of Presidentialism." *Journal of Democracy* 1:51-69.
 ——. 1994. "Presidential or Parliamental Democracy: Does it Make a Difference?" In *The Failure of presidential democracy*, ed. J. J. Linz and A. Valenzuela. Baltimore: Johns Hopkins University Press.
- Luke, Douglas A. 2004. Multilevel modeling. Thousand Oaks, Calif.: Sage Publications.
- Luke, Douglas A. . 2008. "Multilevel growth curve analysis for quantitative outcomes." In *Handbook of longitudinal research design, measurement, and analysis*, ed. S. Menard. Burlington, MA: Academic Press.
- Lustick, I. S., D. Miodownik, and R. J. Eidelson. 2004. "Secessionism in multicultural states: Does sharing power prevent or encourage it?" *American Political Science Review* 98 (2):209-29.
- Mahoney, James. 2003. "Strategies of Causal Assessment in Comparative Historical Analysis." In *Comparative Historical Analysis in the Social Sciences*, ed. J. Mahoney and D. Rueschemeyer. Cambridge: Cambridge University Press.
- MAR. *Minorities at Risk Project*. Center for International Development and Conflict Management 2008 [cited. Available from <u>http://www.cidcm.umd.edu/mar</u>
- ———. 2009. "Minorities at Risk Dataset.". College Park, MD: Center for International Development and Conflict Management. 2009 [cited January 2009]. Available from <u>http://www.cidcm.umd.edu/mar/</u>.
- Marshall, Monty G. and, and Ted Robert Gurr. 2005. *Peace and conflict 2005 : a global survey of armed conflicts, self-determination movements, and democracy.* College Park, Md.: Center for International Development & Conflict Management, University of Maryland College Park. .
- McAdam, Doug, Sidney G. Tarrow, and Charles Tilly. 2001. *Dynamics of contention*. Cambridge: Cambridge University Press.
- McGarry, John, and Brendan O'Leary. 1994. "The Political Regulation of National and Ethnic Conflict." *Parliam Aff* 47 (1):94-115.

- McGibbon, Rodd. 2004. "Secessionist Challenges in Aceh and Papua:Is Special Autonomy the Solution?" In *Policy Studies*: East West Center Washington.
- McKeown, Timothy J. 1999. "Case Studies and the Statistical Worldview: Review of King, Keohane, and Verba's Designing Social Inquiry: Scientific Inference in Qualitative Research." *International Organization* 53 (1):161-90.
- Melson, Robert, and Howrad Wolpe. 1970. "Modernization and the Politics of Communalism: A Theoretical Perspective "*The American Political Science Review* 64 (4):1112-30.
- Mengisteab, Kidane. 2001. "Ethiopia's Ethnic-Based Federalism: 10 Years after." *African Issues* 29 (1/2):20-5.
- Midtbø, Tor. 2007. *Regresjonsanalyse for samfunnsvitere : med eksempler i SPSS*. Oslo: Universitetsforl.
- Moore, Will H., and Keith Jaggers. 1990. "Deprivation, mobilization and the state: A synthetic model of rebellion." *Journal of Developing Societies* 6 (1):17-36.
- Motyl, Alexander J. 1992. *Thinking theoretically about Soviet nationalities: history and comparison in the study of the USSR*. New York: Columbia University Press.
- Mousseau, Demet Yalcin. 2001. "Democratizing with Ethnic Divisions: A Source of Conflict?" *Journal of Peace Research* 38 (5):547-67.
- Munck, Gerardo L., and Jay Verkuilen. 2002. "Conceptualizing and Measuring Democracy: Evaluating Alternative Indices." *Comparative Political Studies* 35 (1):5-34.
- Nagel, J., and S. Olzak. 1982. "Ethnic Mobilization in New and Old States an Extension of the Competition Model." *Social Problems* 30 (2):127-43.
- Nagel, Joane. 1978. "The Conditions of Ethnic Separatism: The Kurds in Turkey, Iran, and Iraq.". San Francisco, California. : Paper presented at Seventy-Third Annual Meeting of the American Sociological Association.
- Navaratna-Bandara, Abeysinghe M. 1995. *The management of ethnic secessionist conflict : the big neighbour syndrome*. Aldershot: Dartmouth.
- Nevitte, Neil. 1985. "The Religious Factor in Contemporary Nationalist Movements." In *New Nationalisms of the Developed West*, ed. E. A. Tiryakian and R. Rogowski. Boston: Allen & Unwin.
- Orridge, A. W. 1982. "Separatist and Autonomist Nationalisms: The Structure of Regional Loyalties in the Modern State." In *National Separatism*, ed. C. H. Williams. Cardiff: University of Wales Press.
- Pearson, Raymond. 1997. "Separatism: Nationalist theory and historical practice." In *Separatism : Culture counts, resources decide*, ed. B. Bull, T. Andresen and K. Duvold. Fantoft: Chr. Michelsen Institute.
- Pennings, Paul, Hans Keman, and Jan Kleinnijenhuis. 2006. *Doing research in political science*. 2nd ed. London: Sage.
- Pfaffenberger, Bryan. 1981. "The Cultural Dimension of Tamil Separatism in Sri Lanka." *Asian Survey* 21 (11):1145-57.
- Posen, Barry R. 1993. "The security dilemma and ethnic conflict." Survival 35 (1):27 47.
- Premdas, Ralph R. 1990. "Secessionist movements in comparative perspective." In *Secessionist movements in comparative perspective*, ed. R. R. Premdas, A. B. Anderson and S. W. R. d. A. Samarasinghe. London: Pinter.
- Ragin, Charles C. . 2004. "Turning the tables: How case-oriented research challenges variable-oriented research." In *Rethinking social inquiry: diverse tools, shared standards*, ed. H. E. Brady and D. Collier. Lanham, Md.: Rowman & Littlefield.
- Ramesh, Randeep. 2009. Sri Lanka civil war refugees to be housed in 'welfare villages'. Guardian 2009 [cited May 10th 2009]. Available from http://www.guardian.co.uk/world/2009/feb/12/sri-lanka-refugees-welfare-camps.

Raudenbush, Stephen W., and Anthony S. Bryk. 2002. *Hierarchical linear models : applications and data analysis methods*. 2nd ed. Thousand Oaks: Sage Publications.

- Raudenbush, Stephen W., Anthony S. Bryk, and Richard Congdon. 2004. *HLM 6 : hierarchical linear & nonlinear modeling*. Lincolnwood, Ill.: Scientific Software International.
- Reny, Mary-Eve. 2009. "The Political Salience of Language and Religion: Patterns of Ethnic Mobilization Among Uyghurs in Xinjiang and Sikhs in Punjab." *Ethnic and Racial Studies* 32 (3):490-521.

Riker, William H. 1964. Federalism: origin, operation, significance. Boston: Little, Brown.

- Roeder, Philip G. 1991. "Soviet Federalism and Ethnic Mobilization." *World Politics* 43 (2):196-232.
- ———. 2009. "Ethnofederalism and the Mismanagement of Conflicting Nationalisms." Regional & Federal Studies 19 (2):203 - 19.
- Rokkan, Stein, and Derek W. Urwin. 1983. *Economy, territory, identity : politics of West European peripheries*. London: Sage.
- Rothchild, Donald, and Caroline A. Hartzell. 1999. "Security in deeply divided societies: The role of territorial autonomy." *Nationalism and Ethnic Politics* 5 (3):254 71.
- Saideman, S. M., and R. W. Ayres. 2000. "Determining the causes of irredentism: Logit analyses of minorities at risk data from the 1980s and 1990s." *Journal of Politics* 62 (4):1126-44.
- Saideman, S. M., D. J. Lanoue, M. Campenni, and S. Stanton. 2002. "Democratization, political institutions, and ethnic conflict - A pooled time-series analysis, 1985-1998." *Comparative Political Studies* 35 (1):103-29.
- Saideman, Stephen M. 1997. "Explaining the International Relations of Secessionist Conflicts: Vulnerability versus Ethnic Ties." *International Organization* 51 (4):721-53.
 - ——. 1998. "Is Pandora's Box Half-Empty or Half-Full? The Limited Virulence of Secession and the Domestic Sources of Disintegration." In *The International Spread of Ethnic Conflict: Fear, Dissusion, and Escalation*, ed. D. A. Lake and D. Rothchild. Princeton, NJ: Princeton University Press.
- Samarasinghe, S. W. R. de A. 1990. "The dynamics of separatis: the case of Sri Lanka." In *Secessionist movements in a comparative perspective* ed. R. R. Premdas, A. B. Anderson and S. W. R. d. A. Samarasinghe. London: Pinter.
- Scarritt, James R., Susan M. McMillan, and Shaheen Mozaffar. 2001. "The Interaction Between Democracy and Ethnopolitical Protest and Rebellion in Africa." *Comparative Political Studies* 34 (7):800-27.
- Shils, Edward. 1957. "Primordial, Personal, Sacred and Civil Ties: Some Particular Observations on the Relationships of Sociological Research and Theory." *The British Journal of Sociology* 8 (2):130-45.
- Shugart, Matthew Soberg, and John M. Carey. 1992. Presidents and assemblies: constitutional design and electoral dynamics. Cambridge: Cambridge University Press.
- Singer, Judith D., and John B. Willett. 2003. *Applied longitudinal data analysis : modeling change and event occurrence*. Oxford: Oxford University Press.
- Skocpol, Theda. 2003. "Doubly Engaged Social Science: The Promise of Comparative Historical Analysis." In *Comparative Historical Analysis in the Social Sciences*, ed. J. Mahoney and D. Rueschemeyer. Cambridge: Cambridge University Press.
- Slezkine, Yuri. 1994. "The USSR as a Communal Apartment, or How a Socialist State Promoted Ethnic Particularism." *Slavic Review* 53 (2):414-52.

- Smith, Anthony D. 1982. "Nationalism, Ethnic Separatism and the Intelligentsia." In *National Separatism*, ed. C. H. Williams. Cardiff: University of Wales Press.
 - ——. 1992. "Ethnic Identity and Territorial Nationalism in Comparative Perspective." In *Thinking theoretically about Soviet nationalities: history and comparison in the study of the USSR*, ed. A. J. Motyl. New York: Columbia University Press.
- Sorens, J. 2005. "The cross-sectional determinants of secessionism in advanced democracies." *Comparative Political Studies* 38 (3):304-26.
- Steenbergen, M. R., and B. S. Jones. 2002. "Modeling multilevel data structures." *American Journal of Political Science* 46 (1):218-37.
- Stepan, Alfred. 1999. "Federalism and Democracy: Beyond the U.S. Model." *Journal of Democracy* 10 (4):19-34.
- Stepan, Alfred, and Cindy Skach. 1993. "Constitutional Frameworks and Democratic Consolidation: Parliamentarianism versus Presidentialism." World Politics 46 (1):1-22.
- Suberu, Rotimi T. 1993. "The Travails of Federalism in Nigeria." *Journal of Democracy* 4 (4):39-53.
- Tan, Andrew. 2000. "Armed Muslim Separatist Rebellion in Southeast Asia: Persistence, Prospects, and Implications." *Studies in Conflict & Terrorism* 23 (4):267 - 88.
- Teorell, Jan, Sören Holmberg, and Bo Rothstein. 2009. The Quality of Government Dataset, version 15May08. University of Gothenburg: The Quality of Government Institute, 2008 [cited March 2009]. Available from <u>http://www.qog.pol.gu.se</u>.
- Tiryakian, Edward A., and Ronald Rogowski. 1985. New nationalisms of the developed West: toward explanation. Boston: Allen & Unwin.
- Toft, Monica Duffy 2002. "Indivisible territory, geographic concentration, and ethnic war." *Security Studies* 12 (2):82 119.
- Treisman, D. S. 1997. "Russia's "ethnic revival" The separatist activism of regional leaders in a postcommunist order." *World Politics* 49 (2):212-&.
- Walker, Edward E. 1998. "Negotiating Autonomy: Tatarstan, Asymmetrical Federalism, and State Consolidation in Russia." In *Separatism: Democracy and Disintegration*, ed. M. Spencer. Lanham, Md.: Rowman & Littlefield.
- Walter, Barbara F. 2003. "Explaining the Intractability of Territorial Conflict." *International Studies Review* 5 (4):137-53.
 - —. 2006a. "Building reputation: Why governments fight some separatists but not others." *American Journal of Political Science* 50 (2):313-30.
 - ———. 2006b. "Information, uncertainty, and the decision to secede." *International Organization* 60 (1):105-35.
- Western, Bruce. 1998. "Causal Heterogeneity in Comparative Research: A Bayesian Hierarchical Modelling Approach." *American Journal of Political Science* 42 (4):1233-59.
- Wilhelmsen, Julie. 2005. "Between a Rock and a Hard Place: The Islamisation of the Chechen Separatist Movement." *Europe-Asia Studies* 57 (1):35-59.
- Williams, Colin H. 1980. "The Desire of Nations: Québécois Ethnic Separatism in Comparative Perspective." *Cahiers de Géographie du Québéc* 24 (61):47-68.
 ——. 1982. *National separatism.* Cardiff: University of Wales Press.
- Wood, John. 1981. "Secession: A Comparative analytical framework." *Canadian Journal of Political Studies* 14 (1):107-34.
- Yinger, J. Milton. 1985. "Ethnicity." Annual Review of Sociology 11:151-80.
- Zariski, Raphael. 1989. "Ethnic Extremism among Ethnoterritorial Minorities in Western Europe: Dimensions, Causes, and Institutional Responses." *Comparative Politics* 21 (3):253-72.